



performance that fits-

When Performance Counts



Available at these Hind Dealers:

East Bay Running Store 124 Washington Street Wausau, WI 54401 (715) 845-5538

Dekan Athletic 26 W. 321 St. Charles Road Carol Stream, IL 60188 (312) 665-3316

Big Bend Track & Field Supply1528 E. Bethany Home Road Phoenix, AZ 85014
(602) 277-2363

Apple Sports
7910 Ivanhoe Avenue #129
La Jolla, CA 92037
(800) 654-0838 (USA)
(800) 654-1176 (CA)

Athletica 6 Forbes Road New Market, NH 03857 (603) 659-2211 (NH) (800) 447-2378 (USA)

Call for our new Fall 1987-88 Track and Cross Country Apparel Catalog.

USA (800) 235-4150 CA (805) 544-8555 CA (800) 345-8790

performance

P.O. Box 12609 • San Luis Obispo, CA 93406

THE CALIFORNIA INTERSCHOLASTIC FEDERATION **WELCOMES YOU**



VANCE NELSON CIF President

"Activities, and specifically athletics, has played an important role in the American high school over the years. It provides our students with many learning opportunities not easily taught in our academic program. It provides an incentive for some students to put greater effort into their academic program. It provides an avenue for the expression of spirit and pride and draws a student body and a community together in a common bond. The California Interscholastic Federation (CIF) has functioned as the governing body of high school athletics in California since 1914. I am truly proud to be elected to serve as President of this organization. The ladies and gentlemen who serve on the CIF Federated Council, along with the state and section employees, have one common goal — to provide the best athletic experience possible for all of our students within the academic program. Scholarship must continue to be our primary objective and concern, but scholarship and athletics can and must work hand in hand to help our students seek their greatest potential. This is our primary task, and we will continue to do all we can to achieve this goal."

Dr. Vance C. R. Nelson, Principal

CIF FEDERATED COUNCIL

EXECUTIVE COMMITTEE

GEORGE BERGNA

Principal, Valley H.S.

RENE TOWNSEND

Assistant Superintendent, Vista U.S.D. TONY BALSAMO, Past President

Principal, Apple Valley H.S.

JACK HAYES

Principal, Piner

BRUCE KEUNING

Rep., CA Assn. of Private Schools

Supt., Bellflower Christian Schools

JOAN KING

Principal, Dublin

PHILIP LUM

Principal, Abraham Lincoln

GALE MARTELLA

Rep. Cal Coaches' Assn.

Sacramento

PAT MAUCH

Principal, Los Altos

CHARLES NELSON

Principal, Greenville

RICHARD NELSON

Principal, Rio Linda

ROBERT PACKER

Supt., Duarte U.S.D.

BOB PAISOLA

Principal, Lompoc

LEW PEBBLES

Rep. State Dept. of Education

Sacramento

VINCENTINE CONTRERO Vice Principal, Mission H.S.

ELEANOR BROWN

Director 7-12 Schools, San Juan U.S.D.

MARY REED

Physical Education Consultant

Oakland U.S.D.

LYNDA RITCHIE

Rep. CA State Athletic Directors'

Association, Bella Vista

MELINDA SELF

Athletic Director, Live Oak

JANINE STARK

Principal, Monta Vista

ROBERT THOMAS

Superintendent, Fallbrook U.H.S.D.

RON WALTERS

Assistant Principal, Soquel

GLORIA WEBSTER

Principal, Eagle Rock

FLOYD "DUTCH" WILLIAMS

Principal, Tokay

DR. ROBERT LOVELAND

Medical Consultant

JON MAYHEW

Legislative Advocate

ROBERT NOEL

Insurance Consultant

ANDREW PATTERSON

General Counsel

Principal, Irvington H.S.

NEAL OLSEN, President-Elect Assistant Superintendent, Kern U.S.D.

VANCE NELSON, President

JACOB ARCANIN

Asst. Supt., CA School for Deaf RAY BELL

Rep. Assn. of CA School Administrators, Pierce Jt. U.S.D.

JOAN BROWNSTEIN

Rep. CA School Boards Assn.

DENNIS CHACONAS

Principal, Oakland Technical

JENNIFER EARLE

Assistant Principal, Selma

DAN FUKUSHIMA

Rep. Cal Coaches' Assn.

RUDY GATTI

Rep. Superintendents' Liaison Committee, Santa Clara U.S.D.

DON GRADY

Principal, Redwood

CYNTHIA GRENNAN

Superintendent, Anaheim U.H.S.D.

DON HAHN

Principal, Marshall

WARREN HAYASHI

Rep. CA State Athletic Directors' Association, Santa Clara

CIF SECTION COMMISSIONERS -

MERRITT GILBERT Central Section

LARRY RICE Central Coast Section

HAL HARKNESS Los Angeles City Section

PAUL GADDINI North Coast Section

DAROLD ADAMSON

Northern Section

LOUIS JONES CLARKE COOVER Sac-Joaquin Section

Oakland City Section

KENDALL WEBB San Diego Section ANNE HEINLINE San Francisco Section STAN THOMAS Southern Section



THOMAS E. BYRNES State CIF Commissioner

FROM THE STATE CIF OFFICE

Welcome to all participants and spectators to this State CIF Championship event.

The caliber of interscholastic competition in California is second to none in the United States, and this outstanding activity should set new standards of excellence in the field of high-school athletics.



MARGARET R. DAVIS
Associate Commissioner

THE CIF: Doing the Job for Prep Sports Since 1914

In 1914, as high school athletic teams began crossing district lines to compete with neighboring schools, the CIF was established to provide consistency in sports rules and a safe, rewarding environment for young California athletes. Since that beginning, with fewer than 20,000 athletes, the organization has grown to become the largest youth agency in the state, serving over 500,000 young studentathletes each year.

During dynamic growth years, the CIF saw participation in high school sports double (for both boys and girls) between 1965-1975, and, although since 1978 some leveling-off has occurred in numbers of students participating, indications are that such a trend is due more to a lack of available school programs rather than to a lack of interest or desire on the students' part.

Few Californians realize that the CIF, the sole administrative body of interscholastic athletics, is an independent organization that has been carefully structured to provide needed services to the youth of the state without placing unfair burdens on the public education system. Athletic programs conducted in all 1200 secondary-schools in the state do not exist simply because students desire to participate in sports. The CIF utilizes the volunteer services of over 10,000 persons who are charged with the task of ensuring effective athletic programs for all of the public, private, and parochial high schools of the state.

As a result of effective planning, sound program administration, and a determination to support the philosophy that all student-athletes in our state should be provided with equal participation opportunities, the CIF has propelled California into uncontested leadership in the nurturing of outstanding athletes. Former and current California high school athletes hold more national records than do students from any other state — and our youngsters continue to be highly recruited by top-notch universities across the country. Many of the names are legend — Amy Alcott, Rick Monday, Bill Walton, Pat Haden, John McKay, Scott McGregor, Ron Cuccia, Jill Sterkel, Sherri Howard; all former CIF athletes, all outstanding men and women of whom Californians can be proud.

Although the CIF has been serving California youth for nearly 70 years and can boast of having over four million "alumni," many are unaware of the diversity of CIF administrative responsibility. Day-to-day activities of the CIF state office in Fullerton include enforcing regulations, establishing state calendars' of events, arranging and supervising state championships in four sports, maintaining individual and team sports records, providing publicity to the media, publishing the *State News*, and maintaining legal and insurance services which ensure the very existence of prep sports. In addition, 10 section commissioners throughout the state maintain full-time schedules to ensure that prep athletic events in their areas are operated effectively, safely, and consistently.

The support of the California public has been responsible for the success and expansion of California athletic programs for 72 years. With the continued cooperation and dedication of school superintendents, principals, and athletic directors, as well as the keen interest of over one-half million students and their families each year, the future of prep sports would appear to be bright and healthy. The CIF urges you to lend your suppport to our young student-athletes by attending high school sporting events in your community on a regular basis. The CIF welcomes you to this championship event; a showcase of some of our finest young California athletes — our nation's future leaders.





State of California GOVERNOR'S OFFICE SACRAMENTO 95814

May 7, 1987

On behalf of the State of California, I am pleased to extend my warm regards to all attending the California Interscholastic Federation State Track and Field Championships.

This exciting event, now in its 69th year, promises to once again surpass all expectations of success by offering an opportunity to view some thrilling athletic competition.

I am pleased to commend each of the talented athletes participating in this event. Your accomplishments inspire all Californians to strive for excellence in athletics as well as the many other aspects of our lives.

Please accept my best wishes for an enjoyable competition.

Most cordially,

George Denkungian

George Deukmejian

1987 OFFICIALS

Meet Management

| Meet Directors Larry Berryhill; |
|--|
| Larry Fletcher (Bella Vista High) |
| Assistant Director Joe Bonnano (Bella Vista High) |
| Subdirectors Dan Greenwald, Rita Fagundes |
| (Bella Vista High) |
| Meet Referee John Gillie (Vacaville High) |
| Media and Program Coordinator Randy Sturgeon |
| Program Design and Production Suzanne Miller |
| Typography Western Type & Telecommunications |
| Editorial Contributors Doug Speck, Mike Kennedy, |
| Cal Track and Running News |
| Cover photo by State Meet photographer Burt Davis |
| Admissions Denice Baker (Bella Vista High) |
| Awards Reebok |
| Financial Secretary Fay Fitzgerald (Sac-Joaquin Section) |
| Athletes' Packets Lynda Ritchie (Bella Vista High) |
| Parking Charlie Lee, Frank Berry (Bella Vista High) |
| |

Meet Officials

| Starters Tom Moore, John Barris |
|---|
| ACCU Track Ed Hicks |
| Head Inspector Herb Rodebaugh |
| Head Field Judge Al Hooker (Mira Loma High) |
| Running ClerksBill Tudsbury, Glenn Poole, |
| Harry Ward (Oakmont High) |

| Field Clerk | Rick DiRegolo (Bella Vista High) |
|-------------------|---------------------------------------|
| Head Timer | Leo Allison (Oakmont High) |
| | Bob Jarvis |
| Hurdle Crew | Bob King (Del Campo High) |
| | Ernie Gomes (Casa Roble High) |
| Sweat Crew | Ann Simpson (Oakmont High) |
| | The Athletic Congress Officials |
| | Don Hicks (Roseville High) |
| | Dan Davidson (Foothill High) |
| | George Brown (TAC) |
| | Bob Laxson (Woodland High) |
| Men's Triple Jump | Jim Frost (Lincoln High) |
| | Fred Gibson (El Camino High) |
| | Jug Giovich (Placer High) |
| Women's Discus | Dick Seward (Rio Linda) |
| Men's Discus | Honk Williams (Vacaville High) |
| Women's High Jump | . Sig Ostrom (Nevada Union High) |
| Men's High Jump | Glen Winters (Elk Grove) |
| Wind Gauge D | r. Leon Glover; Dr. Leon Glover, Jr. |
| | Tom Crocker & Leslie Davis; |
| | nter; Jess DeMarco; Jerry Williams; |
| | ebhardt; Merrill Silver; Ernie Kenny; |
| | d, Gordon Pistochini; Don Driscoll; |
| | artin; Clyde Carpino; Kevin French; |
| | |

Lou Enalada; Rick Davis; and Chuck Burden

CIF/REEBOK SCHOLAR-ATHLETES OF THE YEAR



Ms. Katie Cook Del Mar High School San Jose

It is with great pride that the State CIF and Reebok salute Ms. Katie Cook and Mr. Paul Chan, the 1986-1987 Scholar-Atheletes Of The Year. When the CIF and Reebok established the award, it was agreed that the one young woman and one young man selected would be those two who had best attained their full potential as both student and athlete, and whose high school scholastic and athletic records indicated a bright, productive future.

The young woman selected as the female Scholar-Athlete Of The Year is Ms. Mary Katherine "Katie" Cook from Del Mar High in San Jose, California.

Ms. Cook is a four-year letter winner in softball and a two-year varsity letter winner in volleyball. She has been volleyball team captain for four consecutive years and an all-league player for the last two.

Under Ms. Cook's leadership, Del Mar High has been West Valley Athletic League Volleyball Champs in 1985 and 1986 and semi-finalist in the Central Coast Section CIF Championships.

Ms. Cook's skills in softball led her to be named to the all-league team for the past three years.

Katie intends to major in math and education and is interested in a career in teaching.

She has been ASB vice-president, Key Club member, and international club member as well as a



Mr. Paul Chan San Dieguito High School Encinitas

tutor in Math, English and Spanish.

Katie will graduate first in her class of 331 with a grade point average of 4.15.

Congratulations to Katie Cook — CIF/Reebok Scholar-Athlete Of The Year!

The young man selected as the male Scholar-Athlete Of The Year is Mr. Paul S. Chan from San Dieguito High in Encinitas, California.

Mr. Chan is a two-year varsity letter winner in the sport of basketball.

Paul was named most valuable player during his junior year on the varsity squad and has been the cocaptain of the team the past two years. He has been an all-league player and was named this year to the *San Diego Tribune's* Scholar/Athlete Basketball first team.

Chan is ranked second on the San Diego CIF's All-Time Free Throw Percentage Chart with an average of $88\,\%$.

Paul plans to attend Harvard, majoring in engineering and communications and would like to become a research professor.

Chan is the senior class valedictorian and a National Merit Scholar. He will graduate first in his class of 551 with a grade point average of 4.21.

Congratulations to Paul Chan, the CIF/Reebok Scholar-Athlete Of The Year!







TRIALS/FRIDAY

FINALS/SATURDAY

| FIELD STA EVENTS | RTING TIME | RUNNING S EVENTS | STARTING TIME | FIELD EVENTS | STARTING TIME |
|---|------------------------------|---|----------------------|---|------------------------------|
| Girls' Discus Boys' Pole Vault Boys' Discus | 12:00 12:00 2:00 | Boys' 400 Meters (Heat #1) Boys' 400 Meters (Heat #2) Boys' 400 Meters (Heat #3) | 5:17 5:22 5:27 | Boys' Pole Vault Girls' Discus Girls' High Jump | 2:30 4:00 5:00 |
| Girls' Shot Put Girls' High Jump Girls' Triple Jump Boys' Long Jump | 3:00 3:00 3:30 3:30 | Girls' 100 Meters (Heat #1) Girls' 100 Meters (Heat #2) Girls' 100 Meters (Heat #3) | 5:32 5:37 5:42 | Boys' Discus Girls' Shot Put Girls' Triple Jump | 5:00 5:30 5:30 |
| Boys' Shot Put Boys' High Jump Girls' Long Jump | 6:00 6:00 6:30 | Boys' 100 Meters (Heat #1) Boys' 100 Meters (Heat #2) Boys' 100 Meters (Heat #3) | 5:47 5:52 5:57 | Boys' Long Jump Boys' High Jump Girls' Long Jump Boys' Shot Put | 5:30 7:00 7:30 7:30 |
| Boys' Triple Jump | 6:30 | Girls' 800 Meters (Heat #1) Girls' 800 Meters (Heat #2) Girls' 800 Meters (Heat #3) | 6:02 6:09 6:16 | Boys' Triple Jump | 7:30 |
| RUNNING EVENTS Girls' 400 Meter Relay (Heat #1) | 3:00 | Boys' 800 Meters (Heat #1) Boys' 800 Meters (Heat #2) Boys' 800 Meters (Heat #3) | 6:23 6:30 6:37 | RUNNING EVENTS | |
| Girls' 400 Meter Relay (Heat #2) Girls' 400 Meter Relay (Heat #3) Boys' 400 Meter Relay (Heat #1) | 3:07 3:17 3:21 | Girls' 300 Meter LH (Heat #1) Girls' 300 Meter LH (Heat #2) Girls' 300 Meter LH (Heat #3) | 6:55 | Girls' 400 Meter Relay Boys' 400 Meter Relay Girls' 1600 Meters | 6:00 6:08 |
| Boys' 400 Meter Relay (Heat #2) Boys' 400 Meter Relay (Heat #3) | 3:28 3:35 | Boys' 300 Meter IH (Heat #1) Boys' 300 Meter IH (Heat #2) | 7:02 7:10 7:18 | Boys' 1600 Meters Girls' 100 Meters LH | 6:15 6:25 6:35 |
| Girls' 1600 Meter Run (Heat #1) Girls' 1600 Meter Run (Heat #2) | 3:42 3:51 | Boys' 300 Meter IH (Heat #3) Girls' 200 Meters (Heat #1) | 7:26 7:34 | Boys' 110 Meters HH Girls' 400 Meters Boys' 400 Meters | 6:45 6:50 6:55 |
| Boys' 1600 Meter Run (Heat #1) Boys' 1600 Meter Run (Heat #2) | 4:08 4:17 | Girls' 200 Meters (Heat #2) Girls' 200 Meters (Heat #3) | 7:40 7:46 | Girls' 100 Meters Boys' 100 Meters Girls' 800 Meters | 7:00 7:05 7:10 |
| Girls' 100 Meter LH (Heat #1) Girls' 100 Meter LH (Heat #2) Girls' 100 Meter LH (Heat #3) | 4:26 4:32 4:38 | Boys' 200 Meters (Heat #1) Boys' 200 Meters (Heat #2) Boys' 200 Meters (Heat #3) | 7:52 7:58 8:04 | Boys' 800 Meters Girls' 300 Meter LH | 7:20 7:30 |
| Boys' 110 Meter HH (Heat #1) Boys' 110 Meter HH (Heat #2) Boys' 110 Meter HH (Heat #3) | 4:44 4:50 4:56 | Girls' 1600 Relay (Heat #1) Girls' 1600 Relay (Heat #2) Girls' 1600 Relay (Heat #3) | 8:10 8:19 8:28 | Boys' 300 Meter IH Girls' 200 Meters Boys' 200 Meters Girls' 3200 Meters | 7:40 7:47 7:53 8:00 |
| Girls' 400 Meters (Heat #1) Girls' 400 Meters (Heat #2) Girls' 400 Meters (Heat #3) | 5:02 5:07 5:12 | Boys' 1600 Relay (Heat #1) Boys' 1600 Relay (Heat #2) Boys' 1600 Relay (Heat #3) | 8:37 8:46 8:55 | Boys' 3200 Meters Girls' 1600 Meter Relay Boys' 1600 Meter Relay | 8:18 8:35 8:43 |



10% OFF THE PURCHASE OF ANY REEBOK SHOES

AT THE FOLLOWING REEBOK DEALERS:

| AUBURN |
|--------------|
| Dave's Shoes |
| 352 Flm Ave |

CITRUS HEIGHTSSporting Feet
Birdcage Walk Center

DAVIS Fleet Feet 517 Second St.

FAIR OAKS Fleet Feet 8128 Madison Ave. GRASS VALLEY Dave's Shoes 11534 Sutton Way

OROVILLE Dave's Shoes 1124 Orodam Blvd.

PARADISE Dave's Shoes 6626 Clark Road

PLACERVILLE Dave's Shoes 6626 Clark Road SACRAMENTO Fleet Feet 2408 J Street

Sporting Feet Downtown Plaza

Sporting Feet Arden Fair Mall

YUBA CITY Dave's Shoes 635 Plumas St.



California Track & Running News

California's ONLY Statewide Track & Running Publication

@1983 . HPARSONS

Now in its thirteenth year, California Track & Running News is devoted exclusively to California long distance running and track & field coverage. California Track & Running News is a vital and important source of information—high school, college, open, masters, cross country and road racing.

★ RESULTS ★ SCHEDULES ★ PHOTOS ★
★ RANKINGS ★ PROFILES ★ SPECIAL ARTICLES ★

SUBSCRIBE TODAY!

Yes, I'd like to subscribe. Please start sending **California Track & Running News** to me at the address indicated below. My check is enclosed.

Address ______

City/State/Zip _____

- ☐ \$15 for one year (11 issues)
- ☐ \$28 for two years (22 issues)
- ☐ \$39 for three years (33 issues)

SEND TO: California Track & Running News 4957 E. Heaton Fresno, CA 93727



JANEENE VICKERS/Pomona

By Randell Sturgeon

When this 5'7", 136 pound senior, speeds down to her last state meet tape, you will be witnessing a bit of history. The moment she hits the tape she may very well be acclaimed as the finest, all-around sprinter/hurdler in California history. This weekend she'll be pursuing the accomplishments of Leslie Maxie Mills (Millbrae).

The common element between these ladies? They have won state titles or been nationally ranked in the 200, 400, 100 hurdles and 300 hurdles. In her prep career Maxie ran 23.44, 53:07, 13:74, and a national record 40.18. In her junior year she ran the 400 hurdles in another national prep record of 55.20. In that race she just missed making the U.S. Olympic team finishing fifth at the trails.

How does Vickers compare? 24.02, 52.25, 13.47 and 41.32. Janeene also has a national championship to her credit. This past March she captured the 400 at the Pathmark meet in New Haven Connecticut. Her time of 54.85 led the nation and is the 8th best mark in prep history.


Making all-time lists is something that both Vickers and Leslie do very well. Maxies rankings in national and state history are 200 (13th and 6th), 400 (21st and 7th), 100 hurdles (31st and 9th), 300 hurdles (1st and 1st). Vickers by comparison comes in at 200 (3rd nationally in '87), 400 (12th and 6th), 100 hurdles (6th and 2nd) and in the 300 hurdles (3rd ad 3rd).

This season Vickers has added another facet to her repertoire. The 100 meter dash. Vickers is among the state leaders in the short dash having won the event at Mt. SAC in a time of 11.89w. She also won both hurdles at that meet with times of 13.7h and 42.54. The latter leads the state.

What will she run at state? Obviously she would be the favorite in just about anything she chooses. She will forego the 400 meter dash due to its proximity to the 100 meter hurdles. However she will be the force to be be reckoned with in the 100 as well as the 100 and 300 low hurdles.

She will also see relay duty, anchoring Pomona's 1600 meter

Continued on page 10



PAUL THOMAS/Jesuit H.S.

By Bob Burns Bee Staff Writer

Paul Thomas often examines the bulletin board in the coaches' office at Jesuit High School. The tiny numbers typed on one particular sheet of yellow paper provide encouragement and impetus to one of the nation's leading prep distance runners before he embarks on his daily chores.

"Not many schools can put their board up against ours," Thomas says.

Thomas is referring to the list of all-time Jesuit performers in the three longest track events — 800, 1,600 and 3,200 meters. And he's right. Few schools in the country can match the fast times at Jesuit High.

For proof, consider only that Thomas, a senior who competed int he shadows of Eric and Mark Mastalir the last three years, led the nation at 3,200 meters for most of this spring with a clocking of 8 minutes, 53.92 seconds. Yet his time places him no better than third on Jesuit's all-time list.

Or that in March he ran an indoor mile in 4:12.24, also fastest in the nation for 1987. Again, good for third behind the Mastalirs.

Climbing that list can be an exhausting proposition, even for a runner as talented and dedicated as Thomas. The school records at 800 (1:50.70, Pat McCrystle, 1980), 1,600 (4:05.58, Mark Mastalir, 1986) and 3,200 (8:44.95) are all Sac-Joaquin Section marks besides. But Thomas is making progress, and the heart of the season, including the California Interscholastic Federation state meet at hughes Stadium, awaits.

Thomas is fulfilling the promise he first showed as a 114-pound freshman in the fall of 1983. Paul's older brother, Jim, previously alerted Jesuit coach Walt Lange about his precocious younger brother, who ran a 4:58 mile at the age of 11.

"Jim told us his brother was a much better runner than he was," Lange says. "I didn't pay too much attention to it at the time."

Lange, who since 1971 has coached 17 Jesuit runners under the 9:30 mark in the two-mile run, pays attention to results.

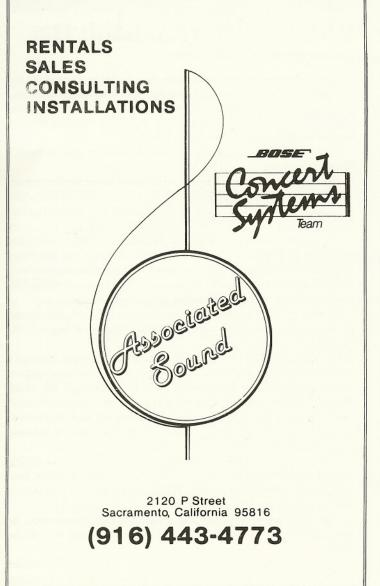
Continued on page 10

relay team. She is an excellent relay runner having anchored the United States junior team to the world title last summer. Can Vickers bring Pomona a state title? A possibility now that Hawthorne is out of the 400 relay and their sprinters are nursing some injuries. Most of all she hopes to duplicate her double of 86, where she won both hurdles in 13.74 and 41.32.

Who will give her competition? Most likely a set of Arcadia Invitational champions. In the 100h Vickers will be pushed by junior La Shawn Simmons of El Monte. Simmons captured the short hurdles at Arcadia in a then national ad state leading 13.78. In the longer race Effie Daetz of Leigh (San Jose) who is third in the nation and second in the state with a 42.72. In the 100 she will face the defending state champion, Angela Burnham (Rio Mesa, Oxnard).

Besides repeating state championships Vickers hopes to repeat some other honors as well. Last year she was an all-American in the 400 and 300 hurdles and was the Gatorade Athlete of the Year in the western region. Her honors aren't confined to just the track as she is a 3.49 student and member of California Scholarship Federation.

Next year she will help the rich get richer. Next fall she will enter UCLA on a track scholarship. There she hopes to go on to national titles and Olympic glory. Just one problem coach. What event?



Thomas produced immediately. He finished second in the varsity race at the prestigious Clovis Invitational cross-country meet, less than a month into his freshman year.

"It was obvious from the beginning he had tremendous talent," Lange says. "Paul has a beautiful stride. I call him the greyhound. It's so smooth."

Nagging injuries and illnesses hindered Thomas the next two years, although he managed to run 9:20.6 for 3,200 meters as a sophomore, just missing a state-meet berth.

He emerged as a national-class runner his junior year, improving to 9:05.27 in the Sac-Joaquin Section championship meet, completing a 1-2-3 Jesuit sweep of the event. But one week later, at the state meet in Norwalk, he finished a disappointing half-lap behind Eric Mastalir in 9:25.

"I'd hate for that to happen this year," Thomas says. "I thought there was a lot of pressure on me, but there really wasn't."

Lange says, "The record shows he's a lot more consistent. He hasn't had a blow-up this year."

Eric Mastalir, currently redshirting his freshman track season at Stanford, says he's not surprised to see his former teammate taking off where he and his brother left off.

"He's definitely as good as either one of us were," Mastalir

Thomas will attend the University of Arkansas in the fall on a track scholarship. The Rancho Cordova resident doesn't run away from competition, choosing Jesuit for his high school, Arkansas for his college.

"I didn't think he'd be interested in coming to the Midwest," says Arkansas coach John McDonnell. "When he got here, he realized it's a prettier place than he thought."

Fayetteville is pretty. But starter, please fire the recall gun. The Midwest?

"We're almost in Kansas," McDonnell asserts.

Such geographical liberties don't sway Thomas, who simply wants to be all that he can be as a runner. McDonnell's track record with distance runners is exemplary. Arkansas won the 1986 NCAA cross country championship and has replaced Oregon as the nation's most fertile spawning ground for distance runners.

"I'm not a big-city kid," Thomas says. "I think it'll be neat, leaving California, going away to school."

His roommate at Arkansas will be Eric Henry, whose recent 8:52.2 clocking for 3,200 eclipsed Thomas' time as the national leader. Henry also anchored McCullough High (The Woodlands, Texas) to a national record in the distance medley relay. McCullough's 9:53.31 beat Jesuit's year-old mark of 9:56.3, to which Thomas contributed an 800-meter leg.

"We only had it one year," Thomas says. "I'm trying to decide whether it's better that a friend helped break it. I guess it is."

Thomas will attempt a 1,600-3,200 double at the state meet, encouraged by the favorable time schedule that allows runners a break of nearly two hours between races. The once-frail freshman now carries 157 sturdy pounds on a 6-foot frame and has displayed an ability to run two fast races in a single day.

Thomas prefers the mile, saying, "It's the glamour event around the world. I haven't heard too many people say, 'Hey, let's go to a track meet and watch the two-mile.'

Following the state finals, Thomas will have the opportunity to chase fast times at the Golden West Invitational in Sacramento and the Keebler Invitational in Chicago.

Thomas believes he can bring his mile time down to 4:04 or 4:05, which would give future Marauders something to contemplate as they head off toward the American River on a quiet run.



These coaches have been selected for their coaching excellence and contributions to the sport of track and field.

WILLIE HARMATZ — CENTRAL COAST SECTION/Head track and field coach, Los Gatos High School

BILL DASKAROLIS — CENTAL COAST SECTION/Head track and field coach, Aragon High School, San Mateo

JESSE LEWIS DAVIS JR. — SOUTHERN SECTION/Head track and field coach, Cabrillo High School, Lompoc

ART GREEN — CENTRAL SECTI-ON/Head track and field coach, Thousand Oaks

JIM FLETCHER — CENTRAL SECTION/Head track and field coack, Roosevelt High School, Fresno

WIL BOOTH — CENTRAL SECTI-ON/Head boys track and field coach, Lemoore High School

PAUL BREWER — NORTH SECTION/Head track and field coach, Burney High School

HOOT MOORE — NORTH SECTI-ON/Head track and field coach, Nova High, Redding

DICK ASHLEY — LOS ANGELES CITY SECTION/Head track and field coach, South Gate High School

PAUL KNOX — LOS ANGELES CITY SECTION/Assistant Girls track and field coach, Dorsey High School, Los Angeles

MARK CHRISTENSEN — SAN FRANCISCO SECTION/Head track and field coach, Lowell High School, San Francisco

JERRY COLEMAN — OAKLAND SECTION/Head track and field coach, Skyline High School, Oakland

MARVA NIELSON — OAKLAND SECTION/Head girls track and field coach, Oakland High School, Oakland

MIKE LARSEN — SAC-JOAQUIN SECTION/Head track and field coach, Vacaville High School

DAN DAVIDSON — SAC-JOAQUIN SECTION/Head track and field coach, Foothill High School, Sacramento

KEN GOETZEL — NORTH COAST SECTION/Head track and field coach, Santa Rosa High School

STAN AGUSTINE — NORTH COAST SECTION/Head track and field coach, Sonoma High School

GARY MACDONALD — SAN DIEGO SECTION/Girls track coach, Morse H.S., President San Diego Track Coaches Assoc., San Diego

TIM ODER — SAN DIEGO SECTI-ON/Head boys coach, Fallbrook H.S., San Diego

NATIONAL RECORDS

GIRLS:

100 Meter — **11.13** Chandra Cheeseborough, Ribault, Jacksonville, Fl., 76

200 Meter — **22.77** Chandra Cheeseborough, Ribault, Jacksonville, Fl., 75

400 Meter — 50.87 Denean Howard, Kennedy, Granada Hills, Ca., 82

800 Meter — 2:00.07 Kim Gallagher, Upper Dublin, Ft. Washington, Pa., 82

1600 Meter — 4:34.04c Polly Plummer, University, Irvine, Ca.,

3200 Meters — **10:01.1c** Mary Shea, Cordinal Gibbons, Raleigh, N.C., 79

100 Meter — Low Hurdles 13.06 Yolanda Johnson, Washington, Denver, Co., 86

300 Meter — Low Hurdles 40.18 Leslie Maxie, Mills, Millbrae, Ca., 84

400 Meter Relay — 45.11 Hawthorne, Ca., 85 1600 Meter Relay — 3:37.69 Muir, Pasadena, Ca., 85 High Jump — 6'23/4" Lisa Bernhagen, Wood River, Hailey, Id.,

High Jump — **6'2**¾" Latrese Johnson, Clovis, Ca., 85 **Long Jump** — **22'3**" Kathy McMillan, Hoke County, Raeford, N.C., 76

Triple Jump — 42'101/2" Wendy Brown, Woodside, Ca.,

Shot Put — 53'7¾" Natalie Kaaiawahia, Fullerton, Ca., 83 Discus — 183'11" Leslie Deniz, Gridley, Ca., 80

BOYS:

100 Meter — 10.13 Derrick Florence, Ball, Galveston, Tx., 86 200 Meter — 20.13 Roy Martin, Roosevelt, Dallas, Tx., 86 400 Meter — 44.69 Darrell Robinson, Wilson, Tacoma, Wa., 82

800 Meter — 1:47.31 Pete Richardson, Berkeley, CA., 81 1600 Meter — 3:54.1 Jim Ryun, East, Witchita, Kan., 65 3200 Meters — 8:33.9 Jeff Nelson, Burbank, Ca., 79 1600 Meter — 3:07.40 Hawthorne, Ca., 85 400 Meter Relay — 40.31 Roosevelt, Dallas, Tx., 85 High Jump — 7'6" Dothel Edwards, Cedar Shoals, Athens, Ga., 83

Pole Vault — 18'2" Brandon Richards, San Marcos, Santa Barbara, Ca., 85

Long Jump — 26'8¼" Carl Lewis, Willingboro, N.J., 79 Triple Jump — 53'6½" Joe Richardson, Pasadena, Ca., 84 Shot Put — 81'3½" Michael Carter, Jefferson, Dallas, Tx., 79 Discus — 224'3" Kamy Keshmiri, Reno, Nv., 87

SPERFORM SELECTION OF THE PROPERTY OF THE PROP

The DL Series. Introducing a cradle that won't rock.

Baby your feet in our DL Series running shoes with the new Dynamic Cradle™

It doesn't rock, but it sure feels good. And, it gives you the stability and motion control you need without taking away



from the way your shoes perform.

Our cradle is a system of innovative features. First, there's a sturdy, molded PVC heel counter surrounded at the base by two "walls" of compression-molded EVA. Horseshoe-shaped, one wall wraps the rearfoot, the other extends to the forefoot. Filling the center of this shape is a softer, more compressive EVA. When you land, this system forms a cradle beneath your foot. This unique tri-density midsole provides the proper stability, support and cushioning needed for high mileage running without rocking.

You'll find Reebok's Dynamic Cradle™ in both the DL 6000 and DL 5000. To give the DL 6000 maximum cushioning, better energy-return and longer wear, we developed an exclusive Goodyear Ree-action® outsole. A removable Shock Pad™ sockliner cushions your foot from heel to toe. And, the DL 6000's polypag nylon, Napa pigskin upper with polymesh toe box and tongue offers improved breathability, support and comfort.

Our DL 5000 provides unsurpassed durability and motion control. Its lightweight Indy 500 outsole by Goodyear offers excellent traction and durability. The VISA mesh nylon and pigskin upper of the DL 5000 maximizes support, comfort and breathability.

Try our DL Series with the new Dynamic Cradle. It will rock the running world, but it won't rock you at all.

Raabok
Because life is not a spectator sport.


खिलाना

The innovative Goodyear Ree-action® outsole on our DL 6000 is made of two compounds for improved cushioning and durability.

DL 5000

DL 6000


SCHEDULE OF EVENTS



CIF/REEBOK STATE MEET '87

(The event summaries included with the list of entries for this year's State Meet are provided as a general guide for spectator viewing. Due to printing deadlines they are a summary of the Spring Track and Field season up through early May, with time limitations making their value as accurate, last minute, predictions obviously not valid.) — Doug Speck/California Track and Running News, and Mike Kennedy/Track and Field News.

POLE VAULT/BOYS 2:30 PM



Pat Alduenda, Ramona H.S.

Brent Burns (Acalanes, Lafayette), the U.S. efeventh grade record holder last year off his 17-6 best was the winner at Arcadia at 17-3 and Jenner at 17-41/2. He won at Mt. SAC over Tom Parker (Notre Dame, Sherman Oaks) on a jumpoff at 16-6 after both had cleared 16-0. Burns has special interest in reclaiming the State title he won two years ago here as a sophomore. Last year he was upset for the title in one of the few defeats he has suffered as a High Schooler. Others over 16-0 through early May were Matt Warwick (Hesperia), Pat Alduenda (Ramona, San Diego Section), Rett Summerville (San Ramon, Danville), and Steve Slocum (Foothill, Santa Ana). This could be the deepest Vault competition in State Meet history.

State Meet Record: 17-0½ Anthony Curran (Crespi/Encino) at Bakersfield 1978. Frosh: 14-8¼ Anthony Curran (Crespi/Encino) 1975. Soph: 16-2 Brent Burns (Acalanes/Lafayette) 1985. Junio: 17-0 Mike Kibort, Saratoga 1982. Senior: 18-2 Brandon Richards (San Marcos/Santa Barbara) 1985.

| 18-2 | Brandon Richards (San Marcos/S. Barb.) | 1985 |
|---------|--|------|
| 17-41/4 | Anthony Curran (Crespi/Encino)-2 | 1978 |
| 17-01/2 | Doug Fraley (West/Clovis) | 1983 |
| 17-0 | Mike Kibort (Saratoga)-1 | 1982 |
| 16-834 | Steve Smith (South/Torrance)-2 | 1969 |
| 16-834 | Mike Tully (Millikan/Long Beach) | 1974 |
| 16-71/4 | Brent Burns (Acalanes, Lafavette)-1 | 1986 |
| 16-7 | Robert Pullard (Los Angeles) | 1969 |
| 16-63/4 | Paul Wilson (Warren/Downey)-2 | 1965 |
| 16-6 | Brian Worden (Norte Dame/Sherman O) | 1975 |
| 16-6 | Greg Ernst (El Dorado/Placentia) | 1978 |

| # | NAME | GR | AFFILIATION | MARK | POS | PLACE | MARK |
|------------|------------------|----|-----------------|----------|-----|-------|------|
| 419 | Brent Burns | 12 | Acalanes | 17-00.0 | 1 | | |
| 403 | Pat Alduenda | 12 | Ramona | 15-08.25 | 2 | - | |
| 418 | Mike Guevara | 11 | Clovis West | 15-00.0 | 3 | | |
| 413 | Rick Gordon | 12 | Rio Vista | 15-00.0 | 4 | | |
| 412 | Adam Stratton | 12 | Amador- | | | | |
| | | | Sutter Creek | 15-00.0 | 5 | | |
| 405 | Sean Rapp | 12 | Henry | 15-00.0 | 6 | | |
| 404 | Jay Rafail | 12 | Vista | 15-00.0 | 7 | | |
| 400 | Jeff McKee | 12 | Downey | 15-00.0 | 8 | | |
| 399 | Tommy Parker | 11 | Notre Dame- | | | | |
| | | | Sherman Oaks | 15-00.0 | 9 | | |
| 398 | Steve Slocum | 12 | Foothill- | | | | |
| | • • | | Santa Ana | 15-00.0 | 10 | | |
| 422 | Rett Summerville | 12 | San Ramon | 14-09.0 | 11 | | |
| 414 | Ed Quijada | 11 | Rio Vista | 14-09.0 | 12 | | |
| 401 | Erich Reinhart | 12 | Notre Dame- | | | | |
| | | | Sherman Oaks | 14-08.0 | 13 | | |
| 417 | Derek Oliver | 12 | Coalinga | 14-06.0 | 14 | | |
| 416 | Scott Edwards | 12 | Clovis | 14-06.0 | 15 | | |
| 410 | Andrew Patton | 12 | Del Mar | 14-04.0 | 16 | | |
| 402 | Tom Richards | 11 | San Marcos- | | | | |
| | | | Santa Barbara | 14-04.0 | 17 | | |
| 421 | Justin Rinefort | 12 | San Rafael | 14-03.0 | 18 | | |
| 450 | Howie Dooley | | Anderson | 14-00.0 | 19 | | |
| 420 | Sean Cooper | 12 | De la Salle | 14-00.0 | 20 | | |
| 409 | Chris McCuen | 12 | Aptos | 14-00.0 | 21 | | |
| 406 | Frank Bray | 12 | Van Nuys | 14-00.0 | 22 | | |
| 415 | Shanil Goodlow | 11 | Castlemont | 13-10.0 | 23 | | |
| 411 | Charles Shafer | 11 | Mt. View | 13-04.0 | 24 | | |
| 407 | Lynn Ford | 12 | Sylmar | 13-00.0 | 25 | - | |
| 397 | Jeff Lamonica | 12 | Poly-Sun Valley | 13-00.0 | 26 | | |
| 408 | Jay Bettinger | 11 | Chatsworth | 12-06.0 | 27 | | |

TRACK TRIVIA

The first prep vaulter to go 17' was Casey Carrigan of Orting, Washington. He cleared the height as a junior and made the U.S. Olympic team. As a senior he raised his national mark to 17'4¾" while winning the Golden West Invitational at Hughes Stadium.

2 114.5.1 114, 114

| | # | NAME | GR | AFFILIATION | PREV. | DOC | DI ACE MARK | |
|-----|-----|------------------|----|----------------|-----------|-----|--|---------|
| d | | | | | MARK | POS | PLACE MARK | 145 |
| 9 | | Dawn Dumble | 9 | Bakersfield | 151-11.0 | 1 | 116 131 7" | 10 |
| 7 | | Melissa Weis | 9 | Bakersfield | 143-03.0 | 2 | 11.11.30 v 1. | 0 |
| _ | | Robin Longwell | 12 | Grossmont | 138-08.0 | 3 | 144'3" Iba 10 | 18 . |
| 7 | 184 | Allison Franek | 10 | Canyon- | 138-04.0 | 4 | 1343,169,16 | 1 |
| | | | | Anaheim | | | | |
| | 191 | Tammy Bermudes | 12 | Fremont- | | | | |
| | | | | Sunnyvale | 137-01.75 | 5 | 127.7" 132 | 100 15 |
| | 193 | Jenny Peters | 10 | Gunn | 136-02.75 | 6 | 141 113% | |
| | 439 | Donna McKinnon | | Yreka | 135-10.0 | 7 | F 116' 10 | Ku |
| 5 | 178 | Simrra Taylor | | Grant- | | | 2-111-10 | |
| . 0 | | 1 | • | Sacramento | 135-09.0 | 8 | 12 12 12 12 12 12 12 12 12 12 12 12 12 1 | 4 6 |
| 4 | 183 | Reneeka William | | Nogales | 134-03.0 | 9 | 11011 | ILIA |
| - | 189 | Terri Mann | 12 | Point Coma | 134-01.0 | 10 | 140 8"130 | 174 |
| 2 | 179 | Debbie Cembellin | 10 | Amador Valley- | | | | |
| | | | | Pleasanton | 134-01.0 | 11 | | |
| | 192 | Jennifer Ruff | 12 | Sequoia | 133-05.5 | 12 | | |
| | 154 | Sabrina Miles | 11 | Vallejo | 129-02.5 | 13 | | 1 |
| | 188 | Starla Ahu | 12 | Vista | 128-09.0 | 14 | | |
| | 194 | Charlynn Edwards | 12 | Galt | 128-04.0 | 15 | | |
| | 182 | Marcy Cochran | | Nordhoff | 126-06.0 | 16 | | |
| | 181 | Quenn Tumanuvao | 10 | Bell Gardens | 126-03.0 | 17 | | |
| | 180 | Laurie Edzlbrock | | St. joseph | 123-09.0 | 18 | | 3 |
| | 198 | Michell Gustin | 12 | Sanger | 123-06.0 | 19 | 100 1111 | |
| 3 | 201 | Sheree Ogden | 12 | Antioch | 122-01.0 | 20 | 12811,123 | , 17 |
| 9 | 199 | Julie Dejarlais | 10 | Las Lomas | 117-03.0 | 21 | | g |
| | 195 | Husany Sherrif | 12 | Lincoln- | | | | th N |
| | | | | San Francisco | 116-11.0 | 22 | | th |
| | 187 | Micki Gurney | | El Camino Real | 114-05.5 | 23 | | S in |
| | 200 | Debbie Leatham | 10 | James Logan | 114-04.0 | 24 | | aı |
| | 186 | Melissa Hake | | Wilson | 113-00.5 | 25 | | th w |
| | 185 | Brenda Villa | | Banning | 107-01.0 | 26 | | fie |



Dawn Dumble, Bakersfield H.S.

Daw Dumble (Bakersfield), the State's next great weight star, has already started her march through the record book, establishing a new National Frosh Record in this event of 157-7 through early May. She soundly trounced the State's top gathering of platter-tossers at Arcadia in April. Terri Mann (Point Loma, San Diego), among the top handful of Basketball players in the nation, is a dangerous talent in the event, and was fifth last year in State. Melisa Weis (Bakersfield) has been out over 140 feet, with Debbie Cembellin (Amador Valley, Pleasanton) and Simara Taylor (Grant, Sacramento) fine mid-season efforts from the North.

State Meet Record: 172-11 Leslie Deniz (Gridley) at Berkeley 1980. Frosh: 144-11 Leslie Deniz (Gridley) 1977. Soph: 162-10 Natalie Kaaiawahla (Fullerton 1981. Junior: 175-10 Leslie Deniz (Gridley) 1979. Senior: Leslie Deniz (Gridley) 1980.

| 183-11 | Leslie Deniz (Gridley)-2 at Lancaster | 1980 |
|--------|---------------------------------------|------|
| 174-9 | Natalie Kaaiawahia (Fullerton)-2 | 1983 |
| 167-5 | Jacque Norton (Mission Viejo)-1 | 1982 |
| 167-1 | Laura DeSnoo (Washington, Frmt) | 1981 |
| 164-10 | Karen Nickerson (Cordova, RanCord) | 1982 |
| 162-11 | Kim Kesler (Vintage, Napa) | 1983 |
| 162-2 | Lil IIi (Nogales)-1 | 1985 |
| 162-0 | Lori Parker (Ramona) | 1986 |
| 161-10 | Linda Langford (Leigh, San Jose) | 1969 |
| 159-1 | Stacy Horn (Cordova, RanCord) | 1982 |

TRACK TRIVIA

How many former female state champions have been on a Wheaties box? Answer, one, Leslie Deniz of Gridley and Arizona State accomplished the feat in 84. She also is a two-time state champ and has six of the ten best throws ever.



HIGH JUMP/GIRLS 5:00 PM



Stacia Pollock, Westlake H.S.

LaShawn McBride (Poly, Long Beach) and Karol Damon (Redlands) jumped 5-10 in the early season and traded off Invitational victories along the way in the South. McBride was fifth in State last year, with strong competitor, Stacia Pollock (Westlake, Westlake Village), seventh in that Meet. Celia Willis (Clovis West, Fresno) and Terry Prince (Paradise) had 5-9 bests through early May. Lori Svoboda (El Dorado, Placentia), Lisa Coleman (Marina, Huntington Beach), fifth here last years, Angie Evans (Vanden, Travis Air Force Base), Lynn Patrick (Serra, San Diego), Crissy Mills (Campbell Hall, North Hollywood), the nation's best eighth grade jumper last year at 5-91/2, 86's and are State runner-up, Eugenia Miller (Crenshaw, LA), and other threats.

State Meet Record: 6-2 Latrese Johnson (Clovis) at Sacramento 1985. Frosh: 5-10 Tonya Mendonca (Mt. Whitney, Visalia) 1980. Soph: 6-04 Sue McNeal (Carlsbad) 1976. Junior: 6-2 Latrese Johnson (Clovis) 1984. Senior: 6-24Latrese Johnson (Clovis) 1985.

| 6-23/4 | Latrese Johnson (Clovis)-1 | 1985 |
|---------|--|------|
| 6-21/4 | Wendy Brown (Woodside)-1 | 1984 |
| 6-1 | Sue McNeal (Carlsbad) | 1979 |
| 6-1 | Karen Lysaght (St. Fran, Sacto)-1 | 1980 |
| 6-0 | Yleana Carrasco (Anaheim)-1 | 1985 |
| 5-111/2 | Tonya Alston (Chico)-1 | 1979 |
| 5-11 | Kathy Hamilton (Beyer, Modesto) | 1979 |
| 5-11 | Katrena Johnson (Marshall, Pasadena)-2 | 1982 |
| 5-11 | Maggie Van Zeeland (Acalanes, Laf) | 1981 |
| 5-11 | Ursula Lovely (Kennedy, La Palma) | 1985 |



REEBOK

| # | NAME | GR | AFFILIATION | PREV. MARK | POS | PLACE | MARK |
|-----|--------------------|----|------------------|---------------|-----|-------|------|
| 242 | Lori Suoboda | 10 | El Dorado | 5-10.5 | 1 | | |
| 249 | Eugenia Miller | 12 | Crenshaw | 5-07.0 | 2 | | |
| 226 | Nadle Barker | 10 | Colfax | 5-07.0 | 3 | | |
| 440 | Mary Pring | | Paradise | 5-06.0 | 4 | | |
| 248 | Melanie Clarke | 20 | El Camino Real | 5-06.0 | 5 | | |
| 245 | Lynn Patrick | 10 | Serra-San Diego | 5-06.0 | 6 | | |
| 241 | Lashawn McBride | 12 | Long Beach Poly | 5-06.0 | 7 | | |
| 240 | Crissy Mills | | Campbell Hall | 5-06.0 | 8 | | |
| 239 | Stacia Pollock | 12 | Westlake | 5-06.0 | 9 | | |
| 238 | Lisa Coleman | | Marina | 5-06.0 | 10 | | |
| 237 | Sheree Samms | 11 | Independence | 5-06.0 | 11 | | |
| 233 | Celia Willis | 11 | Clovis West | 5-06.0 | 12 | | |
| 227 | Julieann Broughton | 10 | Armijo | 5-05.0 | 13 | | |
| 203 | Angie Evans | 12 | Vanden | 5-05.0 | 14 | | |
| 244 | Christy Kurras | 9 | Poway | 5-04.0 | 15 | | |
| 236 | Tara Raquinio | 10 | King City | 5-04.0 | 16 | | |
| 234 | Samantha Shaver | 12 | Los Altos | 5-04.0 | 17 | | |
| 232 | Lisa Jackson | 12 | Laton | 5-04.0 | 18 | | |
| 225 | Edwina Ammonds | 10 | Roosevelt-Fresno | 5-04.0 | 19 | | |
| 231 | Suzanne Debrunner | 12 | Redwood-Larkspur | 5-03.0 | 20 | | |
| 230 | Brook Knight | 11 | Clayton Valley | 5-03.0 | 21 | | |
| 243 | Zoe Anastas | 12 | Poway | 5-02.0 | 22 | | |
| 229 | Suzanne Cathrall | 12 | Piedmont | 5-02.0 | 23 | | |
| 228 | Kim Cox | 10 | Granada | 5-02.0 | 24 | | |
| 247 | Kim Jerimiah | 10 | Fremont-LA | 5-00.0 | 25 | | |
| 246 | Danielle Davis | 10 | Banning | 5-00.0 | 26 | | |
| | | | | | | | |

TRACK TRIVIA

11 Fremont-Oakland 4-10.0

The best high jumper ever is Kym Carter of East in Wichita, Kansas. Although she is only third on the all-time list with a leap of 6'2½", she owns four of the ten best marks ever. She has the most leaps over 6'2" with four. Lisa Bernhagen of Indiana is second with three and California's Wendy Brown of Woodside is third with two.



235 Sonja Godfrey



REEBOK


| | | | | PREV. | | | |
|-----|-------------------|----|----------------------|----------|-----|-------|------|
| # | NAME | GR | AFFILIATION | MARK | POS | PLACE | MARK |
| 289 | Dave Bultman | 12 | Royal | 184-08.0 | 1 | | |
| 298 | John Wirtz | 11 | Leland | 183-05.0 | 2 | | |
| 288 | Michael Bain | 12 | Corona Del Mar | 181-03.0 | 3 | | |
| 303 | Alex Smith | 12 | Madera | 178-11.0 | 4 | | |
| 290 | Tony Scanlan | 12 | Burroughs- | | | | |
| | | | Ridgecrest | 178-07.0 | 5 | | |
| 309 | Rick Cox | | San Ramon | 176-07.0 | 6 | | |
| 296 | Nick White | 12 | Bellarmine | 175-10.0 | 7 | | |
| 305 | Mike Stubblefield | 11 | Bakersfield-South | 175-06.0 | 8 | | |
| 297 | Greg Winkler | 11 | St. Francis-Mt. View | 174-03.0 | 9 | | |
| 293 | Robert Malsack | 12 | Escondido | 171-04.0 | 10 | | |
| 302 | Kevin marks | 12 | Nevada Union | 169-05.0 | 11 | | |
| 291 | Rich Brown | 12 | Mission Viejo | 167-05.0 | 12 | | |
| 304 | Allen Smith | 12 | Madera | 165-01.0 | 13 | | 6.00 |
| 294 | Ray Rowe | 12 | Mira Mesa | 163-09.0 | 14 | | |
| 292 | Graig Rebeck | 12 | Capistrano Valley | 163-05.0 | 15 | | |
| 307 | Chris Bobinette | 11 | California- | | | | |
| | | | San Ramon | 163-02.0 | 16 | | |
| 448 | Andy Connor | | Yreka | 162-09.0 | 17 | | |
| 306 | Tim Boerum | 11 | Redwood-Larkspur | 162-00.0 | 18 | | |
| 308 | Sam Canallaro | 12 | James Logan | 160-04.0 | 19 | | |
| 301 | Chad Fisk | 12 | Davis-Davis | 160-04.0 | 20 | | |
| 300 | Jason Krogh | 12 | Casa Roble | 160-03.0 | 21 | | |
| 295 | Paul MacRenato | 12 | University- | | | | |
| | | | San Diego | 159-11.0 | 22 | | |
| 299 | Zuri Hector | 11 | Washington | | | | |
| | | | San Francisco | 139-05.0 | 23 | | |
| | | | | | | | |

TRACK TRIVIA

The first prep platter tosser to go over 200' was Chris Adams who threw 201'3" in 1970. Chris of Los Altos is one of three athletes from his school to win five state discus titles. Adams won two (69,70), as did Bob Stoecker (61,62) and Scott Overton won one in 72. By the way in 70 Adams combined with a legendary athlete by the name of Rick Brown to bring Los Altos a state title.

4

DISCUS/BOYS 5:00 PM



Mike Bain, Corona del Mar H.S.

Dave Bultman (Royal, Simi), Mike Bain (Corona del Mar), and Rich Cox (Danville, San Ramon) have all had very fine seasons, even though they have been overshadowed in Meets by the 220 foot plus throwing of Kamy Keshmiri (Reno, Nevada), who threw most weekends in California. All three were over 185 feet through early May, with Bultman 3-0 heads up with Bain at that point Steve Stubblefield (South Bakersfield), Alex Smith (Madera), John Wirtz (Leland, San Jose), Sean Ullom (Orange), Ken Henderson (Mt. Eden, Hayward), soph Derik Stevens (Bakersfield), and Clemens (Willows) are all potential placers.

State Meet Record: 203-4 Brian Blutreich (Capistrano Valley) at Sacramento 1985. Frosh: 173-6 Antonio Dobbins (Burroughs/Ridgecrest) 1979. Soph: 180-7 Mark NcNaughton (McLane/Fresno) 1972. Junior: 194-10 Ray Burton (Vacaville) 1973. Senior: 210-8 Brian Blutreich (Capistrano Valley) 1985.

| 210-8 | Brian Blutreich (Capistrano Vly)-1 | 1985 |
|-------|--|------|
| 209-6 | Dave Portath (Atwater)-1 at Sacramento | 1978 |
| 201-6 | Ray Burton (Vacaville)-1 | 1974 |
| 201-3 | Chris Adams (Los Altos)-2 | 1970 |
| 200-7 | Paul Bender (Shafter-1 | 1980 |
| 200-4 | Scott Endler (Hoover/Fresno)-1 | 1976 |
| 200-1 | Scott Overton (Los Altos)-1 | 1972 |
| 198-6 | Dave Voorhees (Tulelake) | 1973 |
| 197-6 | Kevin Richardson (Shafter) | 1984 |
| 195-8 | Bill Joe Winchester (Mt. Miguel/SV) | 1970 |
| | | |

SHOT PUT/GIRLS

5:30 PM



Nancy Wanamaker, Pleasant Valley H.S.

Amazing ninth grader, Dawn Dumble (Bakersfield), is undefeated and has totally dominated her competition statewide with an early may best of over 45 feet. Jenny Whelchel (Agoura) was fifth in the State Meet in 1986, with Nancy Wannamaker (Pleasant Valley, Chico), Yvonne Hill (Rubidoux, Riverside), Maureen McKinney (Reedly), and Heidi Ruiz (Los Gatos) solid big-meet credentials. Michelle Campbell (Crawford, San Diego), Theresa Faafeu (Ventura), and Starla Ahu (Vista) had early May bests of out over 40 feet.

State Meet Record: 52-7 Natalie Kaaiawahia (Fullerton) at Bakersfield 1983, Frosh: 48-4% Natalie Kaaiawahia (Fullerton) 1980. Soph: 52-2½ Natalie Kaaiawahia (Fullerton) 1981. Junior: 52-2½ Natalie Kaaiawahia (Fullerton) 1982. Senior: 53-7% Natalie Kaaiawahia (Fullerton) 1983.

| 53-73/4 | Natalie Kaaiawahia (Fullerton)-4 | 1983 |
|----------|------------------------------------|------|
| 50-31/2 | Lynn Graham (Muir, Pasadena) | 1965 |
| 50-01/2 | Emily Done (Buena Park) | 1975 |
| 49-6 | Kathy Devine (Mission Bay, SD)-2 | 1974 |
| 48-11% | Susie Ray (Villa Park)-1 | 1980 |
| 47-111/2 | Iva Wright (Edison, Fresno) | 1971 |
| 47-9% | Debra Corley (Garces, Bakersfield) | 1981 |
| 47-41/4 | Brandi Gail (Rowland, Hac. Hgts) | 1986 |
| 46-11 | Elaine Oden (Irvine)-1 | 1985 |
| 46-9 | Dot Jones (Hilmar) | 1982 |
| 46-9 | Latonia Gloyd (Oakgrove) | 1984 |
| 46-9 | Heidi Adams (Mission Viejo) | 1985 |



| # NAME GR AFFILIATION MARK POS PLACE MARK 259 Heidee Ruiz 11 Los Gatos 42-09.0 1 | # | NAME | GR | AFFILIATION | PREV. MARK | POS | DIACE | MADK |
|--|-----|--|----|---------------------|---------------|-----|-------|------|
| 260 Theresa Faafeu 10 Ventura 41-10.25 2 | | | | | | | PLACE | WARK |
| 264 Yvonne Hill 12 Poly-Riverside 41-09.0 3 | | | | | | 76 | | |
| 263 Jennif Luhelchel Agoura 41-07.5 4 | | | | | | | | |
| 197 Dawn Dumble 9 Bakersfield 41-05.5 5 | | | 12 | | | | - | |
| 251 Maureen McKinney 12 Reedley 41-01.0 6 | | | • | | | | | |
| 267 Tracy Wilson 11 Taft- | | | | | | | | |
| Woodland Hills | | A Company of the Comp | | | 41-01.0 | 6 | | |
| 269 Sharla Ahu 12 Vista 40-05.25 8 | 267 | Tracy Wilson | 11 | | | | | |
| 266 Victoria Gurney 12 El Camino Real 40-00.5 9 | | | | | | | | |
| 441 NancyWannamaker Pleasant Valley 39-09.0 10 | | | | | | | | |
| 186 Melissa Hake Wilson 39-06.0 11 | | | 12 | | | | | |
| 265 Kesha Martin 11 University-LA 39-05.75 12 | 441 | | | | | | | |
| 262 Carolyn Hueth 11 West Torrance 39-05.5 13 | 186 | | | Wilson | | | | |
| 257 Aloese Afatasi 12 Jefferson-Daly City 38-11.25 14 | 265 | Kesha Martin | 11 | University-LA | 39-05.75 | 12 | | |
| 190 Robin Longwell 12 Grossmont 38-10.75 15 | 262 | Carolyn Hueth | 11 | West Torrance | 39-05.5 | 13 | | |
| 252 Laura Aronson 12 Bakersfield-West 38-09.5 16 | 257 | Aloese Afatasi | 12 | Jefferson-Daly City | 38-11.25 | 14 | | |
| 256 Pat Simpson 12 Vacaville 38-07.75 17 | 190 | Robin Longwell | 12 | Grossmont | 38-10.75 | 15 | | |
| 261 Angela Arrington 9 Palmdale 38-06.75 18 | 252 | Laura Aronson | 12 | Bakersfield-West | 38-09.5 | 16 | | —. |
| 254 Tracy Lopez 11 Vacaville 38-02.0 19 | 256 | Pat Simpson | 12 | Vacaville | 38-07.75 | 17 | | |
| 268 Vanessa Holley 12 Henry 37-11.5 20 | 261 | Angela Arrington | 9 | Palmdale | 38-06.75 | 18 | | |
| 200 Debbie Leatham 10 James Logan 37-07.0 21 | 254 | Tracy Lopez | 11 | Vacaville | 38-02.0 | 19 | | |
| 255 Tina Cruz 9 Sonora 36-11.75 22 | 268 | Vanessa Holley | 12 | Henry | 37-11.5 | 20 | | |
| 258 Christy Bruno 10 North Monterey County 36-05.25 23 | 200 | Debbie Leatham | 10 | James Logan | 37-07.0 | 21 | | |
| County 36-05.25 23 | 255 | Tina Cruz | 9 | Sonora | 36-11.75 | 22 | | |
| 253 Dora Briggs Rincon Valley Christian 35-09.5 24 199 Julie Dejarlaais 10 Las Lomas 35-02.75 25 | 258 | Christy Bruno | 10 | North Monterey | | | | |
| Christian 35-09.5 24 | | | | County | 36-05.25 | 23 | | |
| 199 Julie Dejarlaais 10 Las Lomas 35-02.75 25 | 253 | Dora Briggs | | Rincon Valley | | | | |
| | | | | Christian | 35-09.5 | 24 | | |
| 201 Sheree Ogden 12 Antioch 34-09.0 26 | 199 | Julie Dejarlaais | 10 | Las Lomas | 35-02.75 | 25 | | |
| | 201 | Sheree Ogden | 12 | Antioch | 34-09.0 | 26 | | |
| 250 Sherrif Husany 12 Lincoln- | 250 | Sherrif Husany | 12 | Lincoln- | | | | |
| San Francisco 33-02.0 27 | | | | San Francisco | 33-02.0 | 27 | | |


TRACK TRIVIA

This is one event where all you do is turn to "High School Track" by Jack Shepard and you know all you have to know. Natalie Kaaiawahia is so dominant the event should be named after her. She holds all the class records, four age records, four state titles and all the top ten marks, plus the national record. Enough said.



TRIPLE JUMP/GIRLS

5:30 PM



Jackie Anderson, Mt. Miguel H.S.

Felicia Harris (San Lorenzo) pulled the upset of the 1986 State Meet with her win here. Jackie Anderson (Mt. Miguel, Spring Valley), second the last two years, has returned to the form that had her set a National Prep Indoor record in the event at 41-01/2 in February of 1986, with a 41-01/4 win at Arcadia. Harris has been out over 40 feet this Spring, with Kim Lassair (Northgate, Walnut Creek) also jumping well up North. This could be a very intersting competition. Althia Moses (Morningside), fifth in State last June, Kami Tarman (Chico), seventh there, LaFrenia West (Grossmont, La Mesa), ninth in that competition, Wendy Simmons (Santa Rosa), Temeca Richardson (Tular Western), Cherisce Poole (Patrick henry, San Diego), and Serena Strange (Indio) are all possible placers.

State Meet Record: 42-101/2 Wendy Brown (Woodside) at Los Angeles 1984. Frosh: 39-7 Gayle Wadsworth (Hawthorne) 1982. Soph: 40-1 Wendy Brown (Woodside) 1982. Junior: 40-8 Wendy Brown (Woodside) 1983. Senior: 42-10½ Wendy Brown

| 42-101/2 | Wendy Brown (Woodside)-3 | 1984 |
|----------|--|------|
| 42-51/2 | Yvette Bates (Berkeley) | 1984 |
| 40-11 | Sheila Hudson (Rio Linda)-1 | 1985 |
| 40-3 | Jackie Anderson (Mt. Miguel, Spring Vly) | 1986 |
| 40-23/4 | Renita Robinson (Manual Arts, LA) | 1983 |
| 39-91/2 | Janis Diggs (Salinas) | 1984 |
| 39-81/4 | Debbie Orr (Ocean View, H. Bch) | 1986 |
| 39-8 | Camille Robertson (Redlands) | 1984 |
| 39-7 | Gayle Wadsworth (Hawthorne) | 1982 |
| 39-7 | Carole Jones (Chino) | 1983 |
| | | |

| # | NAME | GR | AFFILIATION | PREV. MARK | POS | PLACE | MARK |
|-----|--------------------|----|----------------------|---------------|-----|-------|------|
| 271 | Jackie Anderson | 12 | Mount Miguel | 39-11.5 | 1 | | |
| 279 | Kim Lassair | 12 | Northgate | 38-05.5 | 2 | | |
| 281 | Temeca Richardson | 11 | Tulare | 38-01.5 | 3 | | |
| 437 | Kami Tarman | | Chico | 38-00.0 | 4 | | |
| 274 | Stacy Lyles | 11 | Vallejo | 37-11.75 | 5 | | |
| 278 | Wendi Simmons | 12 | Santa Rosa | 37-10.5 | 6 | | |
| 217 | Serina Strange | 12 | Indio | 37-10.5 | 7 | | |
| 282 | Stacie Haru | 12 | Gilbroy | 37-10.0 | 8 | | |
| 277 | Ally Kalb | 10 | Monte Vista- | | | | |
| | | | Danville | 37-10.0 | 9 | | |
| 216 | Tonya Conner | 11 | Barstow | 37-09.5 | 10 | | |
| 147 | Kim Young | 10 | Madera | 37-07.5 | 11 | | |
| 287 | Sharon Manship | 12 | Thousand Oaks | 37-06.25 | 12 | | |
| 283 | Gina Prince | 12 | Pacific Grove | 37-05.75 | 13 | | - n= |
| 284 | Jennifer Jackson | 11 | St. Francis-Mt. View | 37-05.5 | 14 | | |
| 151 | Christina Gangnuss | 12 | Foothill-Pleasanton | 37-05.5 | 15 | | |
| 272 | Cherisce Poole | 12 | Henry | 37-02.75 | 16 | | |
| 286 | Lisa Gill | 11 | Alemany | 37-02.5 | 17 | | |
| 275 | Melynee Bass | 11 | Vacaville | 37-00.25 | 18 | | |
| 273 | LaFrania West | 10 | Grossmont | 36-10.75 | 19 | | |
| 270 | Angela Hill | | Lincoln- | | | | |
| | | | Los Angeles | 36-09.5 | 20 | | |
| 280 | Bridget Taylor | 11 | Central-Fresno | 36-09.0 | 21 | | |
| 276 | Wendy Brown | 11 | Argonaut | 36-03.5 | 22 | | |
| 285 | Lisa Fager | 9 | Mission Viejo | 36-03.25 | 23 | | |
| 211 | Yolanda Burton | 10 | McAteer | 35-08.0 | 24 | | |

TRACK TRIVIA

Wendy Brown of Woodside owns this event. Not only is she a state champion and national record holder but she also owns seven of the 10 best jumps ever. Brown has continue to improve since leaving high school having won national titles and set world records for USC. She also plays on the basketball team.

LONG JUMP/BOYS 5:30 PM



Percy Knox, Antelope Valley H.S.

Percy Knox (Antelope Valley, Lancaster) became the seventh Californian under any conditions to leap 26 feet in the event earlier this Spring with a wind-aided 26-01/2 leap. Knox is undefeated during the outdoor season and was the State runner-up last June. MacArthur Anderson (Bakersfield) equalled Knox's best jump at Arcadia at 23-1014, but had a lesser second leap. Anderson has been out over 24 feet. Soph Glen Reyes (Orange Glen, Escondido) was over 24 feet. Leonard Hudson (Pomona) was fifth, and Mike Carnes (Simi) sixth in last year's State affair.

State Meet Record: 25-41/4 Jerry Proctor (Muir/Pasadena) at San Diego 1967. Frosh: 23-10½ Johnny Johnson (Pacific Grove) 1963. Soph: 25-2½ Johnny Johnson (pacific Grove) 1964. Junior: 25-10¾ Heulon Hewitt (Merced) 1968. Senior: 26-2¼ Ken Duncan (McClatchy/Sacramento) 1972.

| 26-21/4 | Ken Duncan (McClatchy/Sacramento) | 1972 |
|----------|------------------------------------|------|
| 26-03/4 | Jerry Proctor (Muir/Pasadena)-1 | 1967 |
| 26-03/4 | Joe Richardson (Pasadena)-1 | 1984 |
| 26-0 | Johnny Cleveland (Soquel)-1 | 1984 |
| 25-111/2 | Larry Doubley (Manual Arts/LA)-1 | 1976 |
| 25-103/4 | Heulon Hewitt (Merced)-1 | 1968 |
| 25-91/2 | Gerald Hardeman (Edison/Fresno) | 1976 |
| 25-7 | James McAlister (Blair/Pasadena)-1 | 1970 |
| 25-61/4 | Ted Hammond (Compton) | 1973 |
| 25-514 | Doyle Steel (San Diego)-1 | 1966 |



REEBOK

| # | NAME | GR | AFFILIATION | PREV. MARK | POS | PLACE | MARK |
|-----|-------------------|----|------------------|---------------|-----|-------|------|
| 326 | Joel Smith | 12 | Cordova | 24-05.25 | 1 | | |
| 310 | Percy Knox | 12 | Antelope Valley | 23-10.5 | 2 | | |
| 315 | Matt Farmer | 12 | Monte Vista- | | | | |
| | | | Spring Valley | 23-10.25 | 3 | | |
| 321 | Reggie Jackson | 12 | Riordan | 23-09.0 | 4 | | |
| 316 | Charles Huff | 12 | La Jolla- | | | | |
| | | | San Diego | 23-07.5 | 5 | | |
| 323 | Randy Starbird | 12 | Soquel | 23-06.5 | 6 | | |
| 325 | DeWayne Quinn | 12 | Vanden | 23-06.25 | 7 | | |
| 167 | Albert Pride | 12 | Grant-Sacramento | 23-06.25 | 8 | | |
| 328 | Billy Wright | 11 | Edison-Fresno | 23-04.5 | 9 | | |
| 317 | John Ashworth | 12 | Poway | 23-04.5 | 10 | | |
| 329 | MacArthur | | | | | | |
| | Anderson | 12 | Bakersfield | 23-03.5 | 11 | | |
| 322 | Jamie Calderson | 12 | Alisal | 23-03.0 | 12 | | |
| 327 | Frank Jones | 11 | Hoover | 23-00.75 | 13 | | |
| 330 | Anthony Terrell | 12 | Mission San Jose | 23-00.5 | 14 | | |
| 449 | Paula Anaya | | Quincy | 23-00.0 | 15 | | |
| 318 | Charles Howlett | 12 | Jordan | 22-11.25 | 16 | | |
| 312 | Darin Zaabel | | Damien | 22-09.5 | 17 | | |
| 311 | Matt Malone | | Marina | 22-09.5 | 18 | | |
| 319 | Robert Proctor | 12 | University-LA | 22-09.0 | 19 | | |
| 313 | Stacey Gibson | 12 | Royal | 22-08.25 | 20 | | |
| 49 | Darrell Armstrong | | Reseda | 22-07.5 | 21 | | |
| 314 | Mitch Butler | | Oakwood | 22-05.25 | 22 | | |
| 324 | Alonzo Levingston | 12 | Skyline | 22-05.05 | 23 | | |
| 331 | Marty Beck | 12 | Clayton Valley | 22-04.0 | 24 | | |
| 332 | Mikel Jones | 12 | San Lorenzo | 22-02.5 | 25 | | |
| 333 | Eric Lewis | 12 | James Logan | 22-01.75 | 26 | | |
| 320 | Ron Wilkenson | 11 | Reseda | 21-09.0 | 27 | | |
| | | | | | | | |

TRACK TRIVIA

California dominates the all-time prep list with six of the top ten. California record holder Ken Duncan of McClatchy did more than just win the state long jump that year. He scored in the sprints and the 440 relay to nearly lead his school to the team championship.

| IF | R | REEBOK |
|----|-----|--------|
| | الم | |

| | | | | | PREV. | | | |
|---|-----|-----------------|----|--------------------|--------|-----|-------|------|
| | # | NAME | GR | AFFILIATION | MARK | POS | PLACE | MARK |
| 3 | 55 | Tim Prince | 11 | James Logan | 6-10.0 | 1 | - | |
| 3 | 50 | Mike Paule | 12 | Del Campo | 6-09.0 | 2 | | |
| 3 | 49 | Chris LaQuay | 12 | Vacaville | 6-09.0 | 3 | | |
| 3 | 57 | Walter Barney | 12 | Livermore | 6-08.0 | 4 | | |
| 3 | 56 | Kevin Asch | 11 | Clayton Valley | 6-08.0 | 5 | | |
| 3 | 54 | Rick Pickett | 10 | Clovis | 6-08.0 | 6 | | |
| 3 | 51 | Chris Arentz | 12 | Valley-Sacramento | 6-08.0 | 7 | | |
| 3 | 46 | Steve Becker | 12 | Southbay Christian | 6-08.0 | 8 | | |
| 3 | 45 | Luis Julio | 12 | Piedmont Hills | 6-08.0 | 9 | | |
| 3 | 39 | Lance McGrath | 11 | Poway | 6-08.0 | 10 | | |
| 3 | 37 | Jeff Donofrio | | Alta Loma | 6-08.0 | 11 | | |
| 3 | 36 | Dave Swanson | 12 | Alemany | 6-08.0 | 12 | | |
| 3 | 35 | Derek Pippert | | Alta Loma | 6-08.0 | 13 | | |
| 3 | 34 | Joe Mitre | 12 | Redlands | 6-08.0 | 14 | | |
| 3 | 15 | Matt Farmer | 12 | Monte Vista- | | | | |
| | | | | Spring Valley | 6-08.0 | 14 | | |
| 3 | 858 | James Robertson | 12 | Northgate | 6-06.0 | 16 | | |
| 3 | 352 | Ruben Hendrix | 9 | Bakersfield-South | 6-06.0 | 17 | | |
| 3 | 347 | Lamont Allen | 12 | Riordan | 6-06.0 | 18 | | |
| 3 | 340 | Paco Camarena | 10 | Torrey Pines | 6-06.0 | 19 | | |
| 3 | 38 | Kurt Fethke | 12 | Canyon-Anaheim | 6-06.0 | 20 | | |
| 4 | 60 | Haizig Tamani | | Las Plumas | 6-05.0 | 21 | | |
| 3 | 841 | Carlos McCowan | 12 | Carson | 6-05.0 | 22 | | |
| 3 | 353 | Brian Koch | 12 | Bullard | 6-04.0 | 23 | | |
| 3 | 348 | Eric Young | 12 | Fremont-Oakland | 6-04.0 | 24 | | |
| 3 | 344 | Kurtk Gustafson | 10 | Chatsworth | 6-02.0 | 25 | | |
| 3 | 343 | Paul Richardson | 12 | University-LA | 6-02.0 | 26 | | |
| 3 | 342 | Eric Hu | 11 | Belmont | 6-02.0 | 27 | | |
| | | | | | | | | |

TRACK TRIVIA

California's greatest high jumper? Renaldo Brown of Compton. Renaldo won three consecutive state title, in 67, 68 and 69. His prep best was 7'3". He made that leap in the Olympic trials at Echo Summit near Lake Tahoe. The jump qualified him for the Olympic games in Mexico City.

HIGH JUMP/BOYS 7:00 PM



Charles LaQuay, Vacaville H.S.

Dave Swanson (Alemany, Mission Hills) jumped 7-0 in 1986, and while he had not reached that height by mid-May of this year, he had still put together a sterling competitive season, handling the State's best in a fine series of Invitational wins. A flock of others are very close to Swanson, however, and anyone of a group of a dozen jumpers could emerge as the State titlest. Rickey Pickett (Clovis West, Fresno), Jeff Donofrio (Alta Loma), John Amneus (Foothill, Santa Ana), Chris LaQuay (Vacaville), Eric Young (Fremont, Oakland), Mark Wilson (Charter Oak, Covina), Lance Crewse (Hanford), Chris Arentz (Valley, Sacramento), Jason Crumwiede (Saratoga), Tim Prince (Logan, Union City), and Walter Barney (Livermore) have all enjoyed 1987 competitive successes.

State Meet Record: 7-33/4 Lee Balkin (Glendale) at Sacramento 1979. Frosh: 6-81/2 Russell White, (Lawrence Jr. Chatsworth) 1985. Soph: 7-1 Kenny Burke (Westlake, Los Angeles) 1983. Junior: 7-3 Maurice Crumby (Balboa/San Francisco) 1982. Senior: 7-4½ Maurice Crumby (Balboa/San Francisco)

| 7-41/2 | Maurice Crumby (Balboa/S.F.)-2 at Stan | 1983 |
|--------|--|------|
| 7-31/4 | Lee Balkin (Glendale)-1 at Sacramento | 1979 |
| 7-3 | Reynaldo Brown (Compton)-3 | 1968 |
| 7-3 | Rim Poltl (Alemany/Mission Hills) | 1979 |
| 7-3 | Jeff Rogers (Overfelt/San Jose) | 1985 |
| 7-2 | Billy Hice (Oakland) | 1977 |
| 7-2 | Dennis Smith (Santa Monica)-1 | 1977 |
| 7-2 | Kerry Myers (Berkeley) | 1978 |
| 7-2 | Frank Schiefer (Madison/San Diego)1979 | |
| 7-2 | Kenny Burke (Westlake/L./A.)-1 | 1984 |
| | | |



LONG JUMP/GIRLS 7:30 PM



Madette Smith, Quartz Hills H.S.

Defending Champion Maddette Smith (Quartz Hill) is the Golden State record holder in the event with a 20-111/4 best through early May. The slight-framed Quartz Hill star can be hindered in heavy wind conditions such as are possible here, but if she is jumping well the competition will be for second, with a large group battling for that position. 1986 state placers Stacy Rogers (Johnson, Sacramento) third, Kristen Edwards (South Pasadens) fourth, Karen Lawson (St. Francis, Mountain View) seventh, and explosive Angi Evans (Vanden, Travis Air Force Base) ninth, obviously all have strong credentials. Improving LaShawn Simmosn (El Monte), Michelle Outlaw (Lincoln), San Diego), and Serena Strange (Indio) could all place on a good day.

State Meet Record:20-9¾ Wendy Brown (Woodside) at Los Angeles 1984. Frosh: 20-7 Dora Lee Roberts (Riverdale) 1971. Soph: 20-8 Wendy Brown (Woodside) 1982. Junior: 20-8½ Jodi Anderson (Washington, LA) 1975. Senior: 20-11¾ Madette Smith (Quartz Hill) 1986.

| 20-1134 | Madette Smith (Quartz Hill)-1 | 1986 |
|---------|------------------------------------|------|
| 20-93/4 | Wendy Brown (Woodside)-2 | 1984 |
| 20-834 | Kim Attlesey (Corona del Mar) | 1971 |
| 20-83/4 | Marlene Harmon (Thousand Oaks)-1 | 1980 |
| 20-81/2 | Jodi Anderson (Washington, LA)-3 | 1975 |
| 20-7 | Dora Lee Roberts (Riverdale) | 1971 |
| 20-7 | Gail Devers (Sweetwater, NatCty)-1 | 1984 |
| 20-5 | Gwen Loud (Westchester, LA)-1 | 1979 |
| 20-41/2 | Carrie McLaughlin (Davis, Modesto) | 1979 |
| 20-31/4 | Joanna Harper (Fremont, LA) | 1980 |





REEBOK

| | | | | DDEV | | | | |
|-----|-------------------|-----|-----------------|---------------|-----|-------|-------------|---|
| # | NAME | GR | AFFILIATION | PREV. MARK | POS | PLACE | MARK | |
| 453 | Maddette Smith | 122 | Quartz Hill | 19-10.25 | 1 | | | |
| 202 | Stacie Rogers | 12 | Hiram Johnson | 19-01.5 | 2 | | | |
| 214 | Marlo Aubert | 11 | Milpitas | 19-00.75 | 3 | | | |
| 218 | LaShawn Simmons | 12 | El Monte | 19-00.5 | 4 | | | |
| 203 | Angie Evans | 12 | Vanden | 19-00.5 | 5 | | | |
| 217 | Serina Strange | 12 | Indio | 18-11.0 | 6 | | | |
| 438 | Jennifer Haws | | Pleasant Valley | 18-08.0 | 7 | | | |
| 213 | Lezli Jensen | 12 | Los Gatos | 18-06.75 | 8 | | | |
| 212 | Kewn Lqaon | 12 | St. Francis- | | | | | |
| | | | Mt. View | 18-06.0 | 9 | - | | |
| 216 | Tonya Conner | 11 | Barstow | 18-03.5 | 10 | | | |
| 208 | Tonia Knott | 12 | Fresno | 18-01.0 | 11 | | | |
| 127 | Michelle Outlaw | 12 | Lincoln- | | | | | |
| | | | San Diego | 18-00.25 | 12 | | | |
| 224 | LaTanya Canada | 12 | Castle Park | 17-11.75 | 13 | | | |
| 144 | Wendi Simmons | 12 | Santa Rosa | 17-11.5 | 14 | | | |
| 215 | April Broussard | 12 | Royal | 17-11.0 | 15 | | | |
| 204 | Stephanie Rhoades | 11 | Woodland | 17-09.0 | 16 | | | |
| 223 | Lora Stowe | 12 | Torrey Pines | 17-08.25 | 17 | | | |
| 206 | Charon Dhelfer | 11 | Clayton Valley | 17-07.25 | 18 | | | 1 |
| 205 | Denise Butticci | 12 | Northgate | 17-07.0 | 19 | | | • |
| 210 | Lisa Bryant | 11 | Bakersfield | 17-04.75 | 20 | | | |
| 209 | Alli Torczon | 10 | Taft | 17-04.5 | 21 | | | |
| 207 | Donita Lyons | 12 | Encinal | 17-02.0 | 22 | | | |
| 211 | Yolanda Burton | 10 | McAteer | 17-01.5 | 23 | HE WE | | |
| 111 | Lynette Christian | 10 | Dorsey | 16-10.5 | 24 | | | |
| 221 | Melanie Usher | 11 | Crenshaw | 16-10.0 | 25 | - | | |
| 220 | Tiesha Holmes | 10 | Los Angeles | 16-09.0 | 26 | | | |
| 219 | April Oliver | 11 | Dorsey | 15-11.25 | 27 | | | |

TRACK TRIVIA

This event belongs to Olympian Kathy McMillan with seven of the 10 best marks ever. In 1976 McMillan made the Olympic team while still a prepster at Hoke County in Raeford, North Carolina. The person owning the other three marks is a famous sister. Carol Lewis is second on the all-time list with a jump of 21'734" to McMillan's 22'3" Jump.





REEBOK


| # | NAME | GR | AFFILIATION | PREV. | POS | PLACE | MARK |
|-----------|-----------------|----|------------------|----------|-----|-------|------|
| 289 | Dave Bultman | 12 | Royal | 61-09.75 | 1 | PLACE | MARK |
| 520.53655 | | | | | 2 | | |
| 376 | Sam Cavallaro | 12 | James Logan | 60-06.5 | 2 | | |
| 359 | Kalesph Carter | | Edison- | EO 11.05 | 0 | | |
| 000 | Bials Carr | | Huntington Beach | 59-11.25 | 3 | | |
| 309 | Rick Cox | | San Ramon | 57-11.0 | 18 | | |
| 362 | Brent Noon | 9 | Fallbrook | 57-06.75 | 5 | | |
| 360 | Rick Fuller | 11 | El Monte | 57-02.25 | 6 | | |
| 291 | Rich Brown | 12 | Mission Viejo | 57-01.5 | 7 | | |
| 363 | Jr. Seau | 12 | Oceanside | 56-08.5 | 8 | | |
| 375 | Jaseon Miller | 11 | Clovis West | 56-07.5 | 9 | | |
| 361 | Doug Blanchard | | Edison- | | | | |
| | | | Huntington Beach | 56-01.5 | 10 | | |
| 451 | Ro James | | Enterprise | 55-10.0 | 11 | | |
| 302 | Kevin Marks | 12 | Nevada Union | 55-09.0 | 12 | | |
| 374 | Tom Rowe | 12 | Sanger | 54-08.0 | 13 | | |
| 365 | Jason Wyatt | 12 | Dorsey | 54-08.0 | 14 | | |
| 301 | Chad Fisk | 12 | Davis-Davis | 54-07.0 | 15 | | |
| 364 | Charles Fishero | 12 | Morse | 54-05.75 | 16 | | |
| 304 | Allen Smith | 12 | Madera | 54-04.0 | 17 | | - |
| 377 | Andy Andrews | 12 | American-Fremont | 54-03.75 | 18 | | |
| 370 | Andy Maloato | 12 | Pioneer | 54-01.5 | 19 | | |
| 371 | Trent Blair | 12 | Salinas | 53-11.75 | 20 | | |
| 369 | Will Gath | 12 | Santa Clara | 53-07.5 | 21 | | |
| 366 | Amani Davis | 12 | University-LA | 53-05.0 | 22 | | |
| 373 | Phil Gentry | 12 | Placer | 52-11.5 | 23 | | |
| 368 | Chris Orrill | 12 | Granada Hills | 52-09.5 | 24 | | |
| 378 | Chris Robinette | 11 | California- | | | | |
| | | | San Ramon | 52-07.25 | 25 | | |
| 367 | Tim McDaniel | 12 | Jordan | 52-07.25 | 26 | | |
| 372 | Kevin Smith | 12 | Skyline | 48-04.0 | 27 | | |

TRACK TRIVIA

The all-time event listing in the shot should have been retired and started over in 1979. In that season Michael Carter of Jefferson in Dallas, Texas, threw eight of the ten best ever. Included in that series was his unreal 81'3½" at the Golden West meet. To this day his "Beamon-like" toss is nearly 7' ahead of second place. Carter is same man who plays middle guard for the 49ers.

10

SHOT PUT/BOYS 7:30 PM



Dave Bultman, Royal H.S.

Dave Bultman (Royal, Simi), a transfer from Independence of San Jose, was at 62-0 feet through early May and had split in competitions with last year's State runner-up, junior Kaleaph Carter (Edison, Huntington Beach). Arroyo (El Monte) junior Rick Fuller exploded to 61-8¾ in his early May League Finals competition. Sam Cavallero (Logan, Union City), Rich Cos (Sam Ramon, Danville). Doug Blanchard (Edison, Huntington Beach), Steve Stubblefield (South Bakersfield), Roshawn James (Enterprise, Redding), Jason Miller (Clovis West, Fresno), amazing ninth grader Bren Noon (Fallbrook) 56-6 by early May), and Alex Smith (Madera) will battle for finals and place positions.

State Meet Record: 68-4 Brian Blutreich (Capistrano Valley) at Sacramento 1985. Frosh: 52-5% Curt Hampton (El Cajon) 1971. Soph: 61-11 Kaleaph Carter (Edison, Huntington Beach) 1986. Junior: 68-4% Brian Blutreich (Capistrano Valley) 1984. Senior: 69-6% Brian Blutreich (Capistrano Valley 1985.

| 85 |
|-----|
| 73 |
| 76 |
| 75 |
| 166 |
| 72 |
| 176 |
| 73 |
| 72 |
| 71 |
| ֡ |

TRIPLE JUMP/BOYS 7:30 PM



Joel Smith, Cordova H.S.

California has a very fine group of athletes in this event for 1987. Eight athletes had bests of over 49 feet through early May. MacArthur Anderson (Bakersfield) by that date was out to 51-4½, with Anthony Terrell (Mission San Jose, Fremont) the winner in the clash of the Titans (6 of the 8, including Anderson) at Arcadia. Joel Smith (Cordova, Rancho Cordova), Alfonso Davis (Fairfield), Lawrence Miller (Palmdale), Herman McCullough (Edgewood, West Covina), Tim Prince (Logan, Union City), and soph Russell White (Crespi, Encino) are all supers who could match up in the best ever State Triple Jump competition.

State Meet Record: 52-4% Ken Frazier (Mission/SF) at Norwalk 1981. Frosh: 48-4 David Tucker (San Joaquin Memorial/Fresno) 1968. Soph: 50-2½ Ken Frazier (Mission/SF) 1980. Junior: 52-6½ David Tucker (S.J. Memorial/Fresno) 1970. Senior: 53-6½ Joe Richardson (Pasadena) 1984.

| 53-61/2 | Joe Richardson (Pasadena)-1 | 1984 |
|----------|-------------------------------------|------|
| 52-101/2 | Charles Mayfield (Muir/Pasadena) | 1980 |
| 52-61/4 | David Tucker (S.J. Memorial/Fresno) | 1970 |
| 52-6 | Henry Ellard (Hoover/Fresno)-1 | 1979 |
| 52-53/4 | Marcus Hooks (Lakewood)-1 | 1986 |
| 52-43/4 | Ken Frazier (Mission/SF)-1 | 1981 |
| 52-31/2 | Randy Williams (Edison/Fresno) | 1971 |
| 51-8 | Mike Woods (Manual Arts/LA) | 1963 |
| 51-71/4 | Vestee Jackson (McLane/Fresno) | 1981 |
| 51-61/2 | Greg Caldwell (Fremont/LA)-1 | 1976 |

| | # | NAME | GR | AFFILIATION | PREV. MARK | POS | PLACE | MARK |
|----|----|-----------------|----|---------------------|---------------|-----|-------|------|
| 3 | 29 | MacArthur | | | | | | |
| | | Anderson | 12 | Bakersfield | 50-09.0 | 1 | | |
| 32 | 26 | Joel Smith | 12 | Cordova | 50-07.5 | 2 | | |
| 33 | 30 | Anthony Terrell | 12 | Mission San Jose | 48-11.0 | 3 | | |
| 3 | 79 | Russell White | 10 | Crespi | 48-07.25 | 4 | | |
| 39 | 94 | Dimitri Ghuys | 12 | Kingsburg | 48-02.0 | 5 | | |
| 32 | 21 | Reggie Jackson | 12 | Riordan | 48-02.0 | 6 | | |
| 38 | 34 | Lou Coons | 12 | Crawford | 47-11.5 | 7 | | |
| 39 | 91 | Alphonso Davis | 12 | Fairfield | 47-10.5 | 8 | | |
| 38 | 30 | Daniel Bugay | 12 | Arestia | 47-10.5 | 9 | | |
| 38 | 31 | Charles Rogers | | Baldwin Park | 47-07.75 | 10 | | |
| 39 | 92 | Cedric Boyd | 12 | Stagg | 47-05.0 | 11 | | |
| 31 | 15 | Matt Farmer | 12 | Monte Vista- | | | | |
| | | | | Spring Valley | 47-04.5 | 12 | | |
| 38 | 38 | Joseph Frank | 12 | Overfelt | 47-03.0 | 13 | | |
| 39 | 96 | Mike Hatcher | 12 | St. Mary's-Berkeley | 47-02.5 | 14 | | |
| 38 | 39 | Ken Woofter | 12 | Serra-San Mateo | 47-02.5 | 15 | | |
| 38 | 32 | Lawrence Miller | 12 | Palmdale | 47-02.5 | 16 | | |
| 31 | 6 | Charles Huff | 12 | La Jolla-San Diego | 47-00.0 | 17 | | |
| 38 | 33 | Chris Conrad | 12 | Mater Dei | 46-10.75 | 18 | | |
| 45 | 52 | Roger Murry | | Yreka | 46-10.0 | 19 | | |
| 39 | 93 | Ryan Benjamin | 11 | Tulare | 46-04.25 | 20 | | |
| 33 | 32 | Mikel Jones | 12 | San Lorenzo | 46-02.75 | 21 | | |
| 38 | 35 | Daryle Smith | 12 | Taft- | | | | |
| | | | | Woodland Hills | 45-06.75 | 22 | | |
| 38 | 36 | Ron Martin | 11 | Chatsworth | 45-06.5 | 23 | | |
| 39 | 90 | Ken Turner | 12 | McAteer | 45-05.5 | 24 | | |
| 32 | 20 | Ron Wilkenson | 11 | Reseda | 45-04.5 | 25 | | |
| 39 |)5 | Marvin Brown | | Pittsburg | 45-00.75 | 26 | | |
| 38 | 37 | Jeff Ricks | 12 | Reseda | 44-11.75 | 27 | | |

TRACK TRIVIA

Los Angeles has produced numerous jumpers over 50'. However for quality Fresno is the town for triple jumpers having produced three over 52'. They are Dave Tucker, San Joaquin Memorial, Harry Ellard, Hoover and Randy Williams of Edison. By the way that is the same Randy Williams who went on to win an Olympic Gold Medal in the 72 Olympics long jump.

12

400 METER RELAY GIRLS

6:00 PM



Adienna Thomas, Deeaundra Wheeler, Deanna Amy and Keesha Adams, Hawthorne H.S.

Defending Champions Hawthorne were felt to be unbeatable in 1987, but a very talented Morse of San Diego squad ran the Cougars down twice during mid-season Invitations to assume the favorite's role. Through early May the two teams were number one and two timewise in the entire nation. Oakland, the State runner-ups in 1986, Locke (LA), St. Francis (Mountain View), fourth in the 1986, State Meet, and Johnson (Sacramento) are all extremely talented squads. Pomona, Vallejo, Dorsey (LA), Muir (Pasadena), Poly (Long Beach), Patrick Henry (San Diego), and Hueneme (Oxnard), third here last June, are all strong squads.

| |) at Norwalk 1981. | |
|----------|--------------------------------------|------|
| 45.11 | Hawthorne-1 at Walnut | 1985 |
| | (Wheeler, Grant, Amy, Stiles) | |
| 45.13 | Berkeley-1 at Norwalk | 1981 |
| | (King, Ware, Johnson, Rodgers) | |
| 45.23 | Muir (Pasadena) | 1985 |
| | (Cantrell, Miller, Wilson, Franklin) | |
| 45.42 | Dorsey (LA)-1 | |
| | (Stewart, Peterson, Rolfe, Dawkins) | |
| 45.54 | Hawthorne-1 | 1986 |
| | (Thomas, Wheeler, Amy, Stiles) | |
| 45.81 | Kenedy (Granada Hills)-1 | 1980 |
| | (Howard, Thompson, Howard, Howard) | |
| 45.91* | Crawford (San Diego)-1 | 1977 |
| | (Young, Gaston, Reed, Lovelady) | |
| 45.99 | Hawthorne-1 | 1984 |
| | (Allen, Price, Burrell, Grant) | |
| 46.01 | Berkeley | 1979 |
| 46.06 | Poly (Long Beach) | 1980 |
| | (Evans, Smith, Randolph, Paige) | |
| Hand Tim | ing (*=440 yards minus 0.2) | |
| 45.7 | Berkeley | 1980 |
| | (Rodgers, Ware, King, Young) | |

| | # | NAME | GR | AFFILIATION | PREV. MARK | POS | PLACE | MARK |
|---|-------|---|----------|----------------------|---------------|------------|----------|----------------|
| | 722 | 719,720,721,709 | | Vallejo | 50.06 | 1 | | |
| | | Lakina Demerey-Had | assal | | | lliams | | |
| | 758 | /755,707,756,757 | | Chowchilla | 49.39 | 2 | | |
| | | Erika Degrott-Patricia | -I on | | | _ | | |
| | 713 | /710,558,711,712 | | San Fernando | 48.92 | 3 | | |
| | | Stephanett Lee-Nikay | wa Pr | | | | A 100 PM | |
| | 773 | /769,770,771,772 | . | Cajon | 48.36 | 4 | | |
| | | Tasonya Jackson-Ka | rin Th | | | | vser | |
| | 786 | /783,784,785,135 | | Pomona | 47.32 | 5 | 1301 | |
| | , 00 | Lillian King-Shanegya | a Can | | | _ | ckers | |
| | 768 | /765,766,767,638 | u oun | Hueneme | 48.33 | 6 | ONOIS | |
| | | Latrica James-Tina Jo | ohnse | | | • | | |
| | 729 | /146,632,727,728 | | Bishop O'Dowd- | ono odin | | | |
| | . = 0 | , | | Oakland | 48.90 | 7 | | |
| | | Michelle Decoux-Kim | Rho | | | | | |
| | 809 | /805.806.807.808 | | Henry | 49.29 | 8 | | |
| | 000 | Angie Harrison-Vane | ssa H | | | Ū | | |
| | 718 | /714,715,716,717 | | Vanden | 50.02 | 9 | | |
| | | Laurle Wheeler-Rhon | da C | | | | - | |
| _ | | | | | | | | |
| | 764 | /760,761,762,763 | | Independence | 50.50 | 1 | | |
| | 104 | Jackie Riley-Cynthia | Adam | | | | | |
| | 813 | /810.811.812.438 | radiii | Pleasant Valley | 49.6 | 2 | | |
| | 010 | Debbie Souza-Jenny | Dobh | | | | | 10/11-11/11/20 |
| | 791 | /787,788,789,792 | | Banning | 49.05 | 3 | | |
| | | Angie Richardson-Ja | ckie F | | | | | |
| | 804 | /801,554,642,803 | | Crawford | 48.41 | 4 | | |
| | | /798,799,643,800 - O | nnie l | Ferguson-Shani Free | eman-Laura | Hatch | ner | |
| | 782 | /779,780,781,637 | | Long Beach Poly | 48.00 | 5 | | |
| | | Demetria Darrington- | Tracy | McCray-Chinyera k | | vstal Ir | vina | |
| | 750 | /747,565,748,749 | | Edison-Fresno | 48.32 | 6 | | |
| | | Felicia Grisby-Fitima | Grisb | y-Sherry Pacicard-S | Shamone Ch | nisom | | |
| | 832 | /819,820,821,822 | | University-LA | 48.89 | 7 | | |
| | | Dawn Degrafenread- | Melis | sa Weiser-Matu Clea | aver-Tanya | Valent | ino | |
| | 818 | /814,815,816,817 | | Dorsey | 49.25 | 8 | | |
| | | W. Williams-D. Zimme | ermar | | | | | |
| | 754 | /751,708,752,753 | | Washington-Fresno | | 9 | | |
| | | Veronica Singleton-S | abrin | a Lee-Linda Harris-k | (eanya Jack | son | | |
| - | 720 | /704 70E 70C 707 | | Callana Daule | 50.50 | | | |
| | 130 | /734,735,736,737 Karen Semema-Dana | Ston | College Park | 50.52 | 1 Molin | do March | |
| | 7/12 | /739,740,741,213 | Stori | Los Gatos | 49.61 | 2 | ua Marsi | iaii |
| | 142 | Kerri Rexford-Tiffany | Hack | | | 2 | | |
| | 733 | /730,731,732,570 | Hack | Berkeley | 49.10 | 3 | | |
| | 100 | Lisa Whitney-Natasha | Tho | | | | | |
| | 746 | /743,744,745,564 | 11110 | Oakland | 48.50 | 4 | | |
| | 140 | Kellei Stokes-Sharan | da Wi | | | 7 | | |
| | 759 | /701,284,627,562 | uu *** | St. Francis- | da Dioons | | | |
| | | 7.01,201,021,002 | | Mt. View | 48.19 | 5 | | |
| | | Joslyn Mack-Jennifer | iack | | | | W | |
| | 801 | /798,799,643,800 | , | Morse | 48.28 | 6 | | |
| | | Shawnette Sapp-Nico | olo St | | | | | |
| | 778 | /774,775,776,777 | | Rio Mesa | 48.76 | 7 | | |
| | 75500 | Mary Bittner-Shannor | n Wie | | | | am | |
| | 726 | /723,574,724,725 | | Hiram Johnson | 49.13 | 8 | | |
| | | Jerri Perriro-Stacey F | Rogers | | | | | |
| | 797 | /794,795,796,793 | | Presentation | 49.72 | 9 | | |
| | | Jualean Woods-Mich | ele M | | onia Wells | | | |
| | | | | | | | | |

TRACK TRIVIA

What city has produced the "best all-time 400 relay team." It must be from California or Texas right? Would you believe Denver, Colorado. Their top four ever are Andrea Bush 11.2a, Caryl Smith 11.46, Dana De Van 11.51, and Pamela Green 11.3h.

400 METER RELAY

BOYS

6:08 PM



Corey Ealy and Marcus Robertson, Muir H.S.

Coach Kye Courtney's Hawthorne Cougars have proven to be the best team in the State when the stick is passed correctly. Muit (Pasadena) and Taft (Woodland Hills) are a meter or two back, with Quincy Watts rocketing amazing anchor legs for Taft. Dorsey (LA), Carson, and Crawford (San Diego) seem to be next after the top trio. Lincoln (San Diego), Duarte, Bakersfield, Compton, Morningside (Inglewood), Tokay (Lodi), Independence (San Jose), Manual Arts (LA), and Simi Valley all have the ability to make the State Finals race.

State Meet Record: 40.83 Edison/Fresno (Cowings, Woods, Walker, Wheeler) at Bakersfield 1983.

| 40.64 | Hawthorne at Eagle Rock | 1985 |
|-----------|--------------------------------------|------|
| 40.82 | Hawthorne at Norwalk | 1984 |
| 40.83 | Edison/Fresno-1 | 1983 |
| | (Cowling, Woods, Walker, Wheeler) | |
| 40.86 | Berkeley-1 | 1981 |
| | (McCree, Robinson, Clewis, Murray) | |
| 40.87 | Hawthorne | 1983 |
| | (Young, Thomas, Young, McGee) | |
| 40.92 | Dorsey/Los Angeles | 1981 |
| | (Boles, Williams, Williams, Jackson) | |
| 40.93 | Berkeley-1 | 1984 |
| | (Davis, Henderson, Hunter, Usher) | |
| 40.93 | Muir/Pasadena | 1986 |
| | (Limbrick, Ealy, Eruins, Jeffries) | |
| 40.98 | Berkeley | 1983 |
| | (Davis, Henderson, Hunter, Paulding) | |
| 41.01 | Oakland-1 | 1982 |
| | (Porter, Watson, Williams, Watson) | |
| Hand Tim | ning | |
| (*440 Yar | rds Minus 0.2) | |
| 40.8* | Wilson (San Francisco)-1 | |
| | (Farmer, Whitaker, Kirtman, Walker) | |



REEBOK

| # | NAME | GR | AFFILIATION | PREV. MARK | POS | PLACE | MARK |
|-----|---|--------|---------------------------------|------------------|------|--------|------|
| 933 | /449,930,931,932 | | Quincy | 43.2 | 1 | | |
| | Paul Anaya-Shawn C | onst | on-Mike Walker-Joe | Kempton | | | |
| 851 | /847,848,849,850 | | Tracy | 42.75 | 2 | | |
| 004 | Mike Lewis-Justic Mo | | | | | | |
| 894 | | 9 | Bakersfield | 42.24 | 3 | | |
| 000 | /884,885,886,887 W. Aspinall-R. Copela | nd-E | Dorsey | 41.84 | 4 | | |
| 910 | /908,909,532,72 | iliu-i | Muir | 40.92 | 5 | | |
| 0.0 | Alreas Douglas-Ricky | Ervl | | | | | • |
| 897 | /81,895,82,896 | | Hawthrne | 41.71 | 6 | | |
| | Curtis Conway-Valler | y Yki | | is Hannah | | | |
| 863 | /860,489,861,862 | | Crawford | 42.22 | 7 | | |
| 070 | Brian Jones-Raymon | d Eth | | | - | 3 | |
| 8/9 | /876,496,877,878 Troy Viney-Devon Go | odlo | Tokay | 42.67 | 8 | - | |
| 870 | /866,867,868,869 | ouio | Henry | 43.20 | 9 | | |
| 0,0 | Allen Smith-Richard H | Hill-D | | | 9 | | |
| | | | | Dane | | | |
| 056 | /852,853,854,855 | | Maragu | 43.50 | 1 | | |
| 000 | Jef Chimienti-Dan Osa | anna | Moreau -Rich Laccay-Vince | | ' | | |
| 839 | /835,836,837,838 | aiiiia | | 42.79 | 2 | | |
| 000 | Dethrick Slocum-Don | vc Le | | | - | | |
| 832 | /500,829,830,831 | | Archbishop Mitty | 42.3 | 3 | | |
| | Jeff Sakamoto-Donn E | | | Atkins | | | |
| 891 | /890,48,889,49 | | Reseda | 41.97 | 4 | | |
| 004 | D. Wilson-Mike Wilson | n-Ro | | Armstrong | | | |
| 881 | /61,64,62,880 | | Taft- | 44.00 | - | | |
| | David Flores-Quincy \ | Matte | Woodland Hills | 41.08 | 5 | | |
| 903 | /79,77,76,902 | /vails | Simi Valley | 41.47 | 6 | | |
| 000 | Danny Cross-Kevin H | atche | | | · | | |
| 901 | /898,899,492,900 | | Duarte | 42.05 | 7 | | |
| | Ray Mccle-Anthony P | orer- | Martin Cannady-Tor | ny Saler | | | |
| 846 | /845,111,113,114 | | James Logan | 42.60 | 8 | | |
| 075 | Wallace Henry-Nathai | n Sut | | | | | |
| 8/5 | /871,872,873,874 | too [| Bella Vista | 42.91 Dillord | 9 | | |
| | Mike Mathis-Don Pon | les-L | aryi Johnson-Emie | Dillard | | | |
| - | | | | | | | |
| 844 | /840,841,842,843 | | Monte Vista- | | | | |
| | | | Danville | 43.55 | 1 | | |
| | Wendell Richardson-S | | | -James Mai | | le | |
| 859 | /415,688,857,858 | | Acalanes | 42.83 | 2 | | |
| 016 | Shanil Goodlow-Dan Brian Flewellen | Earis | - IIm Green-Chris Bi Riordan | | 2 | | |
| | /166,911,912,913 | | Independence | 42.5 42.00 | 3 | | |
| 314 | John Montgomery-He | | | | 8.00 | Kelvev | - |
| 907 | /103,904,905,906 | 0.0. | Morningside | 41.29 | 5 | | |
| | Eric Frazier-Michael F | hillip | | | | | |
| 883 | /882,58,59,56 | | Carson | 41.35 | 6 | | |
| 000 | Charles Varrie-Duni G | | | | _ | | |
| 828 | /824,825,826,827 | | Castlemont | 42.03 | 7 | | |
| 924 | Torronzo Paden-Ange | eio Si | | | | | |
| 034 | /17,20,689,833 Billy Wright-Derrick R | ichie | Edison-Fresno | 42.60 | 8 | | |
| 856 | 317,97,99,864 | | Poway | 42.85 | 9 | | |
| 500 | John Ashworth-Doug | | | | , | | |
| | | 2. | | , | | | |

TRACK TRIVIA

If states could put together their all-time best 400 relay teams who would win? Probably Texas. Making their team with their time and all-time ranking in parentheses are: Roy Martin (10.18-3rd), Joe De Loach (10:21-4th), Johnny 'Lam" Jones (10:23-5th) and Tony Jones (10:31-10th)



REEBOK

| # | | | | PREV. | | | |
|--|--|--|--|---|--|---|---|
| # | NAME | GR | AFFILIATION | MARK | POS | PLACE | MARK |
| 656 | Laurie Andeen | 11 | Menlo Atherton | 5:02.6 | 1 | | |
| 517 | Tonya Russell | 11 | Taft | 5:12.14 | 2 | | |
| 648 | Dee Dee Coate | 12 | Vacaville | 5:14.9 | 3 | | |
| 650 | Maria Ravazza | 12 | Avalanes | 5:05.24 | 4 | | |
| 475 | Karen Karcher | 11 | Ramona | 5:11.62 | 5 | | |
| 654 | Audrey Maynor | 9 | Garces | 5:18.08 | 6 | | |
| 658 | Melissa Sutton | 12 | Newbury park | 4:55.21 | 7 | | |
| 655 | Mary Mendora | 12 | Presentation | 4:52.1 | 8 | | |
| 649 | Debra Binnall | 12 | El Cerrito | 5:05.88 | 9 | | |
| 471 | Kara Olsen | 12 | San Pedro | 5:04.53 | 10 | | |
| 472 | Sandra Rodriguez | 12 | Wilson | 5:09.87 | 11 | | |
| 659 | Kathy Karpel | | Ocean View | 4:54.16 | 12 | | |
| 663 | Kira Jorgensen | 10 | Vista | 5:00.90 | 13 | | |
| | | | | | | | |
| | | | | | | | |
| 657 | Beth Bartholomew | 9 | Fremont- | | | | |
| 657 | Beth Bartholomew | 9 | Fremont- Sunnyvale | 4:5.6 | 1 | | |
| 657 653 | Beth Bartholomew Mary martinez | 9 | | | 1 2 | | |
| | | | Sunnyvale | | | | |
| 653 | Mary martinez | 9 | Sunnyvale Foothill Bakersfield | 5:11.50 | 2 | = | |
| 653 662 | Mary martinez Denise McFayden | 9 | Sunnyvale Foothill Bakersfield Mira Mesa | 5:11.50 5:13.42 | 2 | | |
| 653 662 651 | Mary martinez Denise McFayden Peewee Lemus | 9 12 12 | Sunnyvale Foothill Bakersfield Mira Mesa Montgomery | 5:11.50 5:13.42 5:04.41 | 2 3 4 | | |
| 653 662 651 469 | Mary martinez Denise McFayden Peewee Lemus Beverly Woo | 9 12 12 12 | Sunnyvale Foothill Bakersfield Mira Mesa Montgomery Skyline | 5:11.50 5:13.42 5:04.41 5:32.28 | 2 3 4 5 | | |
| 653 662 651 469 660 | Mary martinez Denise McFayden Peewee Lemus Beverly Woo Tracey Williams | 9 12 12 12 | Sunnyvale Foothill Bakersfield Mira Mesa Montgomery Skyline Mt. View | 5:11.50 5:13.42 5:04.41 5:32.28 4:53.01 | 2 3 4 5 6 | | |
| 653 662 651 469 660 443 | Mary martinez Denise McFayden Peewee Lemus Beverly Woo Tracey Williams Beki Collins | 9 12 12 12 11 | Sunnyvale Foothill Bakersfield Mira Mesa Montgomery Skyline Mt. View West Valley | 5:11.50 5:13.42 5:04.41 5:32.28 4:53.01 5:08.6 | 2 3 4 5 6 7 | | |
| 653 662 651 469 660 443 647 | Mary martinez Denise McFayden Peewee Lemus Beverly Woo Tracey Williams Beki Collins Malenie Hiatt | 9 12 12 12 11 | Sunnyvale Foothill Bakersfield Mira Mesa Montgomery Skyline Mt. View West Valley Davis-Davis | 5:11.50 5:13.42 5:04.41 5:32.28 4:53.01 5:08.6 5:06.9 | 2 3 4 5 6 7 8 | | |
| 653 662 651 469 660 443 647 665 | Mary martinez Denise McFayden Peewee Lemus Beverly Woo Tracey Williams Beki Collins Malenie Hiatt Wanda Bailey | 9 12 12 12 11 11 | Sunnyvale Foothill Bakersfield Mira Mesa Montgomery Skyline Mt. View West Valley Davis-Davis Fairfield | 5:11.50 5:13.42 5:04.41 5:32.28 4:53.01 5:08.6 5:06.9 5:21.4 | 2 3 4 5 6 7 8 | | |
| 653 662 651 469 660 443 647 665 473 | Mary martinez Denise McFayden Peewee Lemus Beverly Woo Tracey Williams Beki Collins Malenie Hiatt Wanda Bailey Georgia McClean | 9 12 12 12 11 11 12 11 1 | Sunnyvale Foothill Bakersfield Mira Mesa Montgomery Skyline Mt. View West Valley Davis-Davis Fairfield Belmont | 5:11.50 5:13.42 5:04.41 5:32.28 4:53.01 5:08.6 5:06.9 5:21.4 5:10.28 | 2 3 4 5 6 7 8 9 | | |
| 653 662 651 469 660 443 647 665 473 481 | Mary martinez Denise McFayden Peewee Lemus Beverly Woo Tracey Williams Beki Collins Malenie Hiatt Wanda Bailey Georgia McClean Brigid Freyne | 9 12 12 12 11 11 11 11 | Sunnyvale Foothill Bakersfield Mira Mesa Montgomery Skyline Mt. View West Valley Davis-Davis Fairfield Belmont Poly-Riverside | 5:11.50 5:13.42 5:04.41 5:32.28 4:53.01 5:08.6 5:06.9 5:21.4 5:10.28 4:55.32 | 2 3 4 5 6 7 8 9 10 | | |
| | 648 650 475 654 658 655 649 471 472 659 | 648 Dee Dee Coate 650 Maria Ravazza 475 Karen Karcher 654 Audrey Maynor 658 Melissa Sutton 655 Mary Mendora 649 Debra Binnall 471 Kara Olsen 472 Sandra Rodriguez 659 Kathy Karpel | 648 Dee Dee Coate 12 650 Maria Ravazza 12 475 Karen Karcher 11 654 Audrey Maynor 9 658 Melissa Sutton 12 655 Mary Mendora 12 649 Debra Binnall 12 471 Kara Olsen 12 472 Sandra Rodriguez 12 659 Kathy Karpel | 648 Dee Dee Coate 650 Maria Ravazza 12 Avalanes 475 Karen Karcher 11 Ramona 654 Audrey Maynor 9 Garces 658 Melissa Sutton 12 Newbury park 655 Mary Mendora 12 Presentation 649 Debra Binnall 12 El Cerrito 471 Kara Olsen 12 San Pedro 472 Sandra Rodriguez 13 Vacaville 14 Ramona 15 Garces 16 Remona 16 Presentation 17 El Cerrito 18 San Pedro 19 Vilson 19 Ocean View | 648 Dee Dee Coate 12 Vacaville 5:14.9 650 Maria Ravazza 12 Avalanes 5:05.24 475 Karen Karcher 11 Ramona 5:11.62 654 Audrey Maynor 9 Garces 5:18.08 658 Melissa Sutton 12 Newbury park 4:55.21 655 Mary Mendora 12 Presentation 4:52.1 649 Debra Binnall 12 El Cerrito 5:05.88 471 Kara Olsen 12 San Pedro 5:04.53 472 Sandra Rodriguez 12 Wilson 5:09.87 659 Kathy Karpel Ocean View 4:54.16 | 648 Dee Dee Coate 12 Vacaville 5:14.9 3 650 Maria Ravazza 12 Avalanes 5:05.24 4 475 Karen Karcher 11 Ramona 5:11.62 5 654 Audrey Maynor 9 Garces 5:18.08 6 658 Melissa Sutton 12 Newbury park 4:55.21 7 655 Mary Mendora 12 Presentation 4:52.1 8 649 Debra Binnall 12 El Cerrito 5:05.88 9 471 Kara Olsen 12 San Pedro 5:04.53 10 472 Sandra Rodriguez 12 Wilson 5:09.87 11 659 Kathy Karpel Ocean View 4:54.16 12 | 648 Dee Dee Coate 12 Vacaville 5:14.9 3 650 Maria Ravazza 12 Avalanes 5:05.24 4 475 Karen Karcher 11 Ramona 5:11.62 5 654 Audrey Maynor 9 Garces 5:18.08 6 658 Melissa Sutton 12 Newbury park 4:55.21 7 655 Mary Mendora 12 Presentation 4:52.1 8 649 Debra Binnall 12 El Cerrito 5:05.88 9 471 Kara Olsen 12 San Pedro 5:04.53 10 472 Sandra Rodriguez 12 Wilson 5:09.87 11 659 Kathy Karpel Ocean View 4:54.16 12 |

TRACK TRIVIA

Polly Plummer of University in Irvine is often rated as the best prep ever. Besides her still standing national record she also won three consecutive state titles. However number one may be Eileen Claugus of Rio Americano in Sacramento. She ran 4:38.9c on a dirt track back in 1973, when there were no prep teams for girls. That mark stood for nine years as the national record.

14

1600 METER RUN GIRLS 6:15 PM



Tracy Williams, Mountain View H.S.


Kira Jorgensen, a soph at Vista, destroyed the State's best in a 4:51.03 (1600 meter) and 10:24.23 (3200m) mid-April Arcadia Invitational double that earned her "Athlete of the Meet" honors with those nation-leading times as of mid-april. Mary Mendoza (Presentation, San Jose) had an amazing early May triple in the distances of 2:15.7 (800m), 4:55.9 (Mile), and 10:30.6 (2 Mile). Mary was third in last year's State 3200. Robbyn Bryant (Hesperia) was fifth in this Meet in 1986 at 1600 meters with a 4:49.60 best. Rayna Cervantes (Montebello) (4:55.42) and Kathy Karpel (Ocean View, Huntington Beach) (4:56.93) showed promise at the Arcadia meet. Melanie Hiatt (Davis), Kara Olson (San Pedro), Nicole Nugent (Torrey Pines, Encinitas), Beth Bartholomew (Sunnyvale, Fremont), and Ashley Black (Palos Verdes) have all raced well in Invitationals.

State Meet Record: 4:39.92 Polly Plumer (University, Irvine) at Sacramento 1982. Frosh: 4:40.2* Mary Decker (Portola JHS. Orange) 1973. Soph: 4:46.0* Linda Goen (North, Bakersfield) 1977. Junior: 4:40.0* Vickie Cook (Alemany, Mission Hills) 1981. Senior: 4:33.44* Polly Plumer (University, Irvine) 1982.

| 4:33.44* | Polly Plumer (University, Irvine)-3 | 1982 |
|----------|--------------------------------------|------|
| 4:38.9* | Eileen Claugus (Rio Amer, Sacto) | 1973 |
| 4:40.0* | Vickie Cook (Alemany, We HIs) | 1981 |
| 4:40.2* | Mary Decker (Orange) | 1973 |
| 4:42.77 | Darcy Arreola (Grossmont, La Mesa)-1 | 1986 |
| 4:43.15* | Cheri Williams (Livermore)-1 | 1978 |
| 4:43.90 | Paula Bresnan (Kennedy, Grn Hls) | 1983 |
| 4:44.47 | Denise Ball (Newbury Park) | 1982 |
| 4:44.6* | Linda Goen (North, Bakersfield)-2 | 1979 |
| 4:44.76 | Tracy Weber (Lynbrook, San Jose) | 1981 |
| | | |

BOYS

6:25 PM



Scott Robinson, Bellarmine Prep H.S.

Scott Robinson (Bellarmine, San Jose) handled the State's best quite handily in a 4:10.80 Arcadia win, then handled the best up North at Jenner the next weekend over 1500 Meters. Raul Serratos (Moreno Valley) was 6th in this meet last year and is the best from Southern California (he was 4:12.00 at Arcadia). Where Paul Thomas (Jesuit, Sacramento) will end up could be interesting, as he had an amazing 4:12.24 (mile) and 9:01.76 (2 mile) double in March's pathmark National High School Indoor Championships. Haissam Sabra (Ocean View, Huntington Beach), Jason Lienau (Clovis), and Jason Martin (Fallbrook) have consistently placed high in Spring Invitationals, each with sub-4:14.0 bests from those competitions.

State Meet Record: 4:05.4y Mark Schilling (Garden Grove) at Oroville 1972. Frosh: 4:15.4* Harry Nicholas (Reedley) 1968. Soph: 4:07.3* Jim Arriola (Gahr/Cerritos) 1974. Junior: 4:02.4* Curtis Beck (Santa Monica) 1972. Senior: 3:57.6* Tim Danielson (Chula Vista) 1966.

| Tim Danielson (Chula Vista)-2 at San Diego | 1966 |
|--|---|
| Rich Kimball (DeLaSalle/Concord)-1 | 1974 |
| Curtis Beck (Santa Monica) | 1972 |
| Paul Medvin (University/LA)-2 | 1979 |
| Mark Schilling (Garden Grove)-1 | 1972 |
| Terry Cotton (Valley/El Cajon) | 1972 |
| Mark Mastalir (Jesuit, Carmichael)-1 | 1986 |
| Pedro Reyes (Jesuit, Carmichael) | 1980 |
| Eric Mastalir (Jesuit, Carmichael) | 1986 |
| Steve Whitcomb (Helix/La Mesa) | 1979 |
| | Rich Kimball (DeLaSalle/Concord)-1 Curtis Beck (Santa Monica) Paul Medvin (University/LA)-2 Mark Schilling (Garden Grove)-1 Terry Cotton (Valley/El Cajon) Mark Mastalir (Jesuit, Carmichael)-1 Pedro Reyes (Jesuit, Carmichael) Eric Mastalir (Jesuit, Carmichael) |



677 Jeff Rachal

672 John Smith

459 Kevin Munoz

687 Sabra Haissani



| | | | Ī | ' | | | | | |
|---|-----|----------------|----|-----------------|---------|-----|-------|------|---|
| | | | | | PREV. | | | | (|
| | # | NAME | GR | AFFILIATION | MARK | POS | PLACE | MARK | |
| | 681 | Jorge Castro | 12 | Ramona | 4:17.12 | 1 | | | |
| | 680 | Jason Martin | 12 | Fallbrook | 4:16.06 | 2 | | | |
| | 670 | Parker Kelly | 12 | Serra-San Mateo | 4:24.2 | 3 | | | |
| | 605 | Paul Thomas | 12 | Jesuit | 4:13.9 | 4 | | | |
| | 666 | Dale Vinski | 12 | Roosevelt-LA | 4:18.77 | 5 | | | |
| | 674 | Alex Dasilva | 12 | El Cerrito | 4:15.79 | 6 | | | |
| | 683 | Raul Serratos | 12 | Moreno Valley | 4:11.41 | 7 | | | |
| | 675 | Chris Bray | 12 | Nevada Union | 4:16.1 | 8 | | | |
| | 668 | Sven Haus | 12 | Birmingham | 4:14.67 | 9 | | | |
| | 685 | Bret Kimple | | Carpinteria | 4:14.19 | 10 | | | |
| | 679 | Max Guardiola | 10 | Tulare | 4:21.44 | 11 | | | |
| | 678 | Lason Lienau | 12 | Clovis | 4:16.64 | 12 | | | |
| | 676 | Kevin Blazona | 12 | Casa Roble | 4:17.5 | 13 | | | |
| , | | | | | | | | | |
| | 686 | Kurt DePfyffer | 12 | Laguna Beach | 4:13.87 | 1 | | | |
| | 671 | Scott Robinson | 12 | Bellarmine | 4:14.4 | 2 | | | |
| | 673 | Chris Burger | 12 | Berkeley | 4:17.35 | 3 | | | |
| | 619 | Tefere Gebre | 12 | Belmont | 4:15.93 | 4 | | | |
| | 545 | Dan Gabor | 12 | Amador Valley- | | | | | |
| | | | | Pleasanton | 4:16.20 | 5 | | | |
| | 609 | Sean Redfield | 12 | Skyline | 4:34.22 | 6 | | | 1 |
| | 669 | Matt Weaver | 12 | Aptos | 4:25.3 | 7 | | | |
| | 682 | Andy Davis | 12 | Henry | 4:17.12 | 8 | | | |
| | 684 | Robert Pena | 12 | Buena | 4:14.53 | 9 | | | |
| | 667 | Robert Ortiz | 12 | Venice | 4:20.12 | 10 | | | |

4:15.87

4:13.50

4:16.27

4:19.2

TRACK TRIVIA

12 Golden West

12 Miramonte

Lassen

Ocean View

One only has to look at the calendar to appreciate Jim Ryun's greatness. His national prep mark was set in 1965 and has never been approached. Only two others in prep history have ever run a sub-four minute mile. They were Tim Danielson of Chula Vista (Ca.) 3:59.4 and Marty Ligouri of Essex Catholic (N.J.) in 3:59.8. There have been seven prep sub-fours and six have been run in California.

| # | NAME | GR | AFFILIATION | PREV. MARK | POS | PLACE | MARK |
|-----|--------------------|----|-------------------|---------------|-----|-------|------|
| 424 | Natalie Masson | 12 | Narbonne | 14.98 | 1 | | |
| 432 | Dee Balch | 12 | Rwedwood-Visalia | 14.62 | 2 | | |
| 218 | LaShawn Simmons | 12 | El Monte | 14.33 | 3 | | |
| 153 | Lori Finnerty | 12 | Piedmont Hills | 14.01 | 4 | | |
| 135 | Janenne Vickers | 12 | Pomona | 13.40 | 5 | | |
| 142 | Laurie Smith | 12 | Valley-Sacramento | 13.94 | 6 | | |
| 431 | Shiana Mosby | 12 | Alta Loma | 14.25 | 7 | | |
| 433 | Kim Lassair | 12 | Northgate | 14.57 | 8 | | |
| 433 | Jackie Foreman | 9 | Locke | 14.96 | 9 | | |
| | | | | | | | |
| 436 | Rocky Wingert | | Yreka | 15.1 | 1 | | |
| 434 | Felicia Harris | 12 | San Lorenzo | 14.71 | 2 | | |
| 146 | Michelle Decoux | 11 | Bishop O'Dowd- | | | | |
| | | | Oakland | 14.33 | 3 | | |
| 131 | Laura Ainsworth | 12 | Fremont-LA | 14.10 | 4 | | |
| 430 | Effie Daetez | | Leight | 13.63 | 5 | | |
| 138 | Doris Williams | 12 | Poly-Riverside | 13.83 | 6 | | |
| 203 | Angie Evans | 12 | Vanden | 14.20 | 7 | _ | |
| 429 | Darla Vaughn | 12 | Mira Mesa | 14.44 | 8 | | |
| 435 | Nikki Hunziker | 11 | Antioch | 14.94 | 9 | | |
| | | | | | | | |
| 427 | Bobbette Crosse | 12 | McAteer | 16.33 | 1 | _ | |
| 132 | Odessia Dorsey | 12 | Dorsey | 14.72 | 2 | | |
| 127 | Michelle Outlaw | 12 | Lincoln-San Diego | 14.40 | 3 | - | |
| 147 | Kim Young | 10 | Madera | 14.15 | 4 | | |
| 426 | Staci Leach | 12 | Thousand Oaks | 13.73 | 5 | - | |
| 425 | LaShawn McBride | 12 | Long Beach Poly | 13.80 | 6 | | |
| 145 | Gina Albanese | 12 | Branham | 14.16 | 7 | | |
| 141 | Chrishelle Johnson | 12 | Stagg | 14.42 | 8 | | |

TRACK TRIVIA

Bishop's

14.84

428 Ungela Brockman

The national record for the 30" hurdles is held by Yolanda Johnson of Denver, Colorado. Her best time is 13.06a. However that mark actually pales in comparison to the 33" record. That standard is held by Candy Young of Beaver Falls, Pennsylvania. She set her mark of 12.95 back in 1979.

16

100 METER LOW HURDLES/GIRLS

6:35 PM



LaShawn McBride, Long Beach Poly H.S.

The country's best will meet here. Janeene Vickers (Pomona) is the defending State Champion, the nation's number one returnee in the event at 13.47, and showed well in early May after being held back for a month with injury. In Vickers' midseason absence, State Meet runnerup LaShawn Simmons (El Monte) raced to an undefeated pre-sectional schedule, having a 13.78 best from Arcadia, Effie Daetz (Leigh, San Jose) is the best from up North. LaShawn McBride (Poly, Long Beach), sixth at State in 1986, has looked strong. Staci Leach (Thousand Oaks), Doris Williams (Riverside Poly), and Laurie Smith (Valley, Sacramento) have looked very good during the Invitational season. 1986 State Finalists Kristen Edwards (South Pasadena), fifth, Michelle DeCoux (Bishop O'Dowd, Oakland), seventh, along with Lori Finnerty (Piedmont Hills, San Jose).

State Meet Record: 13.41 Gail Devers (Sweetwater, National City) at Los Angeles 1984. Frosh: 14.10 Yvette Bates (Berkeley) 1981. Soph: 13.74 Yvette Bates (Berkeley) 1982. Junior: 13.47 Janeen Vickers (Pomona) 1986.Senior: 13.41 Gail Devers (Sweetwater, National City) 1984.

| | vickers (Follona) 1500.00mgr. 10.41 G | un Develo |
|-----------|--|-----------|
| (Sweetw. | ater, National City) 1984. | |
| 13.41 | Gail Devers (Sweetwater, Nat'l City)-1 | 1984 |
| 13.47 | Janeene Vickers (Pomona)-1 | 1986 |
| 13.49 | Chewaukii Knighten, (Locke, L.A.)-1 | 1984 |
| 13.59 | Wendy Brown (Woodside) | 1984 |
| 13.65 | Carrie Franklin (Muir, Pasadena) | 1985 |
| 13.71 | Marlene Harmon (Thousand Oaks) | 1980 |
| 13.71 | Sherifa Sanders (Berkeley)-1 | 1981 |
| 13.74 | Yvette Bates (Berkeley) | 1982 |
| 13.75* | Kris Costello (Lynbrook, San Jose)-2 | 1978 |
| 13.76 | Lana Cantrell (Muir, Pasadena)-1 | 1985 |
| Hand Tim | ning: | |
| /+ 33 inc | h hurdlee) | |

1980

Judy Young (Berkeley)-1

Lorna Tinney (Oceanside)



Albert Pride, Grant H.S.

Last year's runner-up in the State Meet, Albert Pride of Grant in Sacramento, and third place finisher, Dana Hall (Ganesha, Pomona) will battle here. Hall is undfeated this Spring with big Invitational wins at Arcadia (14.09) and Mt. SAC. Pride was 6th at Arcadia in one of his first meets of the season. Ron Copeland (Dorsey, LA) has had a solid season, a Jenner Invitational win and high placings in Southern Invitationals. Shelton Boynkin (San Fernando), Doug Connor (St. Mary's, Berkeley), Craig Gilbert (Overfelt, San Jose), Tom Perry (Lemoore) and John Montgomery (Independence, San Jose) also have impressive credentials and should battle for spots in the top five in the finals.

State Meet Record: 13.41 Steve Kerho, Mission Viejo at Sacramento 1982. Soph: 14.98* Ronnie McCoy (Edison/Fresno) 1979. Junior: 13.69* Phillip Johnson (Gardena) 1977. Senior: 13.41 Steve Kerho, Mission Viejo 1982.

| 13.41 | Steve Kerho (Mission Viejo)-1 | 1982 |
|------------|-------------------------------------|------|
| 13.67* | Phillip Johnson (Gardena)-1 | 1978 |
| 13.67 | David Ashford (West Covina)-1 | 1981 |
| 13.73 | Don Ward (St. Mary's/Berkeley)-1 | 1980 |
| 13.79 | Henry Andrade (Hiram Johnson/Sacto) | 1980 |
| 13.79 | Troy Weaver (Edgewood/Covina) | 1982 |
| 13.80 | Ron Brown (Bishop Amat/La Puente) | 1982 |
| 13.81* | Ken Margerum (Fountain Valley) | 1977 |
| 13.85 | Ronnie McCoy (Edison/Fresno) | 1981 |
| 13.87* | Milan Stewart (West Covina)-1 | 1978 |
| Hand Timir | ng: | |
| 13.2y | Dedy Cooper (Harry Ells/Richmond) | 1975 |
| 13.3y | Robert Gaines (Kennedy/Richmond)-1 | 1975 |
| 13.3y | Jon Peterson (Saddleback/Santa Ana) | 1975 |
| 13.3y | Phillip Johnson (Gardena)-1 | 1978 |
| 13.5y | Ken Margerum (Fountain Valley) | 1977 |

(*120 Yards Plus 0.03)

CIF



REEBOK

| | | | | | | | | 1 |
|-----|----------------------|----|---------------------|---------------|------|-------|------|---|
| # | NAME | GR | AFFILIATION | PREV. MARK | POS | PLACE | MARK | |
| 173 | John Petros | 12 | San Marcos- | | . 00 | LAGE | ···· | |
| 170 | domini cuos | 12 | San Marcos | 14.96 | 1 | | | |
| 594 | Diatori Gildersleeve | 11 | Grant-Sacramento | 14.61 | 2 | | | |
| | Ron Cason | 12 | Buena | 14.45 | 3 | | | |
| 593 | Elliott Beverly | 12 | Oakland | 14.26 | 4 | | | |
| | Shelton Boykin | 12 | San Fernando | 13.84 | 5 | | | |
| 167 | Albert Pride | 12 | Grant-Sacramento | 14.11 | 6 | | | |
| 160 | Yki Vallery | 12 | Hawthorne | 14.43 | 7 | | | |
| 590 | Teddy Yu | 12 | Birmingham | 14.61 | 8 | | | |
| | Fred Saria | 12 | Mira Mesa | 14.87 | 9 | | | |
| 307 | ried Salia | 12 | IVIII a IVIESa | 14.07 | 9 | | | |
| 448 | Andy Connor | | Yreka | 15.0 | 1 | | | |
| 598 | Darrell Thompson | 11 | Cerritos | 14.66 | 2 | | | |
| 591 | Mike Lodden | 12 | Bellarmine | 14.50 | 3 | | | |
| 171 | Doug Conner | 12 | St. Mary's-Berkeley | 14.30 | 4 | | | |
| 159 | Dana Hall | 12 | Ganesha | 13.84 | 5 | | | |
| 166 | John Montgomery | 11 | Independence | 14.09 | 7 | | | |
| 596 | Jesse Quintana | 12 | Selma | 14.43 | 7 | | | |
| 394 | Dimitri Ghuys | 12 | Kingsburg | 14.58 | 8 | | | |
| 588 | Charles Patterson | 12 | Lincoln-San Diego | 14.74 | 9 | | | |
| | | | | | | | | 1 |
| 126 | Tim Estes | 11 | Fort Bragg | 15.03 | 1 | | | |
| 111 | Nathan Sutton | | James Logan | 14.67 | 2 | | | |
| 595 | Richard Terwilliger | 12 | Oakmont | 14.50 | 3 | | | |
| 592 | Craig Gilbert | 12 | Overfelt | 14.32 | 4 | | | |
| 155 | Ronald Copeland | 11 | Dorsey | 13.88 | 5 | | | |
| 161 | Mark Crear | 12 | Rowland | 14.07 | 6 | | | |
| 329 | MacArthur | | | | | | | |
| | Anderson | 12 | Bakersfield | 14.32 | 7 | | | |
| 589 | Darryl Lockett | 12 | Dorsey | 14.55 | 8 | | | |
| 170 | Mark D'Ambra | 12 | Granada | 14.70 | 9 | | | |
| | | | | | | | | |

TRACK TRIVIA

The 1960 state meet was won by Robert Bonds of Polytechnic in Riverside with a time of 13.9. If you don't recognize the name right away it might be the first name that is throwing you. Robert Bonds is better known as Bobby Bonds. Yes the same Bobby Bonds who played for the Giants, Angels, Yankees...





| | | | | PREV. | | | |
|-------|---------------------|------|----------------------|--------|-----|-------|------|
| # | NAME | GR | AFFILIATION | MARK | POS | PLACE | MARK |
| 631 | Marian Coote | 11 | San Domenico | 58.33 | 1 | | |
| 641 | Kim Toney | 10 | Atascadero | 57.52 | 2 | | |
| 630 | Tanya Dooley | 9 | Bret Harte | 5705 | 3 | | |
| 627 | Roslyn Mack | 10 | St. Francis-Mt. View | w 56.3 | 4 | | |
| 646 | Angela Rolfe | 10 | Dorsey | 53.81 | 5 | | |
| 636 | Bernatha Whitmore | 11 | Compton | 56.11 | 6 | | |
| 149 | Kathi Roldan | 10 | Mt. Whitney | 56.99 | 7 | | |
| 629D' | Angela Smith 12 | 2 Va | alley-Sacramento 5 | 7.46 | 8 | | |
| 625 | Tarsha Handy | 11 | Piedmont Hills | 58.2 | 9 | — | |
| | 701 | | | | | | |
| 640 | Yasmin Daher | 9 | Castle Park | 58.82 | 1 | | |
| 639 | Adienna Thomas | 12 | Hawthorne | 57.53 | 2 | | _ |
| 633 | Beth Kilmer | 12 | Acalanes | 57.08 | 3 | | |
| 444 | Rosie Williams | | East Nicolaus | 56.4 | 4 | | |
| 637 | Crystal Irving | 11 | Long Beach Poly | 54.45 | 5 | | |
| 512 | Kimberly McAllister | 10 | Locke | 55.89 | 6 | | |
| 144 | Wendi Simmons | 12 | Santa Rosa | 56.86 | 7 | | |
| 628 | Stephani Sampo | 11 | Davis-Davis | 57.44 | 8 | | |
| 632 | Kim Rhodes | 12 | Bishop O'Dowd- | | | | |
| | | | Oakland | 58.09 | 9 | | |
| 635 | Vivian Banks | 12 | Skyline | 59.45 | 1 | | |
| 225 | Edwina Ammonds | 10 | Roosevelt-Fresno | 57.61 | 2 | | |
| 642 | Shani Freeman | 9 | Crawford | 57.09 | 3 | | |
| 643 | Yolanda Fitch | 12 | Morse | 56.64 | 4 | | |
| 645 | Debra Hamilton | 10 | Locke | 55.73 | 5 | | |
| 638 | Simone Cain | 11 | Hueneme | 55.87 | 6 | | |
| 644 | Socorro Vazquez | 12 | South Gate | 56.71 | 7 | | |
| 626 | Andreen Alvarenga | 11 | Archbishop Mitty | 57.1 | 8 | | |
| 634 | Sheila Willams | 12 | Immanuel | 57.95 | 9 | | |

TRACK TRIVIA


The event belongs to Denean and Sherri Howard. Besides winning state titles in this and in the 4x400 relay they dominate the state and national all-time lists. The top six marks in state history and six of the top ten all-time belong to them.

18

400 METER DASH

GIRLS

6:50 PM



Keesha Adams, Hawthorne H.S.

Age group star Angela Rolfe (Dorsey, Los Angeles), a sophomore, has emerged on the interscholastic scene in a big way, running what was, at the time, a nation-leading 53.68 in winning at the Mt. SAC Invitational. Ronda Brooks (Oakland) is as talented as anyone in the State, and if she competes here, she will be a threat to win.

High placers in this affair from 1986, runner-up Crystal Irving (Poly, Long Beach), third placer Roslyn Mack (St. Francis, Mountain View), and Andreen Alvarenga (Mitty, San Jose), fifth, are very talented and will not give up without a fight. Rosie Williams (East Nicolaus, Trowbridge) may move up to this event for Championship competition.

State Meet Record: 52.39 Denean Howard (Kennedy, Granada Hills) at Sacramento 1982. Frosh: 53.76 Leslie Maxie (Mills, Millbrae) 1982. Soph: 51.70 Denean Howard (Kennedy, Granada Hills) 1980. Junior: 51.09Sherri Howard (San Gorgonio, San Bernardino) 1979. Senior: 50.87 Denean Howard (Kennedy, Granada Hills) 1982.

| 50.87 | Denean Howard (Kennedy, Gran Hills)-2 | 1982 |
|-----------|---------------------------------------|------|
| 51.09 | Sheri Howard (San Gorgonio, SB)-1 | 1979 |
| 51.91 | Mable Fergerson (Ganesha, Pomona) | 1972 |
| 52.17 | Chewaukii Knighton (Locke, LA)-2 | 1985 |
| 52.25 | Janeene Vickers (Pomona) | 1986 |
| 52.83 | Leslie Maxie (Mills, Millbrae)-1 | 1984 |
| 53.10 | Linnetta Wilson(Muir, Pasadena) | 1985 |
| 53.12 | Freida Cobbs (Berkeley) | 1978 |
| 53.13* | Charlette Cooke (?, Los Angeles) | 1966 |
| 53.20 | Paulette Bialock (Compton) | 1984 |
| hand Timi | ng (*440 yards minus .03): | |
| 51.8* | Kathy Hammond (Sacramento) | 1969 |



Travis Hanna, Hawthorne H.S.

Steve Lewis (American, Fremont) is the defending champion. He is undefeated outdoors and blasted the State's top field in a 46.70 Arciadia win. Paul Peters (Santa Ana Valley) was a big Mt. SAC Invitational winner at 47.34, with Travis Hanna (Hawthorne), the anchor runner for the Cougar's fourth consecutive State 4 x 400m relay championship team in 1986 as a soph, the other outside threat to Lewis. Maurice Horton (Edison, Fresno), Reggie Johnson (Compton), Sean Cumby (Logan, Union City), Patrick Rowe (Lincoln, San Diego), Darren Bernard (Thousand Oaks), Robert Myles (North Monterey County, Castroville), Steve Provenzano (Arcadia), Ron Coleman (Manual Arts, L.A), Ron Brown (Johnson, Sacramento), and Ralph Blanks (Royal, Simi) all had bests up through early May between 48.05 and 48.55.

State Meet Record: 46.38 Fabian Cooper, Washington (Los Angeles) at Sacramento 1982. Frosh: 48.56 Henry Thomas (Hawthorne) 1982. Soph: Fabian Cooper (Washington/LA) 1980. Junior: 45.82 Henry Thomas (Hawthorne) 1984. Senior: 45.09 Henry Thomas (Hawthorne) 1985.

| 45.09 | Henry Thomas (Hawthorne) | 1985 | |
|------------|---------------------------------------|------|--|
| 45.51 | Bill Green (Cubberley/Palo Alto)-1 | 1979 | |
| 45.76 | Danny Everett (Fairfax/LA) | 1985 | |
| 46.04 | Chip Rish (Marina/Huntington Beach)-2 | 1985 | |
| 46.34* | James Sanford (Pasadena)-1 | 1977 | |
| 46.38 | Fabian Cooper (Los Angeles)-1 | 1982 | |
| 46.50 | Steve Lewis (American, Fremont)-1 | 1986 | |
| 46.57* | Dave Timmons (Oakland)-1 | 1981 | |
| 46.67* | Rod Bethany (Fontana) | 1978 | |
| Hand Timin | g (* 440 Yards Minus 0.3): | | |
| 45.7 | Chip Rish (Marina/HuntingtonBch)-2 | 1985 | |
| 45.8* | Ulis Williams (Compton)-2 | 1961 | |
| 46.3* | Larance Jones (Lemoore)-1 | 1969 | |
| | | | |

(*440 Yards Minus 0.26)

CIF



REEBOK

| | # | NAME | GR | AFFILIATION | PREV. MARK | POS | PLACE | MARK |
|---|-----|-------------------|----|----------------------|---------------|-----|-------|------|
| | 98 | Marcus Wesley | | Poway | 49.58 | 1 | | |
| | 693 | Haile Clay | 12 | Gunn | 49.06 | 2 | | |
| | 539 | Mark Dunzo | 12 | Los Angeles | 48.63 | 3 | | |
| | 700 | Steve Rovenzano | 12 | Arcadia | 48.29 | 4 | | |
| | 499 | Steve Lewis | 12 | American-Fremont | 47.08 | 5 | | |
| | 327 | Frank Jones | 11 | Hoover | 48.26 | 6 | | |
| | 694 | Robert Myles | 12 | North Monterey | | | | |
| | | | | County | 48.62 | 7 | | |
| | 501 | James Shipp | 12 | Silver Creek | 48.96 | 8 | | |
| | 692 | Paul Castle | 11 | Balboa | 49.58 | 9 | | |
| ٠ | 24 | Alex Mayberry | 12 | Bakersfield-East | 49.88 | 1 | | |
| | 691 | Jesse Casey | 12 | Downey | 49.09 | 2 | | |
| | 696 | Derick Vaughn | 12 | Venice | 48.68 | 3 | | |
| | 699 | Bill Thurmond | 12 | Saddleback | 48.41 | 4 | | |
| | 84 | Travis Hannah | | Hawthorne | 47.80 | 5 | | |
| | 114 | Sean Cumby | | James Logan | 48.25 | 6 | | |
| | 109 | Shawn Hanna | 12 | Santa Rosa | 48.56 | 7 | | |
| | 89 | Michael Stevenson | 11 | Morse | 48.87 | 8 | | |
| | 688 | Dan Earls | 11 | Acalanes | 49.53 | 9 | | |
| | 99 | Dustin Seale | | Poway | 50.00 | 1 | | |
| | 690 | Chris Price | 12 | St. Patricks | 49.14 | 2 | | |
| | 458 | Clint Terkiloson | 12 | Williams | 48.7 | 3 | | |
| | 697 | Jerry Marsee | 12 | San Pedro | 48.47 | 4 | | |
| | 689 | Maurice Horton | 12 | Edison-Fresno | 47.99 | 5 | | |
| | 491 | Paul Peters | 12 | Santa Ana Valley | 48.12 | 6 | | |
| | 698 | Raymond Glass | 12 | Morningshide | 48.48 | 7 | | |
| | 695 | Ronald Coleman | 12 | Manual Arts | 48.82 | 8 | | |
| | 12 | Ronnie Brown | 12 | Hiram Johnson | 49.15 | 9 | | |
| | 12 | Holline Blown | 12 | i ii aiii Joillisoii | 45.10 | 9 | | |

TRACK TRIVIA

Of the 10 fastest prep 400's ever run, Darrell Robinson (Wilson, Tacoma, Wa.), owns marks 1, 3, 4 and 5. His leading mark was 44.69 set in the 1982 Sports Festival. In 1961 three preps ran 46.3 or better. They were Don Webster (Pa.) 46.3, Ted Nelson (Tx.) 46.3, and Ulis Williams of Compton who ran a 45.9c.



| | | CIF | 1 | KE RE | EBUK | |
|-----|-----------------|-----|---------------|---------------|--------|-------|
| # | NAME | GR | AFFILIATION | PREV. MARK | POS PL | ACE I |
| 560 | Charlotte Vines | 10 | San Marcos- | | | |
| | | | Santa Barbara | 12.48 | 1 | |

| | # 560 | NAME | GR | AFFILIATION | MARK | POS | PLACE MARK |
|---|----------|-------------------|----|-------------------|--------|-----|------------|
| | 560 | Ob | | | | | |
| | | Charlotte Vines | 10 | San Marcos- | | | |
| | | | | Santa Barbara | 12.48 | 1 | |
| | 570 | Abiola Davis | 10 | Berkeley | 12.33 | 2 | |
| | 218 | LaShawn Simmons | 12 | El Monte | 12.21 | 3 | |
| | 553 | Kim Matthews | 12 | Morse | 12.05 | 4 | |
| | 574 | Stacey Rogers | 12 | Hiram Johnson | 11.79 | 5 | |
| | 556 | LeAnn Tinkshell | 10 | Locke | 12.04 | 6 | |
| | 557 | Denise Anderson | 11 | Kennedy-LA | 12.20 | 7 | |
| | 565 | Fitima Grisby | 11 | Edison-Fresno | 12.29 | 8 | |
| | 568 | Sharon Polley | 11 | El Molino | 12.46 | 9 | |
| | 569 | Erin McLaughlin | 9 | Alhambra-Martinez | 12.69 | 1 | |
| | 561 | Stephanie Lampkon | | Independence | 12.34 | 2 | |
| | 554 | Onnie Ferguson | 11 | Crawford | 12.22 | 3 | |
| | 562 | Karen Lawson | 12 | St. Francis- | | | |
| | | | | Mt. View | 12.11 | 4 | |
| | 564 | Ronda Brooks | 12 | Oakland | 11.84 | 5 | |
| | 567 | Angela Davidson | 10 | Wasco | 11.94 | 6 | |
| | 573 | Lania Brice | 9 | Lincoln-Stockton | 12.17 | 7 | |
| | 555 | Laural Isles | 12 | El Camino- | | | |
| 5 | | | | Oceanside | 12.26 | 8 | |
| | 559 | Sheri Bentell | 11 | Mission Viejo | 12.44 | 9 | |
| | 571 | Tenisha Talley | 9 | Kennedy-Richmond | 112.69 | 1 | |
| | 442 | Mindy Putnam | | Oraland | 12.4 | 2 | |
| | 563 | Annette Colman | 10 | Carlmont | 12.22 | 3 | |
| | 131 | Laura Ainsworth | 12 | Fremont-LA | 12.16 | 4 | |
| | 135 | Janenne Vickers | 12 | Pomona | 11.89 | 5 | |
| | 453 | Maddette Smith | 12 | Quartz Hill | 11.93 | 6 | |
| | 566 | Shamone Chisoin | 10 | Edison-Fresno | 12.17 | 7 | |
| | 572 | Dana Ramey | 12 | Davis-Davis | 12.24 | 8 | |
| | 558 | Nikawa Prevost | 11 | San Fernando | 12.40 | 9 | |

TRACK TRIVIA


All of Chandra Cheeseborough's national records in the 100 and 200 meters were accomplished during her junior year. The fastest time ever recorded under any circumstances was a 10.8 hand time at altitude. The race was run by Margaret Bailes of Eugene, Oregon in 1968.

20

100 METER DASH

GIRLS

7:00 PM



LeeAnn Tinkshell, Locke H.S.

Defending State Champion Angela Burnham (Rio Mesa, Oxnard), the nation's top frosh sprinter last year with an 11.77 best, will have her hands full in her own backyard, as Janeene Vickers (Pomona) has picked the 100 as one of her events for 1987. Vickers was out the middle of the 1987 outdoor season with injury, but bounced back with an 11.89w 100m effort at Mt. SAC as Burnham nursed chicken pox.

The field behind this duo on top is talented. Ronda Brooks (Oakland) may show up in a number of events, with a high placing assured if she goes in the 100. LaShawn Simmons (El Monte) was third in State last June. Maddette Smith (Quartz Hill), Stacy Rogers (Johnson, Sacramento), and Rosie Williams (East Nicolaus, Trowbridge), should battle for places in the Finals.


State Meet Record: 11.42 Sharon Ware (Berkeley) at Berkeley 1980. Frosh: 11.60 Brenda Winston (San Gorgonio, San Bernardino) 1976. Soph: 11.58 Brenda Winston (San Gorgonio, San Bernardino) 1977. Junior: 11.34 Sharon Ware (Berkeley) 1980. Senior: 11.50 Kim Robinson (Westchester, Los Angeles)

| 11.34 | Sharon Ware (Berkeley)-2 at Knoxville | 1980 |
|-------|---|------|
| 11.50 | Kim Robinson (Westchester, LA) | 1977 |
| 11.51 | Gail Devers (Sweetwater, Nat'l Cty)-1 | 1984 |
| 11.56 | Jackit Thompson (Lincoln, SD) | 1973 |
| 11.57 | Valerie Brisco (Locke, LA) | 1978 |
| 11.58 | Brenda Winston (San Gorgonio, San Berdoo) | 1977 |
| 11.59 | Monica Taylor (Grant, Sacramento) | 1983 |
| 11.61 | Gervaise McGraw (Ganesha, Pomona)-1 | 1982 |
| 11.61 | Sheri Howard (Kennedy, Granada hills) | 1980 |
| 11.61 | Carrie Franklin (Muir, Pasadena) | 1985 |
| | | |

100 METER DASH

BOYS

7:05 PM



Tony Miller, Riordan H.S.

Quincy Watts (Taft, Woodland Hills) was second in this competition last June. The Taft junior is undefeated this Spring, handling all the State's best at Arcadia by two meters at 10.51, then two weeks later having to really hustle to catch footballer Calvin Holmes (Carson) in the last 15 meters 10.52-10.58 at Mt. SAC. Tony Miller (Riordan, San Francisco) was 3rd, behind Watts and Holmes at Arcadia, and has ruled Northern California in Invitational races. Corey Ealy (Muir, Pasadena) (4th in State 1986), Raymond Ethridge (Crawford, San Diego), Billy Wright (Edison, Fresno), Darren Stringer (Vacaville), and Brian Bridgewater (Washington, LA), have proven themselves in heavy competition this Spring.

State Meet Record: 10.44 Henry Thomas, Hawthorne 1984. Los Angeles. Frosh: 10.94 Ronald McCree (Madera) 1983. Soph: 10.46 Henry Thomas (Hawthorne) 1983. Junior: 10.27 Henry Thomas (Hawthorne) 1984. Senior: 10.25 Henry Thomas (Hawthorne) 1985.

| 10.25 | Henry Thomas (Hawthorne)-1 | 1985 |
|----------|-------------------------------------|------|
| 10.39 | Kenny Robinson (Berkeley)-1 | 1981 |
| 10.39 | Ray Brown (Muir, Pasadena) | 1984 |
| 10.44 | Stanley Davis (Inglewood) | 1984 |
| 10.45 | Darron Norris (El Camino/Oceanside) | 1984 |
| 10.46 | Kevin Willhite (Cordova/RanchoCor) | 1981 |
| 10.46 | Ronald McCree (Madera)-2 | 1986 |
| 10.50 | Phillip Johnson (Gardena) | 1978 |
| 10.50 | Fabian Cooper (Washington/LA) | 1982 |
| 10.51 | Michael Sanford (Pasadena)-1 | 1978 |
| Hand Tin | | |
| 10.2 | Michael Sanford (Pasadena) | 1979 |

| | # | NAME | GR | AFFILIATION | PREV. MARK | POS | PLACE | MARK |
|---|-----|-------------------|----|---------------------|---------------|-----|-------|------|
| | 113 | Mike Davis | | James Logan | 11.10 | 1 | | |
| | 576 | Ricky Ervihs | 12 | Muir | 10.79 | 2 | | |
| | 581 | Eddie Vaughn | 12 | Foothill- | | | | |
| | | | | Sacramento | 10.74 | 3 | | |
| | 578 | Brian Bridgewater | 11 | Washington-LA | 10.63 | 4 | | |
| | 64 | Quincy Watts | 11 | Taft-Woodland Hills | 10.17 | 5 | | |
| | 72 | Corey Ealy | | Muir | 10.63 | 6 | | |
| | 580 | Richard Turner | 10 | Prospect | 10.73 | 7 | | |
| | 575 | Mike Orwat | | Paraclete | 10.79 | 8 | | |
| | 118 | Darrell King | 11 | Ygnacio Valley | 11.00 | 9 | | |
| _ | | | | | | | | |
| | 455 | Fred Lee | | Butte Valley | 11.1 | 1 | | |
| | 82 | Robert Carroll | | Hawthorne | 10.80 | 2 | | |
| | 584 | Michael Roberts | 12 | Tulare | 10.74 | 3 | | |
| | 495 | Anthony Williams | 12 | Tulare | 10.63 | 4 | | |
| | 56 | Calvin Holmes | | Carson | 10.36 | 5 | | |
| | 62 | Sean Roberts | | Taft-Woodland Hills | 10.62 | 6 | | |
| | 585 | Marcell Lawson | 10 | Casa Grande- | | | | |
| | | | | Petaluma | 10.7 | 7 | | |
| | 579 | Kurt Hodges | 12 | Santa Cruz | 10.78 | 8 | | |
| | 577 | Kiyoshi Moody | 10 | Castle Park | 10.95 | 9 | | \ |
| | | | | - | | | | |
| | 586 | Jeff Chimient | 12 | Moreau | 11.30 | 1 | | |
| | 17 | Billy Wright | 11 | Edison-Fresno | 10.80 | 2 | | |
| | 583 | Torrey Edwards | 12 | Bakersfield | 10.77 | 3 | | _ |
| | 490 | Patrick Rowe | 12 | Lincoln-San Diego | 10.66 | 4 | | |
| | 502 | Tony Miller | 11 | Riordan | 10.41 | 5 | | |
| | 582 | Darren Stringer | 11 | Vacaville | 10.57 | 6 | | |
| | 489 | Raymond Ethridge | 12 | Crawford | 10.67 | 7 | | |
| | 492 | Martin Cannady | 12 | Duarte | 10.78 | 8 | | |
| | 494 | Berry Smith | 10 | Mission- | | | | |
| | | | | San Francisco | 10.84 | 9 | | |
| | | | | | | | | |

TRACK TRIVIA

The fastest time ever recorded by a prepster over 100 meters was a hand-timed, windy, 9.8. This was done by Michael Taylor of Green Oaks in Shreveport, Louisiana in 1983. In 1979, heavy 400 favorite, Bill Green of Cubberly in Palo Alto, was disqualified in the 400, but returned to the track minutes later to capture the 100.

REEBOK

| # | NAME | GR | AFFILIATION | PREV. MARK | POS | PLACE | MARK |
|----------|---------------------|----|-------------------|---------------|-----|-------|------|
| 505 | June Untalan | 10 | Rio Linda | 2:20.2 | 1 | | |
| 506 | Gabby MacKenzie | 11 | Dixon | 2:18.8 | 2 | | |
| 509 | Karrie King | 11 | Granada Hills | 2:20.15 | 3 | | |
| 523 | Dawn Pittman | 11 | Casa Grande- | | | | |
| | | | Petaluma | 2:18.74 | 4 | | |
| 528 | Persephone Lowery | 10 | Norco | 2:15.04 | 5 | | |
| 527 | Kathryn Krieger | 12 | San Luis Obispo | 21;12.70 | 6 | | |
| 512 | Kimberly McAllister | 10 | Locke | 2:17.14 | 7 | | |
| 524 | Althia Moses | 11 | Morningside | 2:14.90 | 8 | | |
| 522 | Lorie Leverett | 10 | Sonoma Valley | 2:17.29 | 9 | | |
| 00000000 | | | | | | | |
| 511 | La Monica Smith | 11 | Banning | 2:18.74 | 1 | | |
| 508 | Joann Arnold | 11 | Palo Alto | 2:20.1 | 2 | | |
| 503 | Janet Bowie | 11 | Woodside | 2:17.8 | 3 | | |
| 521 | Courtney Clark | 11 | Las Lomas | 2:15.69 | 4 | | |
| 504 | Denise Walker | 10 | Golden Sierra | 2:20.7 | 5 | | |
| 446 | Carlyn Neel | | Etna | 2:16.4 | 6 | | |
| 520 | Kathy Lee | 12 | Acalanes | 2:13.63 | 7 | | |
| 517 | Tonya Russell | 11 | Taft | 2:19.27 | 8 | | |
| 526 | Erika Lovett | 11 | Savanna | 2:12.86 | 9 | | |
| 540 | Oine Week. | | T | 0.17.00 | | 7 | |
| 513 | Gina Wesby | 9 | Torrey Pines | 2:17.86 | 1 | | |
| | Whitney Wyatt | 10 | Bakersfield | 2:16.35 | 2 | | |
| 514 | Kristi Bache | 11 | University- | 0.10.10 | | | |
| 510 | Observed Leider | | San Diego | 2:16.18 | 3 | | |
| 519 | Shannon Leider | 11 | Clovis | 2:18.72 | 4 | | |
| | Kris Kochel | 12 | Ventura | 2:13.58 | 5 | | |
| | Kristina Hand | 11 | Fallbrook | 2:13.26 | 6 | | |
| | Margo Gray | 12 | Hamilton | 2:19.43 | 7 | | |
| 516 | Romona Pena | 9 | Washington- | | | | |
| | | | San Francisco | 2:25.17 | 8 | | |
| 507 | Beth Bartholomeu | 9 | Fremont-Sunnyvale | 2:19.8 | 9 | | |

TRACK TRIVIA

Mary Decker owns three of the 10 fastest times in prep history but never won a state title. That's because there was no girls track back in 74 when she was at Orange High School. However she didn't fair too bad. She made our national team and beat the Russians in an 800 in Russia.

22

800 METER RUN

GIRLS

7:10 PM



Kim McAllister, Lock H.S.

A very talented group returns here. Kristina Hand (Fallbrook), the Arcadia Invitational winner, and Kim McAllister (Locke, LA), the Mt. SAC Invite winner, have performed at a very high level all spring. 1986 State Meet third placer Desiree Joubert (Westlake, Westlake Village) and Kris Kochel (Ventura), sixth in that affair, have fine credentials, but have been held back with injuries this spring. Shannon Lieder (Clovis), Glenda Smith (Upland), Kristi Bache (University, San Diego), Shannen Karpel (Ocean View, Huntington Beach), Courtney Clark (Las Lomas), JoAnn Arnold (Palo Alto), June Untalan (Rio Linda), and Gabby MacKenzie (Dixon) all have had good Invitational seasons.

State Meet Record: 2:06.08 Donna Curtis (Culver City) at Norwalk 1981. Frosh:2:02.43 Mary Decker (Portola JHS, Orange) 1973. Soph: Mary Decker (Orange) 1974. Junior: 2:04.6* Ann Regan (Camden, San Jose) 1978. Senior: 2:03.8* Charlette Cooke (Los Angeles) 1966.

| 2:02.29 | Mary Decker (Orange) at Durham | 1974 |
|---------|--|------|
| 2:03.8* | Charlette Cooke (Los Angeles) | 1966 |
| 2:04.37 | Ann Regan (Camden, San Jose)-3 | 1977 |
| 2:04.59 | Kerri Zaleski (Millikan, Long Beach)-1 | 1985 |
| 2:04.91 | Trena Hull (Compton)-1 | 1984 |
| 2:05.43 | Linda Goen (North, Bakersfield) | 1977 |
| 2:05.7 | Rennie Durrand (Laguna Beach)-1 | 1980 |
| 2:05.84 | Jessica Spies (Livermore) | 1981 |
| 2:05.9 | Francie Larrieu (Fremont, Sunnyvale) | 1970 |
| 2:05.9 | Lynn Hollins (Riverside) | 1976 |

(*880 yards minus 0.7)



Don Gabor, Amador Valley H.S.

Dan Gabor (Amador Valley, Pleasanton), at 1:52.63 and seventh in State last June, and Kevin Blazona (Casa Roble, Orangevale), 1:52.88 for eighth, are the two top returnees in the State. Gabor came South to Mt. SAC in late April and recorded an 800 meter 1:53.1 relay split and 1:54.0 Invitational race victory. Marcus Robertson (Muir, Pasadena) is undefeated in the Southern half of the State, was the Arcadia winner, and has dangerous speed as a member of the nationally ranked Muir 400m relay squad. Art Gonzales (St. Mary's, Stockton) and Will Breckenridge (Immanuel, Reedley) had 1986 bests of under 1:54.0. Craig Olson (El Dorado, Placentia), Chano Salas (Clovis), David Joshua and Derrick Miller (both of Johnson, Sacramento), have all had Invitational success this Spring and are potential placers.

State Meet Record: 1:47.31 Pete Richardson (Berkeley) at Norwalk 1981. Frosh: 1:56.6 Harry Nicholas (Reedley) 1968. Soph: 1:51.9 Pete Quinonez (Tulare) 1978. Junior: 1:50.19 Pete Richardson (Berkeley) 1980. Senior: 1:47.31 Pete Richardson (Berkeley) 1981.

| 1:47.31 | Pete Richardson (Berkeley-1 at Norwalk) | 1981 |
|---------|---|------|
| 1:47.8* | Dale Scott (El Cerrito)-1 | 1972 |
| 1:48.1* | Richard Joyce (Sierra/whittier)-1 | 1965 |
| 1:48.2 | Jeff West (Crenshaw/LA) | 1979 |
| 1:48.3* | Clark Mitchell (Bakersfield) | 1965 |
| 1:48.5* | Dennis Carr (Lowell/Whittier)-1 | 1963 |
| 1:48.5* | Robert Hose (Madison/San Diego)-1 | 1964 |
| 1:48.7* | Jim Walters (Estancia/Costa Mesa)-1 | 1977 |
| 1:49.0* | Dan Aldridge (Petaluma) | 1975 |
| 1:49.21 | Eric Schermerhorn (Woodbridge/Irvine) | 1984 |
| | | |

(*800 Yards Minus 0.7)

CIF



| # | NAME | GR | AFFILIATION | PREV. MARK | POS | PLACE | MARK |
|-----|-------------------|----|---------------------|---------------|-----|-------|------|
| 537 | Jorge Cabral | 11 | Belmont | 1:55.36 | 1 | | |
| 536 | James Fraser | 12 | Monte Vista- | | | | |
| | | | Spring Valley | 1:55.26 | 2 | | |
| 531 | Nick-UJohn Haiduc | 12 | Servite | 1:53.97 | 3 | | |
| 533 | Craig Olsen | 12 | El Dorado | 1:54.45 | 4 | | |
| 108 | Sean O'Leary | 12 | Santa Rosa | 1:54.5 | 5 | | |
| 530 | Morgan Bateman | 10 | Crescenta Valley | 1:53.94 | 6 | | |
| 539 | Mark Dunzo | 12 | Los Angeles | 1:56.17 | 7 | | |
| 534 | Shawn Forhand | 12 | Mt. Carmel | 1:53.25 | 8 | | |
| 543 | Scott Sutch | 9 | Acalanes | 1:56.6 | 9 | | - |
| | | | | | - | | |
| 550 | Will Breckenridge | 12 | Immanuel | 1:55.55 | 1 | | |
| 542 | David Hashua | 12 | Hiram Johnson | 1:54.6 | 2 | | |
| 547 | Joe Amendt | 11 | James Lick | 1:53.9 | 3 | | - |
| 544 | Tim Corbin | 12 | Monte Vista- | | | | |
| | | | Danville | 1:54.1 | 4 | | |
| 456 | Joe Kinego | | Wheatland | 1:56.1 | 5 | | |
| 540 | Michael Howard | 12 | University-LA | 1:56.79 | 6 | | |
| 545 | Dan Gabor | 12 | Amador Valley- | | | | |
| | | | Pleasanton | 1:53.3 | 7 | | |
| 548 | Craig Mayness | 9 | Santa Teresa | 1:55.2 | 8 | | |
| 535 | Tom Williams | 12 | Granite Hills | 1:54.37 | 9 | | |
| | | | | | | | |
| 549 | Ray Dolph | 12 | Monte Vista | 1:54.8 | 1 | | |
| 552 | Art Gonzales | 12 | St. Mary's Stockton | 1:54.3 | 2 | | - |
| 529 | Travis Cooksey | 11 | Rio Mesa | 1:53.37 | 3 | | |
| 532 | Marcus Robertson | 12 | Muir | 1:54.31 | 4 | | - |
| 29 | Steve Dirkse | 11 | Bakersfield-South | 1:54.94 | 5 | | |
| 546 | Mohammed Ribhi | 12 | Balboa | 2:01.17 | 6 | | |
| 538 | Robert Matta | 11 | Roosevelt-LA | 1:55.85 | 7 | | |
| 541 | John Hottinger | 12 | Nevada Union | 1:53.6 | 8 | | |
| 551 | Chano Salas | 12 | Clovis | 1:55.85 | 9 | | |

TRACK TRIVIA

The greatest 800/880 running in prep history was done on June 7th, 1966 in Jamaica, N.Y. That day, Jackson High of Cambria Heights edged Boys of Brooklyn in the 4x880 relay. Both timed 7:35.6. That's 1:53.9 a man for yards. The best race in California history came in 1965 when Richard Joyce of Whittier defeated Clark Mitchell of Bakersfield, 1:48.2c to 1:48.4c.



REEBOK

| 0 | | | | | PREV. | | | |
|----|-----|--------------------|----|---------------------|-------|-----|----------|------|
| | # | NAME | GR | AFFILIATION | MARK | PUS | PLACE | MARK |
| | 134 | Terri Bell | 12 | Crenshaw | 46.8 | 1 | | |
| | 140 | Clara Trigg | 12 | Armijo | 45.6 | 2 | | |
| | 139 | Julie Rosemond | 12 | Ventura | 44.17 | 3 | | |
| | 141 | Chrishelle Johnson | 12 | Stagg | 48.5 | 4 | | |
| | 135 | Janeene Vickers | 12 | Pomona | 41.01 | 5 | | |
| | 146 | Michelle Decoux | 11 | Bishop O'Dowd- | | | | |
| | | | | Bishop | 43.47 | 6 | | |
| | 138 | Doris Williams | 12 | Poly-Riverside | 44.03 | 7 | <u> </u> | |
| | 151 | Christina Gangnuss | 12 | Foothill-Pleasanton | 45.44 | 8 | | |
| | 150 | D'ouita Woods | 11 | Castlemont | 46.58 | 9 | | |
| | | | | | | | | |
| | 129 | Stephanie Williams | 12 | University- | | | | |
| | | | | San Diego | 46.89 | 1 | | |
| | 148 | Shiana Mosby | 12 | Bakersfield-East | 45.71 | 2 | | |
| | 147 | Kim Young | 10 | Madera | 44.50 | 3 | | |
| | 145 | Gina Albanese | 12 | Branaham | 43.64 | 4 | | |
| | 142 | Laurie Smith | 12 | Valley-Sacramento | 42.3 | 5 | | |
| | 131 | Laura Ainsworth | 12 | Fremont-LA | 43.23 | 6 | | |
| | 153 | Lori Finnerty | 12 | Piedmont Hills | 43.92 | 7 | | |
| | 133 | Latanya Davenport | 10 | Locke | 45.4 | 8 | | |
| ľ | 127 | Michelle Outlaw | 12 | Lincoln-San Diego | 46.35 | 9 | | |
| 3. | | | | | | | | |
| | 130 | Salynda Gray | 12 | Mount Miguel | 47.05 | 1 | | |
| | 149 | Kathi Roldan | 10 | Mt. Whitney | 45.83 | 2 | | |
| | 132 | Odessia Dorsey | 12 | Dorsey | 44.6 | 3 | | |
| | 144 | Wendi Simmons | 12 | Santa Rosa | 43.67 | 4 | | |
| | 136 | Sharon Manship | 12 | Thousand Oaks | 42.88 | 5 | | |
| | 152 | Effie Daetz | 12 | Leigh | 43.00 | 6 | | |
| | 137 | Stacy Leach | 12 | Thousand Oaks | 43.87 | 7 | | |
| | 143 | Felecia Harris | 12 | San Lorenzo | 45.12 | 8 | | |
| | 445 | Traci Ciatponi | | Chino | 45.9 | 9 . | | |

TRACK TRIVIA

Like some of the other events, this list is dominated by one athlete. That is Leslie Maxie of Mills in Millbrae. Not only does she have the national mark, but also nine of the ten all-time bests. She is also the national and former world junior record holder in the 400 hurdles as well with a time of 55.2. Oh by the way, she holds nine of the ten bests there also.

24

300 METER LOW HURDLES/GIRLS

7:30 PM



Sharon Manship, Thousand Oaks, H.S.

This could be another of those super match-ups that makes the State Meet weekend so special. Janeene Vickers (Pomona) is the defending State Champion and the number three All-Time High Schooler off her 41.32 1986 best. With a perfect step pattern Vickers could move higher on the All-Time Prep list. Ronda Brooks (Oakland) is a very strong hurdler who was the runner-up in last year's State Meet race, and takes a back-seat to no one. Effie Daetz (Leigh, San Jose) was the Arcadia Invitational winner in 42.72. Laurie Smith (Valley, Sacramento) was sixth here last year. Wendi Simmons (Santa Rosa) fifth in the 1986 Finals, Chrishelle Johnson (Stagg, Stockton), and Michelle Outlaw (Lincoln, San Diego) all have the potential to place.

State Meet Record: 40.90 Leslie Maxie (Mills, Millbrae) at Los Angeles 1984. Frosh: 43:08 Janeene Vickers (Pomona) 1984. Soph: 41.78 Ronda Brooks (Oakland) 1985. Junior: 40:18 Leslie Maxie (Mills, Millbrae) 1984. Senior: 41.45 Gayle Kellon (Walnut) 1983.

| 40.18 | Leslie Maxie (Mills, Millbrae)-2 | 1984 |
|-------|-----------------------------------|------|
| 41.09 | Gayle Kellon (Walnut)-2 | 1982 |
| 41.32 | Janeene Vickers (Walnut)-1 | 1986 |
| 41.44 | Michelle Taylor (Ganesha, Pomona) | 1984 |
| 41.54 | Linnetta Wilson (Muir, Pasadena) | 1985 |
| 41.78 | Ronda Brooks (Oakland) | 1985 |
| 42.25 | Audrey Williams (Saugus)-1 | 1981 |
| 42.26 | Gail Devers (Sweetwater, NatCty) | 1983 |
| 42.36 | Lana Cantrell (Muir, Pasadena) | 1985 |
| 42.37 | Sherifa Sanders (Berkeley) | 1981 |



Dana Hall, Ganesha H.S.

Dana Hall (Ganesha, Pomona) is the favorite. Hall is undefeated with victories over all the State's top timber toppers. He edged Northern California's best, John Montgomery (Independence, San Jose) 37.53-37.79 at Arcadia. Three finalists from last year's State Championship finals in the event are back. Albert Pride (Grant, Sacramento) was fifth, Yki Vallery (Hawthorne) eighth, and Darryl Lockett (Dorsey, LA) ninth in this event in the 1986 affair at Cerritos. Brad Jamison (Redlands), Darin Maiden (South Bakersfield), Maurice Horton (Edison, Fresno), and Mark Crear (Rowland, Rowland Heights) have all put together fine 1987 Invitational seasons.

State Meet Record: 35.50 George Porter (Cabrillo/Lompoc) 1985 at Sacramento, Junior: 36.10 George Porter (Cabrillo/Lompoc) 1984. Senior: 35.32 George Porter (Cabrillo/Lompoc) 1985.

| 35.32 George Po | orter (Cabrillo/Lompoc) | 1985 |
|------------------------|----------------------------|--------|
| 36.56 Michael G | Graham (Hawthorne) | 1985 |
| 36.71 Kenny Hal | II (Ganesha/Pomona) | 1985 |
| 36.74 Keith Pont | tiflet (Experanza/Anaheim) | 1985 |
| 36.76 Mike King | (Menlo/Atherton) | 1985 |
| 36.80 Raymond | Young (Hawthorne) | 1984 |
| 36.83 Anthony F | Reynolds (Fremont/LA) | 1984 |
| 36.84 Gordon B | ugg (West Covina) | 1984 • |
| 36.90 Bill Gaines | s Independence, San Jose) | 1986 |
| 37.20 Craig Coo | oper (Fairfield) | 1984 |
| Hand Timing: (*330 yar | ds minus 0.2) | |
| 36.2* Dedy Coo | per (Harry Ells/Richmond) | 1975 |
| 36.2* Charles W | /hite (San Fernando) | 1976 |
| 36.6 Ron Sean | ez (Gilroy) | 1981 |
| (*330 Yards Minus 0. | .19) | |

CIF CIF

REEBOK

| # | NAME | GR | AFFILIATION | PREV. MARK | POS | PLACE | MARK |
|-----|------------------|----|---------------------|---------------|-----|-------|------|
| 172 | Andy Sample | 11 | Antioch | 39.54 | 1 | | |
| 94 | Kevin Jones | 11 | Mount Miguel | 38.70 | 2 | | |
| 158 | Charles Wilford | 12 | Diamond Bar | 38.31 | 3 | | |
| 161 | Mark Creer | 12 | Rowland | 37.77 | 4 | | |
| 159 | Dana Hall | 12 | Ganesha | 37.13 | 4 | | |
| 162 | Kirk Ayers | 12 | Western | 37.74 | 6 | | |
| 168 | Rick Terwilliger | 12 | Oakmont | 38.3 | 7 | | |
| 176 | Darin Maiden | 12 | Bakersfield-South | 38.62 | 8 | | |
| 177 | Jim Farmer | 10 | Clovis West | 39.38 | 9 | | |
| 174 | John Marugg | 12 | Carlsbad | 39.81 | 1 | | |
| 457 | Bardon Farley | | Chico | 38.7 | 2 | | |
| 157 | Bryan Addison | 11 | Chatsworth | 38.52 | 3 | | |
| 160 | Yki Vallery | 12 | Hawthorne | 37.87 | 4 | | |
| 167 | Albert Pride | 12 | Grant-Sacramento | 37.4 | 5 | | |
| 166 | John Montgomery | 11 | Independence | 37.6 | 6 | | |
| 170 | Mark D'Ambra | 12 | Granada | 38.29 | 7 | | |
| 163 | Marcus McFarland | 11 | Castlemont | 38.56 | 8 | | |
| 175 | Kevin Broschat | 12 | Bakersfield-North | 39.30 | 9 | | |
| 173 | John Petros | 12 | San Marcos- | | | | |
| | | | San Marcos | 39.88 | 1 | | |
| 171 | Doug Conner | 12 | St. Mary's-Berkeley | 38.90 | 2 | | |
| 128 | Henry Coleman | 11 | Manual Arts | 38.53 | 3 | | |
| 164 | Chris Coleman | 12 | Independence | 38.1 | 4 | | |
| 156 | Shelton Boykin | 12 | San Fernando | 37.47 | 5 | | |
| 165 | Chris Moura | 12 | Menlo Atherton | 37.6 | 6 | | |
| 119 | John Barry | 11 | Ygnacio Valley | 38.10 | 8 | | |
| 155 | Ronald Copeland | 11 | Dorsey | 38.54 | 8 | | |
| 169 | Darryl Johnson | 12 | Kennedy- | | | | |
| | | | Sacramento | 39.90 | 9 | | |

TRACK TRIVIA

Lompoc's George Porter dominates the top of the all-time list. In 1985 he ran 35.32, 35.50, 35.57 and 35.57. The only person to break-up his rule of the top five marks ever is Arthur Blake of Haines City, Florida. In 1984 Blake ran 35.3h which rates as the third best mark ever.

| | | CIF | THE STATE OF THE S | RE | EBC |)K | |
|-----|----------------|-----|--|---------------|-----|-------|---|
| | | | 1 | | | | |
| # | NAME | GR | AFFILIATION | PREV. MARK | POS | PLACE | 1 |
| 701 | Joslyn Mack | 10 | St. Francis-Mt. View | 25.78 | 1 | | _ |
| 707 | Patricia Brown | 12 | Chowchilla | 25.45 | 2 | | _ |

| | # | NAME | GR | AFFILIATION | MARK | POS | PLACE MARK |
|----|-----|-------------------|----|----------------------|---------|-----|------------|
| | 701 | Joslyn Mack | 10 | St. Francis-Mt. View | w 25.78 | 1 | |
| | 707 | Patricia Brown | 12 | Chowchilla | 25.45 | 2 | |
| | 429 | Darla Vaughn | 12 | Mira Mesa | 25.00 | 3 | |
| | 643 | Yolanda Fitch | 12 | Morse | 24.74 | 4 | |
| | 202 | Stacie Rogers | 12 | Hiram Johnson | 24.10 | 5 | |
| | 444 | Rosie Williams | | East Nicolaus | 24.7 | 6 | |
| | 573 | LaNina Brice | 9 | Lincoln-Stockton | 24.97 | 7 | |
| | 702 | Nicole Devoe | 10 | Piedmont Hills | 25.42 | 8 | |
| | 559 | Sheri Bentell | 11 | Mission Viejo | 25.65 | 9 | |
| | 569 | Erin McLaughlin | 9 | Alambra-Martinez | 25.87 | 1 | |
| | 708 | Lis Hunter | | Brethern | 25.49 | 2 | |
| | 556 | LeAnn Tinkshell | 10 | Locke | 25.14 | 3 | |
| | 626 | Andreen Alvarenga | 11 | Archbishop Mitty | 24.78 | 4 | |
| | 705 | Madette Smith | 12 | Quartz Hill | 24.25 | 5 | |
| | 553 | Kim Matthews | 12 | Morse | 24.5 | 6 | |
| | 709 | Chris Williams | 10 | Vallejo | 24.90 | 7 | |
| | 706 | Althea Fuller | 11 | Cleveland | 25.34 | 8 | |
| | 708 | Sabrina Lee | 9 | Washington-Fresno | 25.61 | 9 | |
| ١. | | | | | | | |
| | 571 | Tenisha Talley | 9 | Kennedy-Richmone | d26.13 | 1 | |
| | 568 | Sharon Polley | 11 | El Molino | 25.53 | 2 | |
| | 567 | Angela Davidson | 10 | Wasco | 25.15 | 3 | |
| | 638 | Simone Cain | 11 | Hueneme | 24.79 | 4 | |
| | 646 | Angela Rolfe | 10 | Dorsey | 24.29 | 5 | |
| | 564 | Ronda Brooks | 12 | Oakland | 24.45 | 6 | |
| | 645 | Debra Hamilton | 10 | Locke | 24.82 | 7 | |
| | 704 | Deanna Amy | 11 | Hawthorne | 25.20 | 8 | |
| | 570 | Abiola Davis | 10 | Berkeley | 25.54 | 9 | |

TRACK TRIVIA

Margaret Bailes is second to Cheeseborough on the all-time 200 list with a time of 20.95, again set at altitude. There have been three two-time state champs in this event. They are Pam Waters, Bell, San Jose (75, 76), Denean Howard, Kennedy, Granada Hills (81,82) and Hawthorne's Tami Stiles (85,86). There has also been one pair of sisters as Denean's sister Sherri won the 200 in 1980.

26

200 METER DASH

GIRLS

7:47 PM



Adrienne Lett and Monique Scott, Muir H.S.

This should be a very interesting event with a flock of people very, very close on paper. Angela Burnham (Rio Mesa, Oxnard), Kee-Sha Adams (Hawthorne), Maddette Smith (Quartz Hill), Stacy Rogers (Johnson, Sacramento), Lee Ann Tinkshell (Locke, LA), and Rose Williams (East Nicolaus, Towbridge) finished in that order at Arcadia. Williams was fourth, Rogers sixth, and Tinkshell seventh in last year's State Finals run. Kim Matthews (Morse, San Diego), Nicole DeVoe (Piedmont Hills, San Jose), LaNia Brice (Lincoln, Stockton), and Chris Williams (Vallejo) have run well during the 87 Invitational season. Shadon Jones (Hogan, Vallejo) (5th) and LaFrenia West (Grossmont, La Mesa) (9th) also were State Finalists in 1986. Scheduling considerations could affect the 200m plans of speedsters Angela Rolfe (Dorsey, LA) and Andreen Alvarenga (Mitty, San Jose), who are expected to place high over 400m.

State Meet Record: 23.19 Sheri Howard (Kennedy, Granada Hills) at Berkeley 1980. Frosh: 24.01 Monique Robinson (Freese Jr., San Diego) 1982 **Soph:** 23.44 Leslie Maxie (Mills, Millbrae) 1983. **Junior**: 23.40 Denean Howard (Kennedy, Granada Hills) 1981 & Leslie Maxie (Mills, Millbrae) 1984. Senior: 23.08 Jackie Thompson (Lincoln, San Diego) 1973.

| 23.08 | Jackie Thompson (Lincoln, SD) | 1973 |
|----------|------------------------------------|------|
| 23.19 | Sheri Howard (Kennedy, Grn Hls)-1 | 1980 |
| 23.25 | Denean Howard (Kennedy, Grn Hls)-2 | 1982 |
| 23.27 | Gervaise McGraw (Ganesha, Pomona) | 1982 |
| 23.40 | Leslie Maxie (Mills, Millbrae) | 1984 |
| 23.42* | Gwen Loud (Westchester, LA)-1 | 1979 |
| 23.54 | Paulette Blalock (Compton)-1 | 1984 |
| 23.56 | Tami Stiles (Hawthorne)-2 | 1985 |
| 23.59 | Cathy Roberts (Cerritos) | 1984 |
| 23.62 | Sharon Ware (Berkeley) | 1980 |
| Hand Tin | ning: | |
| 23.2 | Mable Fergerson (Ganesha, Pomona) | 1973 |
| 23.2 | Chewuakii Knighten (Locke, L.A.) | 1985 |

(*220 yards minus 0.12)

200 METER DASHBOYS

7:53 PM



Corey Ealy, Muir H.S.

Quincy Watts (Taft, Woodland Hills) is the defending champion and along the way last Spring established a World Age-15 record for this distance. With his tall, full frame stretched out in this long sprint Watts should dominate the field. He squashed the State's best by five meters in a 20.89 win at Arcadia in mid-April. Corey Ealy (Muir, Pasadena) was third in last June's State meet and has handled all except Watts this Spring. Tony Miller (Riordan, San Francisco) is again the best from the North (but was fourth at Arcadia in his one trip South). Robert Harris (Simi Valley) 5th in State last June and Martin Cannady (Duarte), 6th in that race, are also dangerous.

State Meet Record: 20.77 Henry Thomas (Hawthorne) at Los Angeles 1984. Frosh: 21.90 Ronald McCree (Madera) 1983. Soph: 20.97 Quincy Watts (Taft, Woodland Hills) 1986. Junior: 20.73 Henry Thomas (Hawthorne) 1984. Senior: 20.66* James Sanford (Pasadena) 1977.

| 20.68* | James Sanford (Pasadena) | 1977 |
|--------------|--|--|
| 20.69 | Henry Thomas (Hawthorne)-2 | 1985 |
| 20.81 | Kevin Willhite (Cordova/Rancho C)-1 | 1981 |
| 20.82 | Michael Marsh (Hawthorne)-1 | 1985 |
| 20.88* | Michael Sanford (Pasadena) | 1979 |
| 20.91 | Bill Green (Cubberley, Palo Alto) | 1979 |
| 20.97 | Danny Everett (Fairfax/L.A.) | 1985 |
| 20.97 | Quincy Watts (Taft, Woodland Hills)-1 | 1986 |
| 21.01 | Chip Rish (Marina/Huntington Beach) | 1985 |
| 21.03 | Ken Robinson (Berkeley)-1 | 1981 |
| Hand Timin | g: | |
| (* 220 yards | minus 0.1) | |
| 20.4 | Henry Thomas (Hawthorne)-2 | 1985 |
| 20.6* | Phil Underwood (Dorsey/L.A.)-1 | 1966 |
| 20.6* | Mel Gray (Montgomery/S. Rosa)-1 | 1967 |
| 20.7* | Carl McCullough (Sacramento) | 1972 |
| 20.7* | Mike Farmer (Wilson/SF) | 1974 |
| 20.7* | Dupree Branch (Barstow) | 1976 |
| 20.7* | James Sanford (Pasadena) | 1977 |
| 20.7 | Eric Coleman (Monrovia) | 1982 |
| | 20.69 20.81 20.82 20.82 20.88* 20.91 20.97 21.01 21.03 Hand Timin (*220 yards 20.4* 20.6* 20.6* 20.7* 20.7* | 20.69 Henry Thomas (Hawthorne)-2 20.81 Kevin Willhite (Cordova/Rancho C)-1 20.82 Michael Marsh (Hawthorne)-1 20.88* Michael Sanford (Pasadena) 20.91 Bill Green (Cubberley, Palo Alto) 20.97 Danny Everett (Fairfax/LA.) 20.97 Quincy Watts (Taft, Woodland Hills)-1 21.01 Chip Rish (Marina/Huntington Beach) 21.03 Ken Robinson (Berkeley)-1 Hand Timing: (*220 yards minus 0.1) 20.6* Phil Underwood (Dorsey/LA.)-1 20.6* Phil Underwood (Dorsey/LA.)-1 20.6* Mel Gray (Montgomery/S. Rosa)-1 20.7* Carl McCullough (Sacramento) 20.7* Dupree Branch (Barstow) 20.7* James Sanford (Pasadena) |

| | | | | PREV. | | | |
|-----|------------------|------|---------------------|-------|-----|-------|------|
| # | NAME | GR | AFFILIATION | MARK | POS | PLACE | MARK |
| 113 | Mike Davis | | James Logan | 22.15 | 1 | | |
| 499 | Steve Lewis | 12 | American-Fremont | 21.79 | 2 | | |
| 496 | Devon Goodlow | 12 | Tokay | 21.70 | 3 | | |
| 495 | Anthony Williams | 12 | River City | 21.40 | 4 | | |
| 64 | Quincy Watts | 11 | Taft-Woodland Hills | 20.69 | 5 | | |
| 76 | Robert Harris | | Simi Valley | 21.38 | 6 | | |
| 82 | Robert Carroll | | Hawthorne | 21.67 | 7 | | |
| 12 | Ronnie Brown | 12 | Hiram Johnson | 21.76 | 8 | | |
| 455 | Fred Lee | | Butte Valley | 22.1 | 9 | | |
| 118 | Darrell King | 11 | Ygnacio Valley | 22.89 | 1 | | |
| 500 | Jeff Sakamoto | 12 | Archbishop Mitty | 21.90 | 2 | | |
| 494 | Berry Smith | 10 | Mission- | 21.90 | 2 | | |
| 434 | Berry Silliur | 10 | San Francisco | 21.72 | 3 | | |
| 492 | Martin Cannady | 12 | Duarte | | 4 | | |
| | Martin Cannady | 2000 | Riordan | 21.51 | 200 | | |
| 502 | Tony Miller | 11 | 1,000 | 21.08 | 5 | | |
| 72 | Corey Ealy | | Muir | 21.27 | 6 | | |
| 48 | Mike Wilson | | Reseda | 21.67 | 7 | | |
| 327 | Frank Jones | 11 | Hoover | 21.75 | 8 | | |
| 501 | James Shipp | 12 | Silver Creek | 22.06 | 9 | | |
| 109 | Shawn Hanna | 12 | Santa Rosa | 22.55 | 1 | | |
| 498 | Leslie Hawmon | 10 | Bullard | 21.96 | 2 | | |
| 491 | Paul Peters | 12 | Santa Ana Valley | 21.75 | 3 | | |
| 487 | Derick Franklin | 11 | Venice | 21.54 | 4 | | |
| 490 | Patrick Rowe | 12 | Lincoln-San diego | 21.12 | 5 | | |
| 489 | Raymond Ethridge | 12 | Crawford | 21.18 | 6 | | |
| 497 | Torrey Edward | 12 | Bakersfield | 21.63 | 7 | | |
| 493 | David Sals | 12 | San Fernando | 21.75 | 8 | | |
| 489 | Essex Burton | 12 | Mira Mesa | 21.99 | 9 | | |
| | | | | | | | |

TRACK TRIVIA

In 1976, Dwayne Evans, of South Mountain in Phoenix, Arizona, ran a time of 20.22. His run qualified him for the 1976 Olympic team that ran in Montreal. He was a bronze medalist in that event. The fastest Californian in history is Henry Thomas of Hawthorne, who ran a time 20.4. He is now competing for U.C.L.A. and recently led his team to the Pac 10 title.

| 3 | | | | | PREV. | | | |
|---|-----|-------------------|----|--------------------|-----------|-----|-------|------|
| | # | NAME | GR | AFFILIATION | MARK | POS | PLACE | MARK |
| | 482 | Reyna Cervantes | | Montebello | 10:36.80 | 1 | | |
| | 480 | Tracey Williams | 11 | Mountain View- | | | | |
| | | | | El Monte | 10:32.20 | 2 | | |
| | 478 | Karen Hecox | 9 | South Hills-Covina | 10:58.49 | 3 | | |
| | 471 | Kara Olsen | 12 | San Pedro | 11:11.09 | 4 | | |
| | 477 | Kira Jorgenson | 10 | Vista | 10:49.90 | 5 | | |
| | 479 | Anne Kuphault | 11 | Bella Vista | 11:01.0 | 6 | | |
| | 470 | Mugsie Losek | 10 | Gunn | 11:01.1 | 7 | | |
| | 473 | Georgia McClean | 12 | Belmont | 11:31.679 | 8 | | |
| | 476 | Nicole Nugent | 12 | Torrey Pines | 11:07.95 | 9 | | |
| | 464 | Jennifer Walsh | 12 | Ygnacio Valley | 11:23.96 | 10 | | |
| | 467 | Leeann Prather | 12 | Sierra | 11:47.17 | 11 | | |
| | 483 | Christy Farrell | 12 | Thousand Oaks | 10:39.22 | 12 | | |
| | 485 | Jeanise Eisenman | 12 | Calistoga | 10:05.80 | 13 | | |
| | 486 | Mary Mendoza | 12 | Presentation | 10:28.8 | 14 | | |
| | 466 | Ninfa Lorenzano | 11 | Wasco | 11:54.54 | 15 | | |
| | 447 | Tina Gorbet | | Lassen | 11:11.5 | 16 | | |
| | 465 | Tammy Foley | 11 | Mission San Jose | 11:18.20 | 17 | | |
| | 481 | Brigid Freyne | 11 | Poly-Riverside | 10:34.37 | 18 | | |
| 1 | 469 | Beverly Woo | 12 | Skyline | 12:07.00 | 19 | | |
| 1 | 462 | Julie Verre | 12 | St. Frances- | | | | |
| | | | | Sacramento | 11:21.5 | 20 | | |
| | 463 | Sarah Grimdman | 10 | Fortuna | 11:29.68 | 21 | | |
| | 484 | Katy McCandless | 11 | Castilleja | 10:50.5 | 22 | | |
| | 475 | Karen Karcher | 11 | Ramona | 11:23.57 | 23 | | |
| | 468 | Stephanie Wagoner | 12 | Clovis West | 11:40.05 | 24 | | |
| | 461 | Julie Dyson | 11 | Casa Roble | 11:11.6 | 25 | | |
| | 472 | Sandra Rodriguez | 12 | Wilson | 11:24.91 | 26 | | |
| | 474 | Sheri Lawson | 11 | Kenjnedy-LA | 11:42.33 | 27 | | |
| | | | | | | | | |

JEFF BOGLE PHONE:(916)332-6453



5114 Madison Avenue • Sacramento, CA 95841

28

3200 METER RUN GIRLS

8:00 PM



Tina Gorbett, Lassen H.S.

Kira Jorgensen (Vista) was at the head of the National outdoor lists through mid-season with her 4:51.03 (1600m) and 10:24.23 (3200m) Arcadia double, with Mary Mendoza (Presentation, San Jose) also very hot off her 2:15.7-4:55.9-10:30.6 distance triple from early May. Jorgensen handled a fresh Mendoza by eleven seconds over 3200m at Arcadia an hour after the amazing Vista soph blasted a 4:51.03 1600m. Katy Mc-Candless (Castilleja, Palo Alto) has rounded into shape slowly this Spring, but was a big Kinney Cross Country Western Regional titlest last Fall. The rest of the placings should involve a reshuffling of the finishers at Arcadia, where ninth place was 10:45.7 in the event. Rayne Cervantes (Montebello) was a Kinney National Cross Country Finalist in the Fall, Melissa Sutton (Newbury Park) was a fifth place finisher in last year's State Meet 3200, with Tina Gorbet (Lassen, Susanville), and Jeanise Eisenman (Calistoga) possible high placers.

State Meet Record: 10:08.14 Cory Schubert (Del Mar, San Jose) at Bakersfield 1983. Frosh: 10:17.1* Vickie Cook (Chaminade, Canoga Park) 1979. Soph: 10:14.78 Vickie Cook (Alemany, Mission Hills) 1980. Junior: 10:12.31 Vickie Cook (Alemany, Mission Hills) 1981. Senior: 10:04.2 Cory Schubert (Del Mar, San Jose) 1983.

| 10:04.2 | Cory Schubert (Del Mar, SJ)-1 | 1983 |
|-----------|--------------------------------------|------|
| 10:06.2* | Cheri Williams (Livermore)-1 | 1978 |
| 10:11.62 | Kirsten O'Hara Palos Verdes)-1 | 1984 |
| 10:11.78 | Vickie Cook (Alemany, Wd Hls)-3 | 1982 |
| 10:12.86 | Laurie Chapman, (Gunder, San Jose)-1 | 1986 |
| 10:15.8* | Eileen Claugus (Rio Amer, Sacto) | 1973 |
| 10:15.99 | Denise Ball (Newbury Park) | 1982 |
| 10:16.38* | Cindy Schmandt (Santa Barbara) | 1979 |
| 10:18.04* | Su-Mei Lee (Eisenhower, Rialto) | 1979 |
| 10:19.10 | Tania Fischer (Chaminade, CP) | 1983 |
| | | |

(*2 mile minus 3.6)

BOYS

8:18 PM



Sven Haug and Jeff Horn, Birmingham H.S.

A monumental struggle could take place here between Paul Thomas (Jesuit, Sacramento) and Marc Davis (San Diego). Davis was the nation's top prep distance runner during the Fall cross country season, winning the Kinney National Prep Championship by 11 seconds over a hilly 5000 meter course. Thomas has come on strong this Spring, winning over Davis at Arcadia over 3200 Meters in a nation-leading 8:53.92 to 8:56.38. Soph Scott Hempel (Walnut) 9:07.04 at Arcadia, Richard Erbes (Glendale) 9:05.19 in 1986 and 10th at State, Scott Cole (Yosemite, Oakhurst) 9:07.99 at Arcadia, Aaron Mascorro (Rosemead) 9:00.10 and 6th in this affair in 1986, and Mason Myers (Vacaville) could all run under 9:00.0. Chris Flanders (Casa Roble, Orangevale) has shown promise during the season.

State Meet Record: 8:44.9y Eric Hulst (Luguna Beach) at San Diego 1975. Frosh: 9:00.8* Eric Hulst (Laguna Beach) 1973. Soph: 8:46.9* Eric Hulst (Laguna Beach) 1974. Junior: 8:41.3* Eric Hulst (Laguna Beach) 1975. Senior: 8:32.7* Jeff Nelson (Burbank) 1979.

| 8:32.7* | Jeff Nelson (Burbank)-2 at Westwood | 1979 |
|---------|--------------------------------------|------|
| 8:40.4* | Eric Reynolds (Camarillo)-1 | 1983 |
| 8:41.0* | Eric Hulst (Laguna Beach)-2 | 1976 |
| 8:41.6* | Thom Hunt (Henry/San Diego) | 1976 |
| 8:42.3* | Ralph Serna (Loara/Anaheim) | 1975 |
| 8:42.9* | Rich Kimball (DeLaSalle/Concord)-1 | 1974 |
| 8:44.95 | Eric Mastalir (Jesuit, Carmichael)-1 | 1986 |
| 8:45.2* | Curtis Beck (Santa Monica)-1 | 1972 |
| 8:46.78 | Jon Butler (Edison/Hunt, Bch)-1 | 1981 |
| 8:48.8* | Chuck Assumma (Eisenhower/Rialto) | 1979 |

(*2 Miles Minus 3.6)

CIF



REEBOK

| # | NAME | GR | AFFILIATION | PREV. MARK | POS | PLACE | MARK |
|------|-------------------|----|-------------------|---------------|-----|-------|------|
| 616 | Shawn Nooran | 12 | Moreau | 9:19.55 | 1 | | |
| 620 | lan Alsen | 11 | Granada Hills | 9:18.02 | 2 | | |
| 6713 | Paul Dacbhauer | 12 | Sir Francis Drake | 9:32.76 | 3 | | |
| 604 | Mason Myers | 12 | Vacaville | 9:07.0 | 4 | | |
| 611 | Brian Williamson | 11 | Westmont | 9:30.8 | 5 | | |
| 603 | Mike Parrott | 12 | Jesuit | 9:18.3 | 6 | | |
| 621 | Greg Lopez | 12 | Hilltop | 9:36.75 | 7 | | |
| 612 | Fernando Villegas | 12 | Half Moon Bay | 9:31.5 | 8 | | |
| 615 | Mike Stone | 12 | Las Lomas | 9:24.24 | 9 | | |
| 619 | Tefere Gebre | 12 | Belmont | 9:31.41 | 10 | | |
| 608 | Scott Cole | 11 | Yosemite-Oakhurst | 9:19.55 | 11 | | |
| 618 | Jeff Korn | 12 | Birmingham | 9:25.11 | 12 | | |
| 609 | Sean Redfield | 12 | Skyline | 10:15.29 | 13 | | |
| 606 | Greg Donson | 12 | McLane | 9:28.90 | 14 | | |
| 601 | Trevor Drummond | 12 | Helix | 9:18.62 | 15 | | |
| 614 | Corey Trovinger | 12 | Acalanes | 9:24.68 | 16 | | |
| 602 | Frank Flores | 12 | Hart | 9:12.84 | 17 | | |
| 610 | Breh Mack | 11 | Carlmont | 9:30.1 | 18 | | |
| 607 | Mark Murillo | 12 | Monache | 9:19.25 | 19 | | |
| 617 | Sabino Miranda | 11 | Bimringham | 9:34.79 | 20 | | |
| 600 | Clark Sandknop | 12 | San Dieguito | 9:26.26 | 21 | | |
| 622 | Aaron Mascarro | | Rosemead | 9:08.45 | 22 | | |
| 605 | Paul Thomas | 12 | Jesuit | 9:04.4 | 23 | | |
| 599 | Chris Lugo | 12 | Valencia | 9:10.54 | 24 | | |
| 623 | Bryan Dameworth | | Agoura | 9:09.78 | 25 | | |
| 624 | Greg Flynn | 12 | West Torrance | 9:11.37 | 26 | | |
| 454 | Bob Quick | | Lassen | 9:43.1 | 27 | | |

JEFF BOGLE PHONE: (916) 332-6453



5114 Madison Avenue • Sacramento, CA 95841

CIF



REEBOK

| | # | NAME | GR | AFFILIATION | MARK | POS | PLACE | MARK |
|---|------|---|----------|-----------------------------|---------------|-------------|--------|------|
| | | /983,984,220,985 | | Los Angeles | 4:03.38 | 1 | | |
| | | Vickie Weaver-Gail S | uther | n-Tiesha Holmes-Ca | amille Mayo | 2 | | |
| | 1007 | /802,554,642,803 Regina Bible-Onnie F | orall | Crawford | 4:01.13 | _ | | |
| | 950 | /701,949,562,627 | ergu | St. Francis- | Laura Hate | 1101 | | |
| | 330 | 7701,040,002,021 | | Mt. View | 3:59.0 | 3 | | |
| | | Joslyn Mack-Liz Lynd | ch-Ka | | Mack | | | |
| | 1010 | /1008,1009,426,287 | | Thousand Oaks | 3:53.52 | 4 | | |
| | | Lisa Noller-Kristen G | illette- | | Manship | _ | | |
| | 996 | /994,512,995,645 | /! h | Locke | 3:46.09 | 5 omilto | | |
| | 1015 | LaTanya Davenport-1/1011,1012,1013, | | Woodbridge | 3:53.40 | 6 | ,,,, | |
| | 1015 | Kaci Keffer-Sandy St | roppe | -Debbie Horon-Krist | | | | |
| | 970 | /739,740,259,213 | | Los Gatos | 3:58.45 | 7 | | |
| | | Kerri Rexford-Tiffany | Hack | ett-Heidee Ruiz-Lez | li Jensen | | | |
| | 991 | /987,988,989,990 | | South Gate | 4:00.87 | 8 | | |
| | 000 | Brigette Eaves-Corin | a Flor | | Socorra Vaz | zquez 9 | | |
| | 929 | /925,926,927,928 Crystal Bigham-Core | v And | Etna Irows-Geanny Jennii | 4:03.2 | | | |
| | | Crystal Digitalii-Core | y And | news-dealing bennin | ngs-ranyn | 14001 | | |
| | 1001 | /997,998,999,1000 | | El Capitan | 4:03.55 | 1 | | |
| | 1001 | Joy Principe-Kim Var | vel-R | aeann Hamilton-Sar | mantha Weis | ser | | |
| | 979 | /976.977.978.634 | | Immanuel | 4:01.33 | 2 | | |
| | | Heide Mierau-Bonnie | Brec | kenridge-Julie Fast- | Sheila Wille | ems | | |
| | 975 | /971,972,973,974 | Vallia | Clovis | 3:59.02 | 3 icea F | lynn | |
| | 050 | Janisaa Richardson- /956,957,958,571 | Keille | Kennedy-Richmond | 13:56:35 | 4 | lyllli | |
| | 909 | Tammi Mayfield-Cyn | thia D | | | | | |
| | 993 | /992.815.814.817 | | Dorsey | 3:48.3 | 5 | | |
| | | O. Dorsey-D. Zimmer | man- | W. Williams-A. Rolfe | | | | |
| | 1019 | /1016,707,1017, Doienna Thomas-Pa | 1018 | Hawthorne | 3:52.94 | 6 cha ^ | dame | |
| | 965 | /962,963,964,650 | uricia | Acalanes | 3:57.69 | 7 | uaiiis | |
| | 300 | Kim Kosturos-Beth K | ilmar- | | | | | |
| • | 955 | /951,952,953,954 | | Washington- | | | | |
| 2 | | | _ | Fremont | 4:00.68 | . 8 | | |
| | 4005 | Stephanie Vollmer-K | ris Ra | rdon-Anita Cooper- | 4:03.16 | rtin 9 | | |
| | 1005 | /643,800,1002,1003 Yolanda Fitch-Angel | Leath | Morse | | | | |
| | | Tolanda Titon-Anger | Loan | 1-Tann Waanewe Che | Wilotto Gapi | | | |
| | 945 | /942,709,943,944 | | Vallejo | 4:04.8 | 1 | | |
| | | Henry Hadassah-Chi | ris Wi | lliams-Sheley Terrell | I-April Allen | | | |
| | 987 | /153,934,935,936 | | Piedmont Hills | 4:01.40 | 2 | | |
| | 000 | Lori Finnerty-Tarsha | Hand | lley-Jennifer Davidso | n-Nicole D | eboe 4 | | |
| | 982 | /945,142,947,629 Shayla Gentry-Laurie | Smit | Valley-Sacramento | Angela Smit | | | |
| | 1025 | /780,241,781,637 | , 011111 | Long Beach Poly | 3:49.75 | 5 | | |
| | .020 | Tracy McCray-Lasha | wn N | 1cBride-Chinyera Ke | nnedy-Crys | stal Irv | ing | |
| | 1024 | /1020,1021,1022, | 1023 | Muir | 3:50.60 | 6 | | |
| | 004 | Adnanne Lett-Kathy | Butler | | vloore | | | |
| | 961 | /146,632,727,960 | | Bishop O'Dowd- Oakland | 3:57.04 | 7 | | |
| | | Michelle Decoux-Kir | n Rho | | | | | |
| | 969 | /966,967,968,225 | | Roosevelt-Fresno | 4:00.41 | 8 | | |
| | | Tricia McGruder-Ch | risty C | | | | s | |
| | 941 | 938,939,940,573 | II - D- | Lincoln-Stockton | 4:03.1 | 9 | | |
| | | Corrie Graetz-Triche | ile Da | wson-nelly barsant | -Lariid Drice | 7 | | |

TRACK TRIVIA

This is truly a California event. The Golden State has the top 13 marks of all-time. One has to go down to 14th and 15th place to find a non-Cal. school. Central of Seat Pleasant, Maryland holds those two positions. Followed by Compton in 16th and then Central again. After that it's Cal. all over again with the next four positions.

30

1600 METER RELAY

GIRLS

8:35 PM



Lisa Miller, Kristine Gillette, Staci Leach and Sharon Manship, Thousand Oaks, H.S.

Hawthorne, with super frosh Kee-Sha Adams on the anchor, should be unbeatable. Muir (Pasadena), Locke (LA), and Northern California 1986 placers Oakland (third) and St. Francis (Mountain View) (fifth) are talented enough to challenge should the Cougars falter in the slightest manner. Morse (San Diego), Dorsey (LA), Poly (Long Beach), sixth in the 86 State affair, Vallejo, eighth in this Meet last June, Thousand Oaks, Valley (Sacramento), Woodbridge, (Irvine), and Clovis are all potential finalists.

State Meet Record: 3:37.71 Kennedy (Granada Hills) (Howard, Cook, Johnson, Howard) at Norwalk 1981.

| 3:37.69 | Muir (Pasadena)-1 at Walnut | 1985 |
|---------|---------------------------------------|------|
| | (Cantrell, Caddell, Franklin, Wilson) | |
| 3:37.71 | Kennedy (Granada Hills)-1 at Norwalk | 1981 |
| | (Howard, Cook, Johnson, Howard) | |
| 3:37.98 | Kennedy (Granada Hills)-1 | 1980 |
| | (Howard, Cook, Howard, Howard) | |
| 3:38.65 | Locke (Los Angeles)-1 | 1984 |
| | (Giddens, Culliver, Sims, Knighten) | |
| 3:39.07 | Manual Arts (Los Angeles) | 1981 |
| | (Holland, Wright, Jackson, Bonty) | |
| 3:39.83 | Poly (Long Beach) | 1980 |
| | (Rambo, Randolph, Smith, Paige) | |
| 3:40.59 | Compton | 1984 |
| | (Bennett, Watson, Hull, Blalock) | |
| 3:41.21 | Hawthorne | 1985 |
| 3:41.33 | Berkeley | 1981 |
| | (Rice, King, Johnson, Rodgers) | |
| 3:41.72 | Dorsey (Los Angeles)-1 | 1982 |
| | (Willis, Peterson, Rolfe, Dawkins) | |

(*mile minus 1.1)



John Montgomery, Independence H.S.

Hawthorne's margin in this event is always just enough, as fourth team member, junior Travis Hanna, can handle the anchor runner of any Golden State relay squad that will be close in the final 100 meters. Hawthorne is going after an unprecendented fifth consecutive title in this event. No other California school has won more than two relay titles in an event since the switch was made to the 400 Meter and 1600 Meter distances in 1968. Simi, Independence (San Jose), Muir (Pasadena), Morningside (Inglewood), Logan (Union City), Thousand Oaks, Tokay (Lodi), Merced, Santa Rosa, and Dorsey will battle behind the Courgars.

State Meet Record: 3:08.94 Berkeley (Walker, Richardson, Murray, Robinson) at Norwalk 1981.

| 3:07.40 | Hawthorne at Austin | 1985 |
|------------|--|------|
| | (Graham, Marsh, Kelly, Thomas) | |
| 3:08.94 | Berkeley-1 | 1981 |
| | (Walker, Richardson, Murray, Robinson) | |
| 3:09.45 | Hawthorne-1 | 1983 |
| | (Graham, Young, Kelly, Thomas) | |
| 3:10.11 | Hawthorne-1 | 1983 |
| | (McGee, Torrance, Kelly, Thomas) | |
| 3:10.33 | Perris | 1983 |
| | (Flenaugh, Stamps, Jackson, Harris) | |
| 3:10.37 | Centennial (Compton)-1 | 1980 |
| | (Graham, Ware, Jackson, Turner) | |
| 3:10.42 | Berkeley | 1980 |
| | (Dotson, Richardson, Walker, Robinson) | |
| 3:10.47* | Banning (Wilmington)-1 | 1978 |
| | (Davis, Caesar, Blalock, Lewis) | |
| 3:11.10 | Poly (Long Beach) | 1981 |
| 3:11.32 | Compton | 1980 |
| | (Davis, Taylor, Smith, Barksdale) | |
| (*Mile Mir | nus 1.1) | |
| | | |




REEBOK

| | | | | | | | | 4 |
|---|-----|--|--------|-----------------------------------|-----------------------|-------------|-------|------|
| | # | NAME | GR | AFFILIATION | PREV. MARK | POS | PLACE | MARK |
| | 35 | /31,32,33,34 Todd Lawrence-Jeff | Lavne | Oakland es-Erickson Grant-N | 3:24.73 ate Wright | 1 | | |
| | 125 | /121,122,123,124 Marcus Guerro-Chae | | Berkeley | 3:19.46 | 3 | | |
| | 120 | /116,117,118,119 Sack Vanburen-Rob | | Ygnacio Valley | 3:17.18 | 4 | | |
| | 105 | /101,102,103,104 Mike Phillips-Ray Gl | | Morningside | 3:13.40 | 5 | | |
| | 70 | /66,67,68,69 Robert Stewart-Darn | | Compton | 3:16.58 | 6 | | |
| | 50 | /46,47,48,49 David Wilson-David | | Reseda | 3:18.87 | 7 | | |
| | 40 | /36,37,38,39 Tracy Rose-Steve M | | Overfelt | 3:21.05 | 8 | | |
| | 25 | /21,22,23,24 Anthony Jefferson-Si | | Bakersfield-East | 3:24.11 | 9 perry | | |
| - | 004 | | - | | | | | |
| | 924 | /920,921,922,923 Quentin Terkilosen-N | Mike 1 | Williams Ferkilosen-Justin Sot | 3:24.8 telo-Ron De | 1 los Sa | antos | |
| | 919 | /116,917,918,164 John Montgomery-H | | Independence | 3:21.95 | 2 | | |
| | 10 | /6,7,8,9 Darnell Jynes-Danny | | Merced | 3:19.56 | 3 | | |
| | 60 | /56,57,58,59 Calvin Holmes-Alvin | | Carson | 3:17.80 | 4 | | |
| | 85 | /81,82,83,84 Curtis Conway-Robe | | Hawthorne | 3:13.48 | 5 ah | | |
| | 65 | /61,62,63,64 David Flores-Sean F | | Taft-Woodland Hills | 3:16.06 | 6 | | |
| | 110 | /106,107,108,109 Jeff Sorkness-Rob M | | Santa Rosa | 3:18.36 | 7 | | |
| | 15 | /11,12,13,14 Larry King-Ronnie B | | Hiram Johnson | 3:20.10 | 8 | | |
| | 100 | /96,97,98,99 Mike Mercer-Doug E | | Poway | 3:23.26 | 9 | | — |
| | 30 | /267,27,28,29 Darin Maiden-Jason | Broo | Bakersfield-South | 3:25.34 | 1 | | |
| | 95 | /91,92,93,94 Frank Davis-Ken Big | | Mount Miguel | 3:22.26 | 2 | | |
| | 5 | /1,2,3,4 Jeff Elemons-Max E | | Tokay | 3:19.9 | 3 er | | |
| | 115 | /111,112,113,114 Nathan Sutton-Brand | | James Logan | 3:17.83 | 4 | | |
| | 80 | /76,77,78,79 Robert Harris-Kevin | | Simi Valley | 3:14.94 | 5 | | |
| | 75 | /71,72,73,74 Jason Gray-Corey E | | Muir | 3:15.14 | 6 | | |
| | 55 | /51,52,53,54 Rod Jones-Ron Mar | | Banning | 3:18.29 | 7 | | |
| | 18 | /16,17,19,20 Rodney Croizer-Billy | | Edison-Fresno | 3:19.94 | 8 e | | |
| | 90 | /86,87,88,89 | laalia | Morse | 3:22.51 | 9 | | |

TRACK TRIVIA

Ken Bailey-George Jackson-Herb Henry-Michael Stevenson


Who would win an all-time 1600 relay between the states? Well California would, but it would be a close race. Cal. edges Texas and Pennsylvania, 3:02.06 to 3:02.24 to 3:02.86. The winning team members are Henry Thomas, Hawthorne, Bill Green, Cubberly, Danny Everett, Fairfax and Chip Rish of Marina.



COMPETE WITH A CLASSIC

PACER TRACK AND FIELD EQUIPMENT • 5741 ROSTRATA AVENUE • BUENA PARK, CA 90621 • (714) 739-3317





BRENT BURNS/Acalanes

At 6′ 3½″ and 180 pounds, this Berkeley bound senior not only is the national polevault leader, but looks the part as well. Burns tops the nation's prep vaulters with a leap of 17′ 4½″. However he is still looking to beat his lifetime best of 17′ 6″ set last year.

After winning this meet as a sophomore, Brent looked to be a sure three time champion. However he had an off day last year in Norwalk and finished in a tie for second, managing only a 15′ 4″ vault.

Coached by Scott Brady-Smith, Burns has gone undefeated this season. His big wins include, Arcadia, Bruce Jenner, L.A. Times and the National Junior Indoor meet. Brent hopes to clear 18' in the state meet and at the Golden West Invitational.

What does the future hold? Possibly the decathlon. Along with good natural speed the Acalanes senior has thrown over 50' in the shot and has high jumped 6' 2".



MARY MENDOZA/ Presentation

Currently ranks second in the state and third in the nation at 3200 and 1600 meters. Her best marks came in an outstanding triple at the Central Coast Section "Top 8" meet. In that contest she ran 10:30.4 for 2 miles, 2:15.7 for two laps and a mile in 4:54.9.

A very strong runner, she has run 17:35 for 5k in cross country. She is the leading threat to Kira Jorgenson's dominance in the long races. Third in the state 3200 last year, Mary would like to end her prep career with a victory in Sacramento.

Mendoza is an honor student. Very active she is president of the Letterman Club, Spanish Club and her chapter of S.A.A.D. (Students Against Alcohol and Drugs. Next fall she will join Stanford's distance stable on an athletic scholarship.



MARC DAVIS/San Diego

The nation's best prep cross country runner hopes a trend continues. In 1985 he was 9th in the state 3200 timing 9:18.50. In 86 he dropped four places and 20 seconds, taking 5th in 8:58.92. So if all goes well 87 will produce a new meet record of 8:38 and a gold medal.

Neither is out of the question for the 6' 1" 130 lb. senior. Currently he leads the nation at 1500 meters (3:53.78) and is second at 3200 (8:56.38). Add that kind of speed to the country's best 5k harrier and you have the tools to be the best.

Running with the best is something Marc has done since his sophomore year. In 85 he captured the frosh/soph race at the Kinney Western Regional and he has continued to pile up first and honors from there.

After high school he will attend the University of Arizona where he hopes to prepare for the 1992 Olympics. Once college is done, he wants to continue running and, of course, be the best.



KIRA JORGENSON/Vista

The latest distance prodigy. Only a sophomore, Kira has already established her credentials as one of the nation's best. Currently she ranks second in the country at both 3200 and 1600 meters with marks of 4:51.23 and 10:24.68.

She has successfully doubled at Mt. SAC. and at Arcadia. Can she do it at state and how many times before she graduates? To date the feat has been done only twice. Once by Livermore's Cheri Williams (78) and one time by Del Mar's (San Jose) Cory Schubert (83).

Described as outgoing and respected by coach Ed Mathews, Kira does more than just run. An A student, she is also very active in drama. Her goal, to go to the Olympics in 92, possibly at 5,000 or 10,000 meters.



McARTHUR ANDERSON/ Bakersfield

The year 1987 will go down as the year for field events at Bakersfield High. They lead the state and nation in the female throws and they also possess the best horizontal jumper in the country in senior Mac Arthur Anderson.

Mac leads California in the triple jump at 51' 4" and is second in the long jump at 24' 1½". Nationally he is second in the triple and fourth in the long. Kieth Holley of Virginia has better indoor marks in both events, but had yet to surpass Anderson outdoors at press time.

As he dashes back and fourth between the jumps Anderson also finds time to do some fine hurdling. He has run marks of 14.2, at the Lemore Relays and at the Kern Relays he timed 14.3.



STACY RODGERS/ Hiram Johnson

Starting by qualifying for the state meet as a freshman, this lithe sprinter has established herself as one of the best sprinters in Sac-Joaquin section history. This season she has been among the state leaders all season. Her best marks are 11.5h (100), 24.24 (200), 56.81 (400) and has anchored the 400 relay team to a best of 48.4h.

She has also qualified for the state meet in the long jump each year she has been competing. She was sixth in that event as a sophomore and third last year. To date she has improved her best to 19'1", capturing the section title.

She has come on strong, improving her time in all events, since a disappointing Arcadia meet. Her current marks make her a gold medal contender in each individual event.




KRIS KOCHEL/Ventura

Each season there's always a "Rocky story" of sorts in the state meet. You know, somebody who overcomes a great hardship and spirits themselves over the odds to take the gold. Well this year's candidate appears to be state 800 leader Kris Kochel.

After finishing sixth last year in 2:11.1, Kris set her sights on becoming state champ. Things started out great as she timed 2:12.38 in March. However disaster struck. She came down with a stress fracture and had to layoff the entire month of April.

She started running again the first week in May and easily won her league meet in 2:16. As of May 15th the goals were the same. Run under 2:10 and win the state meet.

A fine all-around runner, Kris has a best of 5:14 in the mile and 58.7 in the 400. She is as tough in the classroom as she is on the track, achieving a 4.0 grade point average.




STEVE LEWIS American/Fremont

Southern Cal's loss was Nor-Cal's gain when Steve Lewis moved from Banning High in L.A. to American in Fremont. After running 47.7 for Banning as a tenth grader, Lewis began to mature capturing the state meet for American

last year in a time of 46.5.

This year the 6' 3" 185 lbs. senior is ranked as the nation's leader with a time of 46.70. Lewis clocked that mark in winning the Arcadia meet. To date this season Lewis has been beaten to the tape only once and that was at the Pathmark Indoor meet.

So want is next for this UCLA bound heir apparent to John Smith and Wayne Collett? Well, he plans first to defend his state title. After that he hopes to lower the national interscholastic record of 45.5 at the Golden West or the TAC's. After that? Maybe chase the 44.5 all-time prep best of Washington's Darrell Robinson, perhaps in Europe.



QUINCY WATTS/Taft

Last year, as a sophomore, Quincy Watts won the state meet 200. He practically won the state team title by himself, having scored in two sprints and anchoring a 400 relay team that took second. California Hi Prep of the Year, All-American, the fastest 15-year-old furlong runner in world history with a best of 20.97, everything you could want? Almost.

The new sprint king's crown had one jewel missing. The 100 meters. Watts missed having it all by just two-hundredths of a second. He was edged out by senior Ron McCree of Madera. Described by his coach, Tom Steveson as once in a lifetime talent, the 6' 21/2", 192 lb. sprint sensation, aims to have it all in 87.

In 87 he is second in the nation in the 100 (10.51), first at 200 (20.89), and has anchored his school's 400 and 1600 relay teams to the states third best performances. "Team Watts" adds up to 32 points on the dope sheet. Last year Taft/Watts won with 26.



DAWN DUMBLE/ Bakersfield

What does it take to be a state or national leader in a technical event like the shot or discus? It takes tremendous talent and years of hard work to perfect one's technique. So what do you say about a person who leads the nation as a freshman? Amazing!!!

Bakersfield's Dawn Dumble not only leads the nation in the discus (157' 6") and the state in the shot (45' 4"), she is the greatest freshman thrower ever. Dawn's best event is the discus where she now holds the national frosh mark as

well as the country's best mark.

This season she has gone against the best in both events and has not lost to a California prep. Among her double victories are the Fresno Relays and of course the prestigious Arcadia invitational.

"Good service. good coverage, good price-

That's State Farm ınsurance."



BILL BATCHELDER 8925 Folsom Blvd., Suite B Sacramento, CA 95826

(916) 361-3114

JIM LOBSITZ 3013 El Camino Ave. P.O. Box 215013 Sacramento, CA 95821 (916) 488-2212

Like a good neighbor, State Farm is there.

State Farm Insurance Companies . Home Offices: Bloomington, Illinois





BOYS

| Manual Arts, Los Angeles 25 Otto Fritsch Fresno High Manual Arts, Los Angeles 37½ Otto Fritsch YMCA Field, Los Angeles Coalinga 25 Charles Geer Berkeley Pasadena 25 George Main Sacramento Fair Manual Arts, Los Angeles 21 Si Foster San Bernardino High Los Angeles 18 Glenn Whittle Bakersfield Fair Lincoln, Los Angeles 17 Tommy Davis Berkeley Huntington Beach 16 Ray Walker Stockton Fair Hollywood 17½ William Paige Occidental College, Los Angeles Manual Arts, Los Angeles 26 Sid Foster Taft High Manual Arts, Los Angeles 16 Sid Foster Stanford Stadium Polytechnic, Los Angeles 17 Edward Leahy Los Angeles Colliseum Glendale 35 Norman Hayhurst Modesto High Polytechnic, Long Beach 21 Norman Barker Seima High San Diego 22¾ Glenn Broderick Los Angeles Colliseum Sacramento (Tie) 11 Lawrence Janssen Berkeley | 4/3/15 4/8/16 4/28/17 4/27/18 4/26/19 4/24/20 4/30/21 5/6/22 5/12/23 5/10/24 5/9/25 5/8/26 |
|---|---|
| Manual Arts, Los Angeles Coalinga 25 Charles Geer Pasadena 25 George Main Sacramento Fair Manual Arts, Los Angeles Lincoln, Los Angeles Los Angeles Los Angeles Los Angeles Los Angeles Los Angeles San Diego Los Angeles Coliseum Los Angeles Coliseum Los Angeles Coliseum | 4/28/17 4/27/18 4/26/19 4/24/20 4/30/21 5/6/22 5/12/23 5/10/24 5/9/25 |
| Pasadena 25 George Main Sacramento Fair Manual Arts, Los Angeles 21 Si Foster San Bernardino High Los Angeles 18 Glenn Whittle Bakersfield Fair Lincoln, Los Angeles 17 Tommy Davis Berkeley Huntington Beach 16 Ray Walker Stockton Fair Hollywood 17½ William Paige Occidental College, Los Angeles Manual Arts, Los Angeles 26 Sid Foster Taft High Manual Arts, Los Angeles 16 Sid Foster Stanford Stadium Polytechnic, Los Angeles 17 Edward Leahy Los Angeles Coliseum Glendale 35 Norman Hayhurst Modesto High Polytechnic, Long Beach 21 Norman Barker Selma High San Diego 22% Glenn Broderick Los Angeles Coliseum | 4/27/18 4/26/19 4/24/20 4/30/21 5/6/22 5/12/23 5/10/24 5/9/25 |
| Manual Arts, Los Angeles 21 Si Foster San Bernardino High Los Angeles 18 Glenn Whittle Bakersfield Fair Barkers Glenn Whittle Bakers Glen Fair Barkers Glenn Whittle Bakers Glen Fair Barkers Glenn Whittle Barkers Glenn Whittle Barkers Glenn | 4/26/19 4/24/20 4/30/21 5/6/22 5/12/23 5/10/24 5/9/25 |
| Los Angeles 18 Glenn Whittle Bakersfield Fair Lincoln, Los Angeles 17 Tommy Davis Berkeley Huntington Beach 16 Ray Walker Stockton Fair Hollywood 17½ William Paige Occidental College, Los Angeles Manual Arts, Los Angeles 26 Sid Foster Taft High Manual Arts, Los Angeles 16 Sid Foster Stanford Stadium Polytechnic, Los Angeles 17 Edward Leahy Los Angeles Collseum Glendale 35 Norman Hayhurst Modesto High Polytechnic, Long Beach 21 Norman Barker Selma High San Diego 22¾ Glenn Broderick Los Angeles Collseum | 4/24/20 4/30/21 5/6/22 5/12/23 5/10/24 5/9/25 |
| Lincoln, Los Angeles 17 Tommy Davis Berkeley Huntington Beach 16 Ray Walker Stockton Fair Hollywood 17½ William Paige Occidental College, Los Angeles Manual Arts, Los Angeles 26 Sid Foster Taft High Manual Arts, Los Angeles 16 Sid Foster Stanford Stadium Polytechnic, Los Angeles 17 Edward Leahy Los Angeles Coliseum Glendale 35 Norman Hayhurst Modesto High Polytechnic, Long Beach 21 Norman Barker Selma High San Diego 22¾ Glenn Broderick Los Angeles Coliseum | 4/30/21 5/6/22 5/12/23 5/10/24 5/9/25 |
| Huntington Beach 16 Ray Walker Stockton Fair Hollywood 17½ William Paige Occidental College, Los Angeles Manual Arts, Los Angeles 26 Sid Foster Taft High Manual Arts, Los Angeles 16 Sid Foster Stanford Stadium Polytechnic, Los Angeles 17 Edward Leahy Los Angeles Coliseum Glendale 35 Norman Hayhurst Modesto High Polytechnic, Long Beach 21 Norman Barker Selma High San Diego 22¾ Glenn Broderick Los Angeles Coliseum | 5/6/22 5/12/23 5/10/24 5/9/25 |
| Hollywood 17½ William Paige Occidental College, Los Angeles Manual Arts, Los Angeles 26 Sid Foster Taft High Manual Arts, Los Angeles 16 Sid Foster Stanford Stadium Polytechnic, Los Angeles 17 Edward Leahy Los Angeles Colliseum Glendale 35 Norman Hayhurst Modesto High Polytechnic, Long Beach 21 Norman Barker Selma High San Diego 22% Glenn Broderick Los Angeles Colliseum | 5/12/23 5/10/24 5/9/25 |
| Manual Arts, Los Angeles 26 Sid Foster Taft High Manual Arts, Los Angeles 16 Sid Foster Stanford Stadium Polytechnic, Los Angeles 17 Edward Leahy Los Angeles Coliseum Glendale 35 Norman Hayhurst Modesto High Polytechnic, Long Beach 21 Norman Barker Selma High San Diego 2234 Glenn Broderick Los Angeles Coliseum | 5/10/24 5/9/25 |
| Manual Arts, Los Angeles 16 Sid Foster Stanford Stadium Polytechnic, Los Angeles 17 Edward Leahy Los Angeles Coliseum Glendale 35 Norman Hayhurst Modesto High Polytechnic, Long Beach 21 Norman Barker Selma High San Diego 22% Glenn Broderick Los Angeles Coliseum | 5/9/25 |
| Polytechnic, Los Angeles 17 Edward Leahy Los Angeles Coliseum Glendale 35 Norman Hayhurst Modesto High Polytechnic, Long Beach 21 Norman Barker Selma High San Diego 22% Glenn Broderick Los Angeles Coliseum | |
| Glendale 35 Norman Hayhurst Modesto High Polytechnic, Long Beach 21 Norman Barker Selma High San Diego 2234 Glenn Broderick Los Angeles Coliseum | |
| Polytechnic, Long Beach 21 Norman Barker Selma High San Diego 22% Glenn Broderick Los Angeles Coliseum | |
| San Diego 22% Glenn Broderick Los Angeles Coliseum | 5/7/27 5/5/28 |
| | 5/11/29 |
| | 5/10/30 |
| San Diego (Tie) 11 Glen Broderick | 37 107 00 |
| Santa Ana 11 G.A. "Tex" Oliver | |
| Polytechnic, Los Angeles 19½ Edward Leahy Visalia | 5/23/31 |
| Polytechnic, Long Beach 22½ Norman Baker Modesto Junior College | 5/2/32 |
| Central, El Centro 18 J.H. Armstrong Los Angeles Coliseum | 5/20/33 |
| Muir, Pasadena 15½ Albion Walton Edwards Stadium, Berkeley | 5/26/34 |
| Fullerton 14 Harold Lang Ratcliffe Stadium, Fresno | 5/25/35 |
| Muir, Pasadena 18 Albion Walton Gridley High | 5/23/36 |
| Jefferson, Los Angeles 23½ Harold Edelson Wilson High, Long Beach | 5/22/37 |
| San Diego 18½ Glenn Broderick San Benito High, Hollister | 5/28/38 |
| Bakersfield 16 "Cap" Haralson Los Angeles Coliseum | 5/27/39 |
| Bakersfield 18½ "Cap" Haralson Visalia High | 5/25/40 |
| Edison, Fresno 22 Harld Bicknell Spartan Stadium, San Jose | 5/24/41 |
| Redondo 21 Harold Grant Compton College | 5/25/46 |
| Washington, Los Angeles 24 Gail Wyatt Visalia High | 5/31/47 |
| Jordan, Los Angeles 22 Bill Zazueta Edwards Stadium, Berkeley | 5/29/48 |
| Jefferson, Los Angeles 28½ Estel Johnson Los Angeles Coliseum | 5/28/49 |
| Jefferson, Los Angeles 40 Estel Johnson Hughes Stadium, Sacramento | 5/27/50 |
| Jefferson, Los Angeles 16½ Estel Johnson Edwards Stadium, Berkeley Jefferson, Los Angeles 30½ Estel Johnson Los Angeles Coliseum | 5/26/51 5/24/52 |
| Jefferson, Los Angeles 30½ Estel Johnson Los Angeles Coliseum Manual Arts, Los Angeles 16 3/5 Charles Toney Ratcliffe Stadium, Fresno | 5/29/53 |
| Manual Arts, Los Arigeres 1637 Charles Toney Hartine statulini, riesano Alameda 19 Lewis Jolley Edwards Stadium, Berkeley | 5/29/54 |
| Centennial, Compton 29 Bill Los Angeles Coliseum | 5/28/55 |
| Jefferson, Los Angeles 24 2/3 Estel Johnson Chico State College | 6/2/56 |
| Berkeley 23 Rich Hacker Edwards Stadium, Berkeley | 6/1/57 |
| Compton (Tie) 11 Ernest Hartman Veterans Stadium, Long Beach | 5/31/58 |
| Manual Arts, L.A. (Tie) 11 Charles Toney | |
| Polytechnic, Long Beach 14 Leon Forman Memorium Stadium, Bakersfield | |
| Jordan, Los Angeles 15 Jesse Flores Stanford | Stadium |
| Centennial, Compton 11 Bill Gill East Los Angeles College | |
| Jefferson, Los Angeles 14 John Childress Modesto Junior College | 6/2/62 |
| Edison, Fresno 15 Frank Fletcher Edwards Stadium, Berkeley | 5/31-6/1/63 |
| Jefferson, Los Angeles (Tie) 13 Andy Bakjian Los Angeles Coliseum | 6/5-6/6/64 |
| Polytechnic, Long Beach (Tie) 13 Leon Forman | |
| Polytechnic, Long Beach 19 Leon Forman Memorial Stadium, Bakersfield | 6/4-5/65 |
| Dorsey, Los Angeles 22 Rod richard Edwards Stadium, Berkeley | 6/3-4/66 |
| Muir, Pasadena 26 Walter Opp Balboa Stadium, San Diego Centennial. Compton 26 Bill Gill Edwards Stadium, Berkeley | 6/2-3/67 |
| | 5/31-6/1/68 |
| | 6/6-7/69 6/5-6/70 |
| Los Altos 29 Leo Long Edwards Stadium, Berkeley Lompoc 13 Frank Hiatt UCLA | 6/4-5/71 |
| Sacramento 18* Scott Bingham Oroville High | 6/1-2/72 |
| Wilson, San Francisco 20 Adam Banks Woodland High | 6/1-2/73 |
| Muir, Pasadena 23* Walter Opp Memorial Stadium, Bakersfield | 5/31-6/1-74 |
| Harry Ells, Richmond 22 Sylvester Greenwood San Diego | 6/6-7/75 |
| Hamilton, Los Angeles 12 Gene Broadwater U.C. Berkeley | 6/4-5/76 |
| Pasadena 26 Bob Pruitt UCLA | 6/3-4/77 |
| El Camino, Oceanside 16 Nill Kovacevich Memorial Stadium, Bakersfield | 6/2-3/78 |
| Pasadena 16 Art Large Hughes Stadium, Sacramento | 6/1-2/79 |
| Berkeley 41 Willie White Edwards Stadium, Berkeley | 6/6-7/80 |
| Berkeley 58 Willie White Cerritos College, Norwalk | 6/5-6/81 |
| Crenshaw, L.A. (Tie) 20 Bob Volles Hughes Stadium, Sacramento | 6/4-5/82 |
| Mission Viejo (Tie) 20 Gene Gurley | |
| Hawthorne 40* Kye Courtney Memorial Stadium, Bakersfield | 6/4/83 |
| Hawthorne 52 Kye Courtney Los Angeles Coliseum | 6/2/84 |
| Hawthorne 29 Kye Courtney Sacramento | |
| Taft, Woodland Hills 26 Tom Stevens Norwalk | |


No meets held 1941-1945, World War II.
*Reported figures for finals. Scoring system used was 5-3-2-1 from 1915 to 1928, 5-3-2-1½ for 1929 from 1931 to 1965, 6-4-3-2-1 from 1966 to 1979, and 10-8-6-5-4-3 since 1980.

GIRLS

| Berkeley | 13 | Willie White | Memorial Stadium, Bakersfield | 5/31-6/1/74 |
|-------------------------|----|-----------------|-------------------------------|-------------|
| Washington, Los Angeles | 22 | Arnice Reddick | San Diego | 6/6-7/75 |
| Berkeley | 20 | Willie White | U.C. Berkeley | 6/4-5/76 |
| Locke, Los Angeles | 14 | Addie Cornelius | UCLA | 6/3-4/77 |
| Hill, San Jose | 16 | John Johnigan | Memorial Stadium, Bakersfield | 6/2-3/78 |
| Westchester | 24 | Pat Nordell | Hughes Stadium, Sacramento | 6/1-2/79 |
| Kennedy, Granada Hills | 48 | Dixie Griffen | Edwards Stadium, Berkeley | 6/6-7/80 |
| Berkeley | 64 | Willie White | Ceritos College, Norwalk | 6/5-6/81 |
| Berkeley | 48 | Willie White | Hughes Stadium, Sacramento | 6/4-5/82 |
| Berkeley | 29 | Willie White | Memorial Stadium, Bakersfield | 6/4/83 |
| Woodside | 38 | Susie Wilson | Los Angeles Coliseum | 6/2/84 |
| Muir, Pasadena | 55 | Jim Brownfild | Sacramento | |
| Hawthorne | 40 | Kye Courtney | Norwalk | |

Scoring systems used were 5-3-1 in 1974, 5-4-3-2-1 from 1976 to 1979, and 10-8-6-4-2-1 since 1980.

\$20.00 REWARD Dead or Alive



Collect your reward by apprehending an old, tired, or dead Casio (or other alias) watch used for running or jogging, and deliver it, dead or alive, to this store's Deputy Marshall or to Marshall McClelland as a trade-in on the ACCUSPLIT 934TURBO (our best runner's watch) or the ACCUSPLIT 790XM (our best stopwatch).

Upon delivery to the ACCUSPLIT Territorial Jail in San Jose, your old, tired watch will be donated to Special Olympic athletes who need a watch. Dead watches will be respectfully disposed of. (We have twice-a-week pick-up).

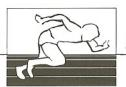
Marshall McClelland may put some watches on public display so that young runners are not led down the wrong trail when making their first runner's watch purchase.

ACCUSPLIT

Marshall McClelland, ACCUSPLIT Territorial Jail 2290A Ringwood Avenue, San Jose, CA 95131, 1-408-263-8228

Deliver your old runner's watch, Dead or Alive to a Deputy Marshall at:

1987 SEASON



HIGHLIGHTS



The opening laps of the Boys' Invitational 3000 at the Mt. SAC Relays (Friday). Among the front runners are **Brian Dameworth** (Angoura freshman, who holds the national indoor freshman 2-mile record) and **Anthony Williams** (Hueneme H.S., Port Hueneme).




Marcus Robertson of Muir H.S. (Pasadena — Southern Section) leads the troops to the wire in the 800m at the Arcadia Inv. Also finishing are Craig Olsen (El Dorado, Placentia), Antonio Houston (Locke, Los Angeles), and James Fraser (Monte Vista, San Diego).



Down to the wire in the 400R at the Mt. SAC Relays, (from the left), **Quincy Watts** chases **Ricky Ervins** of Muir who in turn is chasing **Curtis Conway** of Hawthorne.

Laurie Smith of Valley, Elk Grove (Sac-Joaquin) leads Cordova's Tammy Wagner in winning the 100lh at the Sacramento County Meet, in a time of 14.6.






Rick Fuller of Arroyo H.S. (El Monte-Southern Section) has thrown 62' which puts him up with top group in the state.

| 4 | POLE VAULT/Boys | | | | | |
|---|---|-----------------|---|-----------------|---|--|
| | 1957 Voyce Hendrix (Riverdale) | 13-6 | 1981 Antonio Dobbins (Burroughs, Ridgecrest) | 180-10 | 1975 Johnny Washington (Fremont, L.A.) | 7-0 |
| | 1958 JohnRose (Hoover, Glendale) | 14-1 | 1982 Antonio Dobbins (Burroughs) | 191-1 | 1976 John Lane (American, Fremont) | 6-11 |
| | 1959 Bob Looney (Santa Barbara) | 13-8¾ | 1983 Barry Estes (Clovis) | 183-4 | 1977 Dennis Smith (Santa Monica) | 7-2 |
| | 1960 Mike Flanagan (Ganesha, Pomona) Gary Dow (Anaheim) | 13-3 | 1984 Tambi Wenj (Fountain Valley) | 185-11 | 1978 Brad Harris (Los Alamitos) | 6-11 |
| | 1961 Mike Graves (El Cajon) | 14-21/4 | 1985 Brian Bluetreich (Capistrano Valley, Mission Viejo) | 203-4 | 1979 Lee Balkin (Glendale) 1980 Greg Denby (Crenshaw, L.A.) | 7-3¼ 6-10 |
| | 1962 Eric Berge (Costa Mesa) | | 1986 Jeff Hooper (Del Campo, Fair Oaks) | 187-4 | 1981 Anthony Caire (Pius X, Downey) | 7-1 |
| | Bob Richardson (Ganesha, Pomona) | 337223 | | | 1982 Maurice Crumby (Balboa, San Francisco) | 7-2 |
| | 1963 Bill Fosdick (Hill, San Jose) 1964 Paul Wilson (Warren, Downey) | 14-8¾ 15-4¼ | | | 1983 Kenny Burke (Westlake) 1985 Mark Webster (Homestead, Cupertino) | 7-0 ⁷ 6-9 |
| | 1965 Paul Wilson (Warren) | 15-61/2 | SHOT PUT/Girls | | 1986 Derrick Moore (Millikan, Long Beach) | 6-10 |
| | 1966 Wayne Meyes (Foothill, Sacramento) | 15-03/4 | 1974 Kathy Devine (Mission Bay, San Diego) | 47-41/2 | | |
| | 1967 Tom Reynolds (Morningside, Inglewood) | 14-10 | 1975 Kathy Devine (Mission Bay) | 42-33/4 | | |
| | 1968 Steve Smith (South, Torrance) 1969 Steve Smith (South) | 15-3½ 16-0 | 1976 Becky Daniel (Newport Harbor) | 42-93/4 | LONG JUMP/Girls | |
| | 1970 Tom Lindsay (LaSierra, Carmichael) | 14-101/2 | 1977 Debra Thorntana (Sacramento) 1978 Kerry Zwart (Crescenta Valley) | 43-9 45-11½ | 1974 Jodi Anderson (Washington, L.A.) | 19-7 |
| | 1971 Tim Quinn (Monroe, Sepulveda) | 15-2 | 1979 Susie Ray (Villa Park) | 48-41/2 | 1975 Jodi Anderson (Washington, L.A.) | 19-61/2 |
| | 1972 Hubert Black 1973 Tim Curran (Crispi, Encino) | 15-2 16-2¾ | 1980 Natalie Kaaiawahia (Fullerton) | 48-41/2 | 1976 Jodi Anderson (Washington, L.A.) | 20-01/4 |
| | 1974 Jim Knaub (Lakewood) | 10-274 | 1981 Natalie Kaaiawahia (Fullerton) 1982 Natalie Kaaiawahia (Fullerton) | 51-8½ 50-3 | 1977 Lisa Gourdine (El Toro) 1978 Kathy Hayes (Madera) | 19-1 19-3 |
| | 1975 Kieth Schimmel (Villa Park) | 15-6 | 1983 Natalie Kaaiawahia (Fullerton) | 52-71/2 | 1979 Gwen Loud (Westchester) | 20-41/2 |
| | 1976 Tim Hintnaus (Aviation, Redondo Beach) 1977 Anthony Curran (Crespi, Encino) | 15-2 16-0 | 1984 Pam Alexander (Arlington) | 46-31/2 | 1980 Marlene Harmon (Thousand Oaks) | 20-83/4 |
| | 1978 Anthony Curran (Crespi) | 17-01/4 | 1985 Elaina Oden (Irvine) 1986 Brandi Gail (Rowland, Hacienda Hills) | 46-11¾ 45-2¼ | 1981 Chris Mose (El Cajon) 1982 Wendy Brown (Woodside) | 18-10¼ 19-10½ |
| | 1979 Clark Eliot (Bellflower) | 15-6 | 1980 Biandi Gali (nowland, nacienda nilis) | 45-274 | 1983 Gail Devers (Sweetwater) | 19-6 |
| | 1980 Greg Stull (Troy, Fulleton) | 15-10 | | | 1984 Wendy Brown (Woodside) | 20-93/4 |
| | 1981 Doug Wicks (South, Bakersfield) 1982 Scott Christensen (Acalances) | 15-2 15-6 | TRIPLE JUMP/Girls | | 1985 Yvette Roberts (Washington Union, Easton) | 19-1 20-4 ³ / ₄ |
| | 1983 Mike Kibort (Saratoga) | 15-6 | 1982 Wendy Brown (Woodside) | | 1986 Madette Smith (Quartz Hills) | 20-4% |
| | 1984 Moen Ivar (Los Gatos) | 16-2 | 1983 Wendy Brown (Woodside) | 40-3 | | |
| | 1985 Brent Burns (Acalanes, Lafayette) 1986 Steve Toney (Menlo-Atherton, Atherton) | 16-2 16-2 | 1984 Wendy Brown (Woodside) | 42-101/2 | CHOT DUT /Paus | |
| | 1980 Steve Toney (Memo-Atherton, Atherton) | 10-2 | 1985 Shiela Hudson (Rio Linda) | 41-10w | SHOT PUT/Boys | 200220 |
| | | | 1986 Felicia Harris (San Lorenzo) | 40-2 | 1957 Clark Branson (Pasadena) 1958 Jack Slocombe (Millikan, Long Beach) | 64-03/4 |
| | | | | | 1959 Mike Parker (Turlock) | 57-8 |
| | DISCUS/Girls | | LONG HIMP /P | | 1960 Mattahew Baggett (Berkeley) | 60-7 |
| | 1976 Kathy Middleton (Poway) | 134-5 | LONG JUMP/Boys | | 1961 Bill Pace (El Rancho, Pico Rivera) 1962 Jim O'Brien (DeAnza, Richmond) | 64-3½ 62-2¼ |
| _ | 1977 Karen Stampfil (Lassen, Susanville) | 137-8 | 1957 Luther Hayes (Lincoln, San Diego) 1958 Steve Rogers (Brawley) | 23-81/2 | 1963 Bruce Wilshelm (Fremont, Sunnyvale) | 63-434 |
| | 1978 Christi Pyle (Hoover, Glendale) 1979 Leslie Deniz (Gridley) | 149-3 167-1 | 1959 Efften Jones (Delano) | 24-6 23-5¾ | 1964 Bob Brannan (Los Gatos) | 62-71/4 |
| | 1980 Leslie Deniz (Gridley) | 172-11 | 1960 Walt Roberts (Compton) | 24-71/4 | 1965 Steve Marcus (Pacific Palisades) | 63-111/4 |
| | 1981 Natalie Kaaiawahia (Fullerton) | 162-10 | 1961 Robert McKeever (Fremont, L.A.) | 24-3 | 1966 John Hubbell (Polytechnic, Long Beach) 1967 John Buehler (Whittier) | 66-11 65-31/4 |
| | 1982 Jacque Norton (Mission Viejo) | 160-2 | 1962 James Kennedy (Lincoln, San Diego) 1963 Jerry Williamis (Berkeley) | 24-53/4 | 1968 Pete Schmonck (San Dieguito, Encinitas) | 63-11 |
| | 1983 Natalie Kaaiawahia (Fullerton) 1984 Stacy Hom (Cordova) | 170-1 159-1 | 1964 Bobby Bonds (Polytechnic, Riverside) | 25-3 | 1969 Sam Cunningham (Santa Barbara) | 61-2 |
| | 1985 Lill Lli (Nogales, La Puente) | 162-2 | 1965 Manuel Murrell (Polytechnic, Long Beach) | 24-93/4 | 1970 Randy Withrow (Pasadena) 1971 Mark Stevens (Newport Harbor) | 63-8¾ 67-2¼ |
| | 1986 Tracy Crawford (South East, San Diego) | 156-2 | 1966 Doyle Steel (San Diego) | 25-31/4 | 1972 Randy Cross (Crespi, Encino) | 65-71/4 |
| | | | 1967 Jerry Proctor (Muir, Pasadena) 1968 Heulon Hewitt (Merced) | 25-4½ 24-7 | 1973 Jim Niedhart (Newport Harbor) | 67-31/4 |
| | | | 1969 Lynn Swann (Serra, San Mateo) | 24-23/4 | 1974 Dave Kurrasch (Santa Ana) | 63-101/2 |
| | HIGH JUMP/Girls | | 1971 Randy Williams (Edison, Fresno) | 26-31/4 | 1975 Dave Kurrasch (Newport Harbor) 1976 Steve Montgomery (Lassen, Susanville) | 65-9½ 68-0 |
| | 1974 Pam Blackburn (Cubberley, Palo Alto) | 5-8 | 1972 Carl McCullough (Sacramento) 1973 Jerry Herndon (Cajon, San Bernardino) | 24-7 25-4½ | 1977 Craig Polley (Sunny Hills, Fullerton) | 62-41/4 |
| | 1975 Kim Maddox (Los Angeles) | 5-8 | 1974 James Lofton (Washington, L.A.) | 24-31/2 | 1978 Dave Porath (Atwater) | 65-1034 |
| | 1976 Kari Gosswiller (Upland) 1977 Kari Gosswiller (Upland) | 5-10 5-9 | 1975 Paul Wilson (Fontana) | 24-81/2 | 1979 Don Mosebar (Mt. Whitney, Visalia) 1980 Scott Garnett (Muir Pasadena) | 62-6¾ 64-4¼ |
| | 1978 Sue McNeal (Carlsbad) | 5-101/4 | 1977 Kurt Durham (Oakland) 1978 Dokie Williams (El Camino, Oceanside) | 25-0¾ 25-1¼ | 1981 John Frazier (Antelope Valley, Lancaster) | 63-83/4 |
| | 1979 Tonya Alston (Chico) | 5-9 | 1979 George Gaffney (Lemoore) | 24-13/4 | 1982 Pat Kyle (Buena Park) | 60-4 |
| | 1980 Karen Lysaght (St. Francis, Sacramento) 1981 Katrina Johnson (Marshall, Pasadena) | 6-0 | 1980 Charles Mayfield (Muir, Pasadena) | 23-43/4 | 1983 Curt Siscel (Vacaville) 1984 Brian Blutreich (Capistrano Valley) | 63-9½ 64-7¼ |
| | 1982 Katrina Johnson (Marshall, Pasadena) | 5-10 5-11 | 1981 Ed Tave (Muir, Pasadena) 1982 Cornell Archie (Norte Del Rio) | 25-0½ 24-4¾ | 1985 Brian Blutreich (Capistrano Valley) | 68-4 |
| | 1983 Tonya Mendonca (Mt. Whitney, Visalia) | 6-1 | 1983 Johnny Cleveland (Soquel) | 24-61/2 | 1986 Brian Boggess (El Captain, Lakeside) | 61-4 |
| | 1984 Wendy Brown (Woodside) | 6-11/4 | 1984 Joe Richardson (Pasadena) | 24-11 | | |
| | 1985 Latrese Johnson (Clovis) 1986 Yleana Carrasco (Anaheim) | 6-2 5-10 | 1985 Larry Nelson (Simi Valley) 1986 Curtis Rodgers (Johnson, Sacramento) | 24-3¼ 23-10 | | |
| | | | rood data floogers (doffison, dacraffento) | 20-10 | TRIPLE JUMP/Boys | |
| | | | | | 1939 Jack Laughner (Wilson, Long Beach) | 44-81/2 |
| | DISCUS /Rove | | HIGH JUMP/Boys | | 1973 Willie Banks (Oceanside) | 49-71/4 |
| | DISCUS/Boys | 170 4 | | | 1974 Willie Banks (Oceanside) 1975 Mike Dobbins (Merced) | 50-9 49-3 |
| | 1959 Ron Sindow (San Rafael) 1960 Alex Darnes (Polytechnic, S.F.) | 176-1 178-8 | 1957 Robert Avant (Hart, Newhall) 1958 Ray Nickleberry (Oxnard) | 6-8 | 1976 Greg Caldwell (Fremont, Los Angeles) | 51-8½w |
| | 1961 Bob Stoecker (Los Altos) | 188-61/2 | Paul Stuber (Bellflower) | 6-8 | 1977 Dokie Williams (El Camino, Oceanside) | 511/2 |
| | 1962 Bob Stoecker (Los Altos) | 185-11½ | 1959 Paul Stuber (Bellflower) | 6-71/4 | 1978 Dokie Williams (El Camino) | 50-41/4 48-21/2 |
| | 1963 Stan McDonald (Edison, Fresno) 1964 Bill Staley (Las Lomas, Walnut Creek) | 178-1 181-2 | 1960 Archie Green (Oakland) Roger Olsen (Willow Glen, San Jose) | 6-61/4 | 1979 Henry Ellard (Hoover, Fresno) 1980 Freeman Miller (Freemont, Los Angeles) | 50-8 |
| | 1965 Bruce Naglee (Baltimore, San Jose) | 172-31/2 | 1961 Richard Jones (Bakersfield) | 6-81/4 | 1981 Ken Frezier (Mission, San Francisco) | 50-103/4 |
| | 1966 Jim Peters (Piedmont) | 189-1 | 1962 Richard Jones (Bakersfield) | | 1982 Archie Cornell (Fresno) | 50-31/4 |
| | 1967 Fred DeBernardi (Hart, Newhall) 1968 Bory Kenward (San Marcos, Santa Barbara) | 178-2 183-11 | Otis Burrell (Lefferson, L.A.) Bob Channell (McLane, Fresno) | R-714 | 1983 Torrey Barr (McLane, Fresno) 1984 Joe Richardson (Pasadena) | 50-2½ 51-8¼ |
| | 1968 Rory Kenward (San Marcos, Santa Barbara) 1969 Chris Adams (Los Altos) | 188-0 | Bob Channell (McLane, Fresno) 1963 Ed Caruthers (Valley, Santa Ana) | 6-7½ 6-8 | 1985 Terrence Strong (Bakersfield) | 51-91/2w |
| | 1970 Chris Adams (Los Altos) | 201-3 | 1964 Gregg Heet (Lowell, Whittier) | 6-73/4 | 1986 Marcus Hooks (Lakewood) | 51-41/4 |
| | 1971 Bob Otto (Porterville) | 184-9 | 1965 Ken Brown (Castlemont, Oakland) | 6-81/2 | | |
| | 1972 Scott Overton (Los Altos) 1973 Lonnie Shelton (Foothill, Bakersfield) | 185-10 | 1966 Tom Clyburn (Balboa, San Francisco) 1967 Reynaldo Brown (Compton) | 6-10 6-9¼ | | |
| | 1974 Ray Burton (Vacaville) | 193-0 | 1968 Reynaldo Brown (Compton) | 7-0 | 400-METER RELAY/Girls | |
| | 1975 Mike Alberg (Lodi) | 171-11 | 1969 Reynaldo Brown (Compton) | 7-0 | 1974 Berkeley | |
| | 1976 Scott Endler (Hoover, Fresno) | 192-10 | 1970 Jerry Culp (Oceanside) | 7-01/4 | 1975 Muir, Pasadena | |
| | 1977 David Thompson (Santa Ynez) 1978 David Porath (Atwarer) | 190-0 199-5 | 1971 Dwight Stones (Glendale) 1972 Carl Miles (Polytechnic, Long Beach) | 7-1½ 6-10 | 1976 Muir, Pasadena 1977 Crawford, San Diego | |
| | 1979 Hand Kraychir (San Jacinto) | 192-9 | 1973 Randy Turner (Wilson, San Francisco) | 6-6 | 1978 Jordan, Los Angeles | |
| | 1980 Paul Dender (Shafter) | 192-9 | 1974 Charles Hatch (Wilson, San Francisco) | 7-0 | 1979 Westchester | |
| | | | | | | |

CIF Champions / Continued from page 51

| 1980 Kennedy, Granada Hills 1981 Berkeley | | 110-METER HIGH HURDLES/Boys | | 100-METER DASH/Boys | |
|---|---|---|--|--|---|
| 1982 Dorsey, Los Angeles | | 1957 Ken Overholser (Glendale) | 14.3 | 1957 Preston Griffin (Centennial, Compton) | |
| 983 Hawthorne | 46.56 | 1958 Floyd James (Centennial, Compton) 1959 Bob Pierce (Burbank) | 14.1 14.3 | 1958 Huble Watson (Jordan, L.A.) 1959 Bill Cowings (Fowler) | |
| 984 Hawthorne 985 Hawthorne | 45.99 | 1960 Robert Bonds (Polytechnic, Riverside) | 13.9 | 1960 Bill Cowings (Fowler) | , |
| 986 Hawthorne | 45.95 45.54 | 1961 Abe Johnson (McClymonds, Oakland) | 14.2w | 1961 Forrest Beaty (Hoover, Glendale) | |
| | 40.04 | 1962 Ron White (Dorsey, L.A.) | 14.0 | 1962 Forrest Beaty (Hoover) | , |
| | | 1963 Carl Davis (Compton) | 13.9 | 1963 Alvin Mann (Edison, Fresno) | , |
| IOO METTER RELAYIN | | 1964 Earl McCullouch (Polytechnic, Long Beach) | 14.1 | 1964 Jim Hines (McClymonds, Oakland) | |
| IOO-METER RELAY/Boys | | 1965 Bill Persons (San Francisco) Rich Miller (Monrovia) | 13.8 | 1965 Harold Busby (Muir, Pasadena) | |
| 968 Centennial, Compton | | 1966 Donald Parish (Dorsey, L.A.) | 13.9 | 1966 Phil Underwood (Dorsey, L.A.) 1967 Mel Gray (Montgomery, Santa Rosa) | ! |
| 969 Castlemont, Oakland | | 1967 Jerry Proctor (Muir, Pasadena) | 13.7 | 1968 Bob Ballard (Bellflower) | |
| 970 Santa Ana | | 1968 Kerry Hampton (Polytechnic, San Francisco) | 14.0 | 1969 Willie Robinson (Central, El Centro) | |
| 971 El Cerito | | 1969 Jerry Wilson (Roosevelt, Fresno) | 13.7 | 1970 Alle Carter (Bonita, LaVerne) | |
| 972 Wilson, San Francisco 973 Wilson, San Francisco | | 1970 Alfonzo Hall (Morningside, Inglewood) | 13.9 | 1971 George Reddick (Hamilton, L.A.) | 1 |
| 974 Kennedy, Richmond | | 1971 Charles Jackson (Lompoc) | 13.6w | 1972 Carl McCullough (Sacramento) | |
| 975 Ells, Richmond | | 1972 Daniel Jones (Palo Verde, Blythe) 1973 Mike Johnson (Pasadena) | 13.6 13.6w | 1973 Elijah Jefferson (Crawford, San Diego) | 9.0 |
| 976 Kennedy, Barstow | | 1974 Fred Shaw (Muir, Pasadena) | 13.7 | 1974 Elijah Jefferson (Crawford) 1975 Kevin William (San Fernando) | |
| 977 Pasadena | | 1975 Robert Gains (Kennedy, Richmond) | 13.3 | 1976 Billy Mullins (Hamilton, L.A.) | 10 |
| 978 El Ceritto | | 1976 Lloyd Jones (Ganesha, Pomona) | 14.5 | 1977 David Russell (Henry, San Diego) | 9. |
| 979 Pasadena | | 1977 Phillip Johnson (Gardena) | 13.66 | 1978 Michael Sanford (Pasadena) | 9. |
| 980 Washington, Los Angeles 981 Berkeley | | 1978 Milan Stewart (West Covina) | 13.97 | 1979 Bill Green (Cubberley, Palo Alto) | 9. |
| 982 Oakland | | 1979 Jim Scannella (San Ramon, Danville) | 13.87 | 1980 Howard Hawkins (Warren, Downey) | 10. |
| 983 Edison, Fresno | | 1980 Don Ward (St. Mary's, Berkeley) 1981 David Ashford (West Covina) | 13.73 | 1981 Ken Robinson (Berkeley) | 10. |
| 984 Berkeley | 40.83 | 1982 Steve Kerho (Mission Viejo) | 13.67 13.41 | 1982 Lew Dunn (North, Riverside) | 10. |
| 985 Muir, Pasadena | 41.32 | 1983 Mark Boyd (St. Mary's, Berkeley) | 13.41 | 1983 Steve Jones (Burbank, Sacramento) 1984 Henry Thomas (Hawthorne) | 10. 10. |
| 986 Johnson, Sacramento | 41.30 | 1984 Raymond Young (Hawthorne) | 14.32 | 1985 Ron McCree (Madera) | 10. |
| | | 1985 Robert Reading (St. Mary's, Berkeley) | 13.88 | 1986 Ron McCree (Madera) | 10. |
| | | 1986 Terry Johnson (Katella, Anaheim) | 13.88 | | |
| 600 METER RUN/Girls | | | | 800-METER RUN/Girls | |
| 374 Jill Caldwell (Westminster) | 5:02.2 | 400-METER DASH/Girls | | 1974 Kathy Costello (Pleasant Hill) | 2:10 |
| 75 Kathy Costello (Pleasant Hill) | 4:53.5 | 1974 Veronica Venezis (Terra Linda, San Rafael) | 56.4 | 1974 Kathy Costello (Pleasant Hill) 1975 Kathy Costello (Pleasant Hill) | 2:10 |
| 76 Linda Broderick (Tamalpais, Mill Valley) | 4:56.8 | 1974 Veronica Venezis (Terra Linda, San Rafaei) 1975 Jodi Anderson (Washington, L.A.) | 56.4 55.3 | 1976 Alice Trumbley (Coalinga) | 2:1: |
| 77 Linda Goen (North, Bakersfield) | 4:47.8 | 1976 Marquite Belk (Silver Creek, San Jose) | 55.2 | 1977 Ann Regan (Camden, San Jose) | 2:0 |
| 78 Cheri Williams (Livermore) | 4:44.95 4:51.08 | 1977 Valerie Brisco (Locke, L.A.) | 55.14 | 1978 Ann Regan (Camden) | 2:07. |
| 179 Linda Goen (North, Bakersfield) 180 Polly Plumer (University, Irvine) | 4:46.71 | 1978 Arlise Emerson (Westminster) | 54.3 | 1979 Ann Regan (Camden) | 2:10. |
| 81 Polly Plumer (University) | 4:42.43 | 1979 Sherri Howard (San Gorgonio, San Bernardino) | 53.65 | 1980 Marilyn Davis (Miramonte, Orinda) | 2:09. |
| 82 Polly Plumer (University) | 4:44.93 | 1980 Denean Howard (Kennedy, Granada Hills) | 53.04 | 1981 Donna Curtis (Culver City) | 2:06. |
| 83 Cory Schubert (Del Mar, San Jose) | 4:44.93 | 1981 Gervaise McGraw (Ganesha, Pomona) | 54.15 | 1982 Rennie Durand (Laguna Beach) 1983 Kerri Zaleski (Millikan, L.B.) | 2:06. 2:06. |
| 984 Shannon Clark (Mt. View) | 4:47.52 | 1982 Denean Howard (Kennedy, Granada Hills) 1983 Leslie Maxie (Mills, Millbrae) | 52.39 53.19 | 1984 Trena Hull (Compton) | 2:04. |
| 985 Shannon Clark (Mt. View) | 4:49.14 | 1984 Choo Choo Knighten (Locke) | 52.67 | 1985 Kristen Dowell (Santa Teresa, San Jose) | 2:10. |
| 986 Darcy Arreola (Grossmont, Le Mesa) | 4:45.13 | 1985 ChooChoo Knightrn (Locke) | 52.78 | 1986 Laura Chapel (University City, San Diego) | 2:08. |
| | | 1986 Princess Bennett (Compton) | 53.56 | | |
| 600 METER RUN/Boys | | 400 METER RACH /P | | 800-METER RUN/Boys | |
| 957 Tim Roelen (San Fernando) | 4:20.2 | 400-METER DASH/Boys | | | 0.04 |
| 958 Woody Covington (Compton) | 4:23.7 | 1958 Dixon Farmer (Miramonte, Orinda) | 48.6 | 1957 Jim Cerveny (Mission Bay, San Diego) | 1:5: |
| 959 Dale Story (Orange) | 4:11.0 | 1959 Dixon Farmer (Miramonte) | 48.6 | 1958 Alfred Gentry (Fremont, L.A.) 1959 Dave Dunbar (Westmoor, Daly City) | 1:5 |
| 960 Ben Tucker (Polytechnic, San Francisco) | 4:14.3 | 1960 Ulis Williams (Compton) | 47.2 | 1960 Ray VanAsten (Bonita, LaVerne) | 1:5: 1:5 |
| 961 Bruce Bess (La Habra) | 4:18.8 | 1961 Ulis Williams (Compton) 1962 Manual Diaz (Keppel, Alhambra) | 47.8 | 1961 Mike Gibeau (Lincoln, San Francisco) | 1:5 |
| 962 Dennis Carr (Lowell, Whittier) | 4:08.7 | 1963 Tommie Smith (Lemoore) | 47.8 47.3 | 1962 Doug Parker (Chico) | 1:53 |
| 963 Tracy Smith (Arcadia) | 4:14.4 | 1964 Fred Banks (Jefferson, L.A.) | 47.5 | 1963 Dennis Carr (Lowell, Whittier) | 1:50 |
| 964 Mike Ryan (Wilcox, Santa Clara) 965 Tim Danielson (Chula Vista) | 4:11.2 4:08.0 | 1965 Randy Julian (Bolsa Brande, Garden Grove) | 47.4 | 1964 Bob Hose (Madison, San Diego) | 1:5 |
| 966 Tim Danielson (Chula Vista) | 4:07.0 | 1966 Mike Newton (Whittier) | 47.2 | 1965 Richard Joyce (Sierra, Whittier) | 1:48 |
| 967 Mike Solomon (Westminster) | 4:11.4 | 1968 Edesel Garrison (Centennial, Compton) | 46.7 | 1966 Terry Rogers (Hilltop, Chula Vista) | 1:5 |
| 968 Clifton West (Kennedy, Sacramento) | 4:09.0 | 1969 Larance Jons (Lemoore) | 46.8 | 1967 Lawrence Banks (Dorsey, L.A.) | 1:5 |
| 969 Decker Underwood (South, Torrance) | 4:12.1 | 1970 Rick Brown (Los Altos) | 47.8 | 1968 George Alfaro (Pittsburg) | 1:53 |
| 70 Brent Tubb (Cleveland, Reseda) | 4:12.9 | 1971 Tony Kryosiak (Garden Grove) | 46.7 | 1969 Ricco Sanchez (Canoga Park) 1970 Rick Brown (Los Altos) | 1:5 |
| 971 Brent Tubb (Cleveland) | | | | | |
| 972 Mark Schilling (Garden Grove) | 4:09.6 | 1972 Robert Harrell (Santa Ana) | 47.4 | | 1:50 |
| | 4:05.4 | 1973 Ron Whitaker (Wilson, San Francisco) | 47.0 | 1971 Percell Keeling (Morningside, Inglewood) 1972 Dale Scott (El Cerrito) | 1:50 1:5 |
| 73 Alvin Gilmore (Lompoc) | 4:05.4 4:11.4 | 1973 Ron Whitaker (Wilson, San Francisco) 1974 Rod Connors (Cordova, Rancho Cordova) | 47.0 47.7 | 1971 Percell Keeling (Morningside, Inglewood) | 1:5 1:5 1:4 |
| 973 Alvin Gilmore (Lompoc) 974 Rick Kimball (De La Salle, Concord) | 4:05.4 4:11.4 4:06.6 | 1973 Ron Whitaker (Wilson, San Francisco) | 47.0 | 1971 Percell Keeling (Morningside, Inglewood) 1972 Dale Scott (El Cerrito) 1973 Randy Lopez (Alhambra) 1974 John Musich (Burbank) | 1:50 1:5 1:49 1:53 |
| 173 Alvin Gilmore (Lompoc) 174 Rick Kimball (De La Salle, Concord) 175 John Johnson (Skyline, Oakland) | 4:05.4 4:11.4 4:06.6 4:09.5 | 1973 Ron Whitaker (Wilson, San Francisco) 1974 Rod Connors (Cordova, Rancho Cordova) 1975 John Ware (Sacramento) 1976 Dareld Harris (Pittsburg) 1977 James Sanford (Pasadena) | 47.0 47.7 47.2 | 1971 Percell Keeling (Morningside, Inglewood) 1972 Dale Scott (El Cerrito) 1973 Randy Lopez (Alhambra) 1974 John Musich (Burbank) 1975 Conrad Suhr (Leigh, San Jose) | 1:5 1:5 1:4 1:5 1:5 1:5 |
| 173 Alvin Gilmore (Lompoc) Isick Kimball (De La Salle, Concord) 175 John Johnson (Skyline, Oakland) 176 Jim Arriola (Gahr, Cerritos) | 4:05.4 4:11.4 4:06.6 | 1973 Ron Whitaker (Wilson, San Francisco) 1974 Rod Connors (Cordova, Rancho Cordova) 1975 John Ware (Sacramento) 1976 Dareld Harris (Pittsburg) 1977 James Sanford (Pasadena) 1978 Bill Green (Cubberley, Palo Alto) | 47.0 47.7 47.2 47.6 46.60 46.77 | 1971 Percell Keeling (Morningside, Inglewood) 1972 Dale Scott (El Cerrito) 1973 Randy Lopez (Alhambra) 1974 John Musich (Burbank) 1975 Conrad Suhr (Leigh, San Jose) 1976 Wyatt Bishop (Carlmont, Belmont) | 1:5 1:5 1:4 1:5 1:5 1:5 |
| 73 Alvin Gilmore (Lompoc) 74 Rick Kimball (De La Salle, Concord) 75 John Johnson (Skyline, Oakland) 76 Jim Arriola (Gahr, Cerritos) 77 Mark Stillman (Willow Glen, San Jose) | 4:05.4 4:11.4 4:06.6 4:09.5 4:14.6 | 1973 Ron Whitaker (Wilson, San Francisco) 1974 Rod Connors (Cordova, Rancho Cordova) 1975 John Ware (Sacramento) 1976 Dareld Harris (Pittsburg) 1977 James Sanford (Pasadena) 1978 Bill Green (Cubberley, Palo Alto) 1979 Tony Banks (Morse, San Diego) | 47.0 47.7 47.2 47.6 46.60 46.77 47.28 | 1971 Percell Keeling (Morningside, Inglewood) 1972 Dale Scott (El Cerrito) 1973 Randy Lopez (Alhambra) 1974 John Musich (Burbank) 1975 Conrad Suhr (Leigh, San Jose) 1976 Wyatt Bishop (Carlmont, Belmont) 1977 Jim Walters (Estancia, Costa Mesa) | 1:5 1:4 1:5 1:5 1:5 1:5 1:5 |
| 73 Alvin Gilmore (Lompoc) 74 Rick Kimball (De La Salle, Concord) 75 John Johnson (Skyline, Oakland) 76 Jim Arriola (Gahr, Cerritos) 77 Mark Stillman (Willow Glen, San Jose) 78 Paul Medvin (University, LA.) 79 Paul Medvin (University) | 4:05.4 4:11.4 4:06.6 4:09.5 4:14.6 4:06.9 | 1973 Ron Whitaker (Wilson, San Francisco) 1974 Rod Connors (Cordova, Rancho Cordova) 1975 John Ware (Sacramento) 1976 Dareld Harris (Pittsburg) 1977 James Sanford (Pasadena) 1978 Bill Green (Cubberley, Palo Alto) 1979 Tony Banks (Morse, San Diego) 1980 Mike Turner (Centennial, Compson) | 47.0 47.7 47.2 47.6 46.60 46.77 47.28 47.51 | 1971 Percell Keeling (Morningside, Inglewood) 1972 Dale Scott (El Cerrito) 1973 Randy Lopez (Alhambra) 1974 John Musich (Burbank) 1975 Conrad Suhr (Leigh, San Jose) 1976 Wyatt Bishop (Carlmont, Belmont) 1977 Jim Walters (Estancia, Costa Mesa) 1978 David Mack (Locke, L.A.) | 1:5 1:5 1:4 1:5 1:5 1:5 1:5 1:5 |
| 73 Alvin Gilmore (Lompoc) 74 Rick Kimball (De La Salle, Concord) 75 John Johnson (Skyline, Oakland) 76 Jim Arriola (Gahr, Cerritos) 77 Mark Stillman (Willow Glen, San Jose) 78 Paul Medvin (University) 80 Larry Guinee (Castro Valley) | 4:05.4 4:11.4 4:06.6 4:09.5 4:14.6 4:06.9 4:08.91 4:12.82 4:06.18 | 1973 Ron Whitaker (Wilson, San Francisco) 1974 Rod Connors (Cordova, Rancho Cordova) 1975 John Ware (Sacramento) 1976 Dareld Harris (Pittsburg) 1977 James Sanford (Pasadena) 1978 Bill Green (Cubberley, Palo Alto) 1979 Tony Banks (Morse, San Diego) 1980 Mike Turner (Centennial, Compson) 1981 David Timmons (Oakland) | 47.0 47.7 47.2 47.6 46.60 46.77 47.28 47.51 47.09 | 1971 Percell Keeling (Morningside, Inglewood) 1972 Dale Scott (El Cerrito) 1973 Randy Lopez (Alhambra) 1974 John Musich (Burbank) 1975 Conrad Suhr (Leigh, San Jose) 1976 Wyatt Bishop (Carlmont, Belmont) 1977 Jim Walters (Estancia, Costa Mesa) 1978 David Mack (Locke, L.A.) | 1:5 1:5 1:4 1:5 1:5 1:5 1:5 1:5 1:4 1:53 |
| 773 Alvin Gilmore (Lompoc) 774 Rick Kimball (De La Salle, Concord) 775 John Johnson (Skyline, Oakland) 776 Jim Arriola (Gahr, Cerritos) 777 Mark Stillman (Willow Glen, San Jose) 778 Paul Medvin (University, L.A.) 779 Paul Medvin (University) 80 Larry Guinee (Castro Valley) 81 Jef Scott (El Camino, Sacramento) | 4:05.4 4:11.4 4:06.6 4:09.5 4:14.6 4:06.9 4:08.91 4:12.82 4:06.18 4:10.06 | 1973 Ron Whitaker (Wilson, San Francisco) 1974 Rod Connors (Cordova, Rancho Cordova) 1975 John Ware (Sacramento) 1976 Dareld Harris (Pittsburg) 1977 James Sanford (Pasadena) 1978 Bill Green (Cubberley, Palo Alto) 1979 Tony Banks (Morse, San Diego) 1980 Mike Turner (Centennial, Compson) 1981 David Timmons (Oakland) 1982 Fabian Cooper (Washington) | 47.0 47.7 47.2 47.6 46.60 46.77 47.28 47.51 47.09 46.38 | 1971 Percell Keeling (Morningside, Inglewood) 1972 Dale Scott (El Cerrito) 1973 Randy Lopez (Alhambra) 1974 John Musich (Burbank) 1975 Conrad Suhr (Leigh, San Jose) 1976 Wyatt Bishop (Carlmont, Belmont) 1977 Jim Walters (Estancia, Costa Mesa) 1978 David Mack (Locke, L.A.) | 1:5 1:5 1:4 1:5 1:5 1:5 1:5 1:4 1:53 1:50 |
| 773 Alvin Gilmore (Lompoc) 774 Rick Kimball (De La Salle, Concord) 775 John Johnson (Skyline, Oakland) 776 Jim Arriola (Gahr, Cerritos) 777 Mark Stillman (Willow Glen, San Jose) 778 Paul Medvin (University, LA.) 79 Paul Medvin (University) 80 Larry Guinee (Castro Valley) 81 Jef Scott (El Camino, Sacramento) 82 Tom Grewe (Carpenteria) | 4:05.4 4:11.4 4:06.6 4:09.5 4:14.6 4:06.9 4:08.91 4:12.82 4:06.18 4:10.06 4:08.05 | 1973 Ron Whitaker (Wilson, San Francisco) 1974 Rod Connors (Cordova, Rancho Cordova) 1975 John Ware (Sacramento) 1976 Dareld Harris (Pittsburg) 1977 James Sanford (Pasadena) 1978 Bill Green (Cubberley, Palo Alto) 1979 Tony Banks (Morse, San Diego) 1980 Mike Turner (Centennial, Compson) 1981 David Timmons (Oakland) | 47.0 47.7 47.2 47.6 46.60 46.77 47.28 47.51 47.09 46.38 47.03 | 1971 Percell Keeling (Morningside, Inglewood) 1972 Dale Scott (El Cerrito) 1973 Randy Lopez (Alhambra) 1974 John Musich (Burbank) 1975 Conrad Suhr (Leigh, San Jose) 1976 Wyatt Bishop (Carlmont, Belmont) 1977 Jim Walters (Estancia, Costa Mesa) 1978 David Mack (Locke, L.A.) 1979 David Mack (Locke) 1980 Peter Quinonez (Tulare) 1981 Pete Richardson (Berkeley) 1982 John Phillips (Los Altos) | 1:5 1:5 1:4 1:5 1:5 1:5 1:5 1:4 1:53 1:50 1:47 |
| 773 Alvin Gilmore (Lompoc) 774 Alvin Gilmore (Lompoc) 775 John Johnson (Skyline, Oakland) 775 John Johnson (Skyline, Oakland) 776 Jim Arriola (Gahr, Cerritos) 777 Mark Stillman (Willow Glen, San Jose) 78 Paul Medvin (University, LA.) 78 Paul Medvin (University) 80 Larry Guinee (Castro Valley) 81 Jef Scott (El Camino, Sacramento) 82 Tom Grewe (Carpenteria) 83 Jim Frey (Yreka) | 4:05.4 4:11.4 4:06.6 4:09.5 4:14.6 4:06.9 4:08.91 4:12.82 4:06.18 4:10.06 4:08.05 4:08.82 | 1973 Ron Whitaker (Wilson, San Francisco) 1974 Rod Connors (Cordova, Rancho Cordova) 1975 John Ware (Sacramento) 1976 Dareld Harris (Pittsburg) 1977 James Sanford (Pasadena) 1978 Bill Green (Cubberley, Palo Alto) 1979 Tony Banks (Morse, San Diego) 1980 Mike Turner (Centennial, Compson) 1981 David Timmons (Oakland) 1982 Fabian Cooper (Washington) 1983 Larry Walker (Edison, Fresno) | 47.0 47.7 47.2 47.6 46.60 46.77 47.28 47.51 47.09 46.38 | 1971 Percell Keeling (Morningside, Inglewood) 1972 Dale Scott (El Cerrito) 1973 Randy Lopez (Alhambra) 1974 John Musich (Burbank) 1975 Conrad Suhr (Leigh, San Jose) 1976 Wyatt Bishop (Carlmont, Belmont) 1977 Jim Walters (Estancia, Costa Mesa) 1978 David Mack (Locke, L.A.) 1979 David Mack (Locke) 1980 Peter Quinonez (Tulare) 1981 Pete Richardson (Berkeley) 1982 John Phillips (Los Altos) 1983 Kimmie James (Richmond) | 1:5 1:5 1:4 1:5 1:5 1:5 1:5 1:4 1:53 1:50 1:50 |
| 173 Alvin Gilmore (Lompoc) 174 Rick Kimball (De La Salle, Concord) 175 John Johnson (Skyline, Oakland) 176 Jim Arriola (Gahr, Cerritos) 177 Mark Stillman (Willow Glen, San Jose) 178 Paul Medvin (University) 179 Paul Medvin (University) 180 Larry Guinee (Castro Valley) 181 Jef Scott (El Camino, Sacramento) 182 Tom Grewe (Carpenteria) 183 Jim Frey (Yreka) 184 Roman Gomez (Belmont) | 4:05.4 4:11.4 4:06.6 4:09.5 4:14.6 4:06.9 4:08.91 4:12.82 4:06.18 4:10.06 4:08.05 | 1973 Ron Whitaker (Wilson, San Francisco) 1974 Rod Connors (Cordova, Rancho Cordova) 1975 John Ware (Sacramento) 1976 Dareld Harris (Pittsburg) 1977 James Sanford (Pasadena) 1978 Bill Green (Cubberley, Palo Alto) 1979 Tony Banks (Morse, San Diego) 1980 Mike Turner (Centennial, Compson) 1981 David Timmons (Oakland) 1982 Fabian Cooper (Washington) 1983 Larry Walker (Edison, Fresno) 1984 Chip Rish (Marina) | 47.0 47.7 47.2 47.6 46.60 46.77 47.28 47.51 47.09 46.38 47.03 46.82 | 1971 Percell Keeling (Morníngside, Inglewood) 1972 Dale Scott (El Cerrito) 1973 Randy Lopez (Alhambra) 1974 John Musich (Burbank) 1975 Conrad Suhr (Leigh, San Jose) 1976 Wyatt Bishop (Carlmont, Belmont) 1977 Jim Walters (Estancia, Costa Mesa) 1978 David Mack (Locke, L.A.) 1979 David Mack (Locke) 1980 Peter Quinonez (Tulare) 1981 Pete Richardson (Berkeley) 1982 John Phillips (Los Altos) 1983 Kimmie James (Richmond) 1984 Eric Schemerhorn (Woodbridge) | 1:5 1:5 1:4 1:5 1:5 1:5 1:5 1:50 1:50 1:50 1:50 1:5 |
| 73 Alvin Gilmore (Lompoc) | 4:05.4 4:11.4 4:06.6 4:09.5 4:14.6 4:06.9 4:08.91 4:12.82 4:06.18 4:10.06 4:08.05 4:08.05 | 1973 Ron Whitaker (Wilson, San Francisco) 1974 Rod Connors (Cordova, Rancho Cordova) 1975 John Ware (Sacramento) 1976 Dareld Harris (Pittsburg) 1977 James Sanford (Pasadena) 1978 Bill Green (Cubberley, Palo Alto) 1979 Tony Banks (Morse, San Diego) 1980 Mike Turner (Centennial, Compson) 1981 David Timmons (Oakland) 1982 Fabian Cooper (Washington) 1983 Larry Walker (Edison, Fresno) 1984 Chip Rish (Marina) | 47.0 47.7 47.2 47.6 46.60 46.77 47.28 47.51 47.09 46.38 47.03 46.82 45.7 | 1971 Percell Keeling (Morningside, Inglewood) 1972 Dale Scott (El Cerrito) 1973 Randy Lopez (Alhambra) 1974 John Musich (Burbank) 1975 Conrad Suhr (Leigh, San Jose) 1976 Wyatt Bishop (Carlmont, Belmont) 1977 Jim Walters (Estancia, Costa Mesa) 1978 David Mack (Locke, L.A.) 1979 David Mack (Locke) 1980 Peter Quinonez (Tulare) 1981 Pete Richardson (Berkeley) 1982 John Phillips (Los Altos) 1983 Kimmie James (Richmond) 1984 Eric Schemerhorn (Woodbridge) 1985 Sean Langer (Bakersfield) | 1:50 1:44 1:53 1:55 1:55 1:55 1:55 1:50 1:50 1:50. |
| 773 Alvin Gilmore (Lompoc) 774 Rick Kimball (De La Salle, Concord) 775 John Johnson (Skyline, Oakland) 776 Jim Arriola (Gahr, Cerritos) 777 Mark Stillman (Willow Glen, San Jose) 778 Paul Medvin (University, LA.) 789 Paul Medvin (University) 80 Larry Guinee (Castro Valley) 81 Jef Scott (El Camino, Sacramento) 82 Tom Grewe (Carpenteria) 83 Jim Frey (Yreka) 84 Roman Gomez (Belmont) 85 Roman Gomez (Belmont) | 4:05.4 4:11.4 4:06.6 4:09.5 4:14.6 4:06.9 4:08.91 4:12.82 4:06.18 4:10.06 4:08.05 4:08.82 4:09.05 4:15.93 | 1973 Ron Whitaker (Wilson, San Francisco) 1974 Rod Connors (Cordova, Rancho Cordova) 1975 John Ware (Sacramento) 1976 Dareld Harris (Pittsburg) 1977 James Sanford (Pasadena) 1978 Bill Green (Cubberley, Palo Alto) 1979 Tony Banks (Morse, San Diego) 1980 Mike Turner (Centennial, Compson) 1981 David Timmons (Oakland) 1982 Fabian Cooper (Washington) 1983 Larry Walker (Edison, Fresno) 1984 Chip Rish (Marina) | 47.0 47.7 47.2 47.6 46.60 46.77 47.28 47.51 47.09 46.38 47.03 46.82 45.7 | 1971 Percell Keeling (Morníngside, Inglewood) 1972 Dale Scott (El Cerrito) 1973 Randy Lopez (Alhambra) 1974 John Musich (Burbank) 1975 Conrad Suhr (Leigh, San Jose) 1976 Wyatt Bishop (Carlmont, Belmont) 1977 Jim Walters (Estancia, Costa Mesa) 1978 David Mack (Locke, L.A.) 1979 David Mack (Locke) 1980 Peter Quinonez (Tulare) 1981 Pete Richardson (Berkeley) 1982 John Phillips (Los Altos) 1983 Kimmie James (Richmond) 1984 Eric Schemerhorn (Woodbridge) | 1:50 1:42 1:55 1:55 1:55 1:55 1:50 1:50 1:50 1:47. 1:49. |
| 173 Alvin Gilmore (Lompoc) 175 John Johnson (Skyline, Oakland) 176 John Johnson (Skyline, Oakland) 177 Mark Stillman (Willow Glen, San Jose) 178 Paul Medvin (University, LA.) 179 Paul Medvin (University) 180 Larry Guinee (Castro Valley) 181 Jef Scott (El Camino, Sacramento) 182 Tom Grewe (Carpenteria) 183 Jim Frey (Yreka) 184 Roman Gomez (Belmont) 185 Roman Gomez (Belmont) 186 Mark Mastilir (Jesuit, Carmichael) | 4:05.4 4:11.4 4:06.6 4:09.5 4:14.6 4:06.9 4:08.91 4:12.82 4:06.18 4:10.06 4:08.05 4:08.82 4:09.05 4:15.93 | 1973 Ron Whitaker (Wilson, San Francisco) 1974 Rod Connors (Cordova, Rancho Cordova) 1975 John Ware (Sacramento) 1976 Dareld Harris (Pittsburg) 1977 James Sanford (Pasadena) 1978 Bill Green (Cubberley, Palo Alto) 1979 Tony Banks (Morse, San Diego) 1980 Mike Turner (Centennial, Compson) 1981 David Timmons (Oakland) 1982 Fabian Cooper (Washington) 1983 Larry Walker (Edison, Fresno) 1984 Chip Rish (Marina) | 47.0 47.7 47.2 47.6 46.60 46.77 47.28 47.51 47.09 46.38 47.03 46.82 45.7 | 1971 Percell Keeling (Morningside, Inglewood) 1972 Dale Scott (El Cerrito) 1973 Randy Lopez (Alhambra) 1974 John Musich (Burbank) 1975 Conrad Suhr (Leigh, San Jose) 1976 Wyatt Bishop (Carlmont, Belmont) 1977 Jim Walters (Estancia, Costa Mesa) 1978 David Mack (Locke, L.A.) 1979 David Mack (Locke) 1980 Peter Quinonez (Tulare) 1981 Pete Richardson (Berkeley) 1982 John Phillips (Los Altos) 1983 Kimmie James (Richmond) 1984 Eric Schemerhorn (Woodbridge) 1985 Sean Langer (Bakersfield) | 1:5 1:5 1:4 1:5 1:5 1:5 1:5 1:5 1:50 1:50 1:50 1:50 |
| 173 Alvin Gilmore (Lompoc) 174 Riick Kimball (De La Salle, Concord) 175 John Johnson (Skyline, Oakland) 176 Jim Arriola (Gahr, Cerritos) 177 Mark Stillman (Willow Glen, San Jose) 178 Paul Medvin (University, LA.) 179 Paul Medvin (University) 180 Larry Guinee (Castro Valley) 181 Jef Scott (El Camino, Sacramento) 182 Tom Grewe (Carpenteria) 183 Jim Frey (Yreka) 184 Roman Gomez (Belmont) 185 Roman Gomez (Belmont) 186 Mark Mastilir (Jesuit, Carmichael) | 4:05.4 4:11.4 4:06.6 4:09.5 4:14.6 4:06.9 4:08.91 4:12.82 4:08.18 4:10.06 4:08.05 4:08.82 4:09.05 4:15.93 4:07.81 | 1973 Ron Whitaker (Wilson, San Francisco) 1974 Rod Connors (Cordova, Rancho Cordova) 1975 John Ware (Sacramento) 1976 Dareld Harris (Pittsburg) 1977 James Sanford (Pasadena) 1978 Bill Green (Cubberley, Palo Alto) 1979 Tony Banks (Morse, San Diego) 1980 Mike Turner (Centennial, Compson) 1981 David Timmons (Oakland) 1982 Fabian Cooper (Washington) 1983 Larry Walker (Edison, Fresno) 1984 Chip Rish (Marina) 1985 Steve Lewis (American, Fresno) | 47.0 47.7 47.2 47.6 46.60 46.77 47.28 47.51 47.09 46.38 47.03 46.82 45.7 | 1971 Percell Keeling (Morningside, Inglewood) 1972 Dale Scott (El Cerrito) 1973 Randy Lopez (Alhambra) 1974 John Musich (Burbank) 1975 Conrad Suhr (Leigh, San Jose) 1976 Wyatt Bishop (Carlmont, Belmont) 1977 Jim Walters (Estancia, Costa Mesa) 1978 David Mack (Locke, L.A.) 1979 David Mack (Locke) 1980 Peter Quinonez (Tulare) 1981 Pete Richardson (Berkeley) 1982 John Phillips (Los Altos) 1983 Kimmie James (Richmond) 1984 Eric Schemerhorn (Woodbridge) 1985 Sean Langer (Bakersfield) | 1:5 1:5 1:4 1:5 1:5 1:5 1:5 1:5 1:50 1:50 1:50 1:50 |
| 173 Alvin Gilmore (Lompoc) 175 John Johnson (Skyline, Oakland) 176 John Johnson (Skyline, Oakland) 177 Mark Stillman (Willow Glen, San Jose) 178 Paul Medvin (University, LA.) 179 Paul Medvin (University) 180 Larry Guinee (Castro Valley) 181 Jef Scott (El Camino, Sacramento) 182 Tom Grewe (Carpenteria) 183 Jim Frey (Yreka) 184 Roman Gomez (Belmont) 185 Roman Gomez (Belmont) 186 Mark Mastilir (Jesuit, Carmichael) 187 O-METER LOW HURDLES/Girls 174 Yvonne Boone (Fremont, Oakland) | 4:05.4 4:11.4 4:06.6 4:09.5 4:14.6 4:06.9 4:08.91 4:12.82 4:06.18 4:10.06 4:08.05 4:08.05 4:15.93 4:07.81 | 1973 Ron Whitaker (Wilson, San Francisco) 1974 Rod Connors (Cordova, Rancho Cordova) 1975 John Ware (Sacramento) 1976 Dareld Harris (Pittsburg) 1977 James Sanford (Pasadena) 1978 Bill Green (Cubberley, Palo Alto) 1979 Tony Banks (Morse, San Diego) 1980 Mike Turner (Centennial, Compson) 1981 David Timmons (Oakland) 1982 Fabian Cooper (Washington) 1983 Larry Walker (Edison, Fresno) 1984 Chip Rish (Marina) 1985 Chip Rish (Marina) 1986 Steve Lewis (American, Fresno) | 47.0 47.7 47.2 47.6 46.60 46.77 47.28 47.51 47.09 46.38 47.03 46.82 45.7 46.59 | 1971 Percell Keeling (Morningside, Inglewood) 1972 Dale Scott (El Cerrito) 1973 Randy Lopez (Alhambra) 1974 John Musich (Burbank) 1975 Conrad Suhr (Leigh, San Jose) 1976 Wyatt Bishop (Carlmont, Belmont) 1977 Jim Walters (Estancia, Costa Mesa) 1978 David Mack (Locke, L.A.) 1979 David Mack (Locke) 1980 Peter Quinonez (Tulare) 1981 Pete Richardson (Berkeley) 1982 John Phillips (Los Altos) 1983 Kimmie James (Richmond) 1984 Eric Schemerhorn (Woodbridge) 1985 Sean Langer (Bakersfield) 1986 Vincent Thompson (Locke, L.A.) | 1:5 1:5 1:4 1:5 1:5 1:5 1:5 1:5 1:50 1:50 1:50 1:50 |
| 173 Alvin Gilmore (Lompoc) 174 Rick Kimball (De La Salle, Concord) 175 John Johnson (Skyline, Oakland) 176 Jim Arriola (Gahr, Cerritos) 177 Paul Medvin (University, LA.) 178 Paul Medvin (University, LA.) 179 Paul Medvin (University) 180 Larry Guinee (Castro Valley) 181 Jef Scott (El Camino, Sacramento) 182 Tom Grewe (Carpenteria) 183 Jim Frey (Yreka) 184 Roman Gomez (Belmont) 185 Roman Gomez (Belmont) 186 Mark Mastilir (Jesuit, Carmichael) 196 METER LOW HURDLES/Girls 174 Yvonne Boone (Fremont, Oakland) 175 Yvonne Boone (Fremont, Oakland) | 4:05.4 4:11.4 4:06.6 4:09.5 4:14.6 4:06.9 4:08.91 4:12.82 4:06.18 4:10.06 4:08.05 4:08.82 4:09.05 4:15.93 4:07.81 | 1973 Ron Whitaker (Wilson, San Francisco) 1974 Rod Connors (Cordova, Rancho Cordova) 1975 John Ware (Sacramento) 1976 Dareld Harris (Pittsburg) 1977 James Sanford (Pasadena) 1978 Bill Green (Cubberley, Palo Alto) 1979 Tony Banks (Morse, San Diego) 1980 Mike Turner (Centennial, Compson) 1981 David Timmons (Oakland) 1982 Fabian Cooper (Washington) 1983 Larry Walker (Edison, Fresno) 1984 Chip Rish (Marina) 1985 Chip Rish (Marina) 1986 Steve Lewis (American, Fresno) 100-METER DASH/Girls 1974 Janice Wiser (La Jolla) 1975 Sanda Howard (Manual Arts, L.A.) | 47.0 47.7 47.2 47.6 46.60 46.77 47.28 47.51 47.09 46.38 47.03 46.82 45.7 46.59 | 1971 Percell Keeling (Morningside, Inglewood) 1972 Dale Scott (El Cerrito) 1973 Randy Lopez (Alhambra) 1974 John Musich (Burbank) 1975 Conrad Suhr (Leigh, San Jose) 1976 Wyatt Bishop (Carlmont, Belmont) 1977 Jim Walters (Estancia, Costa Mesa) 1978 David Mack (Locke, L.A.) 1979 David Mack (Locke, L.A.) 1980 Peter Quinonez (Tulare) 1981 Pete Richardson (Berkeley) 1982 John Phillips (Los Altos) 1983 Kimmie James (Richmond) 1984 Eric Schemerhorn (Woodbridge) 1985 Sean Langer (Bakersfield) 1986 Vincent Thompson (Locke, L.A.) | 1:5 1:5 1:4 1:5 1:5 1:5 1:5 1:50 1:50 1:50 1:50 1:5 |
| 173 Alvin Gilmore (Lompoc) 174 Alvin Gilmore (Lompoc) 175 John Johnson (Skyline, Oakland) 176 Jim Arriola (Gahr, Cerritos) 177 Mark Stillman (Willow Glen, San Jose) 178 Paul Medvin (University, LA.) 179 Paul Medvin (University) 180 Larry Guinee (Castro Valley) 181 Jef Scott (El Camino, Sacramento) 182 Tom Grewe (Carpenteria) 183 Jim Frey (Yreka) 184 Roman Gomez (Belmont) 185 Roman Gomez (Belmont) 186 Mark Mastilir (Jesuit, Carmichael) 190-METER LOW HURDLES/Girls 174 Yvonne Boone (Fremont, Oakland) 175 Yvonne Boone (Fremont) 176 Tuti Lee (Merced) | 4:05.4 4:11.4 4:06.6 4:09.5 4:14.6 4:06.9 4:08.91 4:12.82 4:08.15 4:08.82 4:08.82 4:09.05 4:08.82 4:07.81 | 1973 Ron Whitaker (Wilson, San Francisco) 1974 Rod Connors (Cordova, Rancho Cordova) 1975 John Ware (Sacramento) 1976 Dareld Harris (Pittsburg) 1977 James Sanford (Pasadena) 1978 Bill Green (Cubberley, Palo Alto) 1979 Tony Banks (Morse, San Diego) 1980 Mike Turner (Centennial, Compson) 1981 David Timmons (Oakland) 1982 Fabian Cooper (Washington) 1983 Larry Walker (Edison, Fresno) 1984 Chip Rish (Marina) 1985 Chip Rish (Marina) 1986 Steve Lewis (American, Fresno) 100-METER DASH/Girls 1974 Janice Wiser (La Jolla) 1975 Sanda Howard (Manual Arts, L.A.) 1976 Pam Waters (Bell) 1977 Jeanette Bolden (Centennial, Compton) | 47.0 47.7 47.2 47.6 46.60 46.77 47.28 47.51 47.09 46.38 47.03 46.82 45.7 46.59 | 1971 Percell Keeling (Morníngside, Inglewood) 1972 Dale Scott (El Cerrito) 1973 Randy Lopez (Alhambra) 1974 John Musich (Burbank) 1975 Conrad Suhr (Leigh, San Jose) 1976 Wyatt Bishop (Carlmont, Belmont) 1977 Jim Walters (Estancia, Costa Mesa) 1978 David Mack (Locke, L.A.) 1979 David Mack (Locke, L.A.) 1980 Peter Quinonez (Tulare) 1981 Pete Richardson (Berkeley) 1982 John Phillips (Los Altos) 1983 Kimmie James (Richmond) 1984 Eric Schemerhorn (Woodbridge) 1985 Sean Langer (Bakersfield) 1986 Vincent Thompson (Locke, L.A.) 300-METER LOW HURDLES/Girls 1981 Audrey Williams (Saugus) 1982 Gayle Kellon (Walnut) | 1:5 1:5 1:4 1:5 1:5 1:5 1:5 1:50 1:50 1:50 1:50 1:5 |
| 73 Alvin Gilmore (Lompoc) 74 Rick Kimball (De La Salle, Concord) 75 John Johnson (Skyline, Oakland) 76 Jim Arriola (Gahr, Cerritos) 77 Mark Stillman (Willow Glen, San Jose) 78 Paul Medvin (University, LA.) 79 Paul Medvin (University) 80 Larry Guinee (Castro Valley) 81 Jef Scott (El Camino, Sacramento) 82 Tom Grewe (Carpenteria) 83 Jim Frey (Yreka) 84 Roman Gomez (Belmont) 85 Roman Gomez (Belmont) 86 Mark Mastilir (Jesuit, Carmichael) 10-METER LOW HURDLES/Girls 74 Yvonne Boone (Fremont, Oakland) 75 Yvonne Boone (Fremont) 76 Tuti Lee (Merced) 77 Kris Costello (Lynbrook, San Jose) | 4:05.4 4:11.4 4:06.6 4:09.5 4:14.6 4:06.9 4:08.91 4:12.82 4:06.18 4:10.06 4:08.05 4:08.05 4:15.93 4:07.81 | 1973 Ron Whitaker (Wilson, San Francisco) 1974 Rod Connors (Cordova, Rancho Cordova) 1975 John Ware (Sacramento) 1976 Dareld Harris (Pittsburg) 1977 James Sanford (Pasadena) 1978 Bill Green (Cubberley, Palo Alto) 1979 Tony Banks (Morse, San Diego) 1980 Mike Turner (Centennial, Compson) 1981 David Timmons (Oakland) 1982 Fabian Cooper (Washington) 1983 Larry Walker (Edison, Fresno) 1984 Chip Rish (Marina) 1985 Chip Rish (Marina) 1986 Steve Lewis (American, Fresno) 100-METER DASH/Girls 1974 Janice Wiser (La Jolla) 1975 Sanda Howard (Manual Arts, L.A.) 1976 Pam Waters (Bell) 1977 Jeanette Bolden (Centennial, Compton) 1978 Kella Bolton (Hill, San Jose) | 47.0 47.7 47.2 47.6 46.60 46.77 47.28 47.51 47.09 46.38 47.03 46.82 45.7 46.59 | 1971 Percell Keeling (Morningside, Inglewood) 1972 Dale Scott (El Cerrito) 1973 Randy Lopez (Alhambra) 1974 John Musich (Burbank) 1975 Conrad Suhr (Leigh, San Jose) 1976 Wyatt Bishop (Carlmont, Belmont) 1977 Jim Walters (Estancia, Costa Mesa) 1978 David Mack (Locke, L.A.) 1979 David Mack (Locke, L.A.) 1980 Peter Quinonez (Tulare) 1981 Pete Richardson (Berkeley) 1982 John Phillips (Los Altos) 1983 Kimmie James (Richmond) 1984 Eric Schemerhorn (Woodbridge) 1985 Sean Langer (Bakersfield) 1986 Vincent Thompson (Locke, L.A.) | 1:5 1:5 1:4 1:5 1:5 1:5 1:5 1:50 1:50 1:50 1:50 1:5 |
| 73 Alvin Gilmore (Lompoc) 74 Rick Kimball (De La Salle, Concord) 75 John Johnson (Skyline, Oakland) 76 Jim Arriola (Gahr, Cerritos) 77 Mark Stillman (Willow Glen, San Jose) 78 Paul Medvin (University, LA.) 79 Paul Medvin (University) 80 Larry Guinee (Castro Valley) 81 Jef Scott (El Camino, Sacramento) 82 Tom Grewe (Carpenteria) 83 Jim Frey (Yreka) 84 Roman Gomez (Belmont) 85 Roman Gomez (Belmont) 86 Mark Mastilir (Jesuit, Carmichael) 70 METER LOW HURDLES/Girls 74 Yvonne Boone (Fremont, Oakland) 75 Yvonne Boone (Fremont) 76 Tuti Lee (Merced) 77 Kris Costello (Lynbrook, San Jose) 78 Kris Costello (Lynbrook) | 4:05.4 4:11.4 4:06.6 4:09.5 4:14.6 4:06.9 4:08.91 4:12.82 4:08.15 4:08.82 4:08.82 4:09.05 4:08.82 4:07.81 | 1973 Ron Whitaker (Wilson, San Francisco) 1974 Rod Connors (Cordova, Rancho Cordova) 1975 John Ware (Sacramento) 1976 Dareld Harris (Pittsburg) 1977 James Sanford (Pasadena) 1978 Bill Green (Cubberley, Palo Alto) 1979 Tony Banks (Morse, San Diego) 1980 Mike Turner (Centennial, Compson) 1981 David Timmons (Oakland) 1982 Fabian Cooper (Washington) 1983 Larry Walker (Edison, Fresno) 1984 Chip Rish (Marina) 1985 Chip Rish (Marina) 1986 Steve Lewis (American, Fresno) 100-METER DASH/Girls 1974 Janice Wiser (La Jolla) 1975 Sanda Howard (Manual Arts, L.A.) 1976 Pam Waters (Bell) 1977 Jeanette Bolden (Centennial, Compton) 1978 Kella Bolton (Hill, San Jose) 1979 Gwen Loud (Westchester) | 47.0 47.7 47.2 47.6 46.60 46.77 47.28 47.51 47.09 46.38 47.03 46.82 45.7 46.59 | 1971 Percell Keeling (Morningside, Inglewood) 1972 Dale Scott (El Cerrito) 1973 Randy Lopez (Alhambra) 1974 John Musich (Burbank) 1975 Conrad Suhr (Leigh, San Jose) 1976 Wyatt Bishop (Carlmont, Belmont) 1977 Jim Walters (Estancia, Costa Mesa) 1978 David Mack (Locke, L.A.) 1979 David Mack (Locke) 1980 Peter Quinonez (Tulare) 1981 Pete Richardson (Berkeley) 1982 John Phillips (Los Altos) 1983 Kimmie James (Richmond) 1984 Eric Schemerhorn (Woodbridge) 1985 Sean Langer (Bakersfield) 1986 Vincent Thompson (Locke, L.A.) 300-METER LOW HURDLES/Girls 1981 Audrey Williams (Saugus) 1982 Gayle Kellon (Walnut) | 1:5 1:5 1:4 1:5 1:5 1:5 1:50 1:50 1:50 1:50 1:50 1: |
| 73 Alvin Gilmore (Lompoc) 74 Rick Kimball (De La Salle, Concord) 75 John Johnson (Skyline, Oakland) 76 Jim Arriola (Gahr, Cerritos) 77 Mark Stillman (Willow Glen, San Jose) 78 Paul Medvin (University, LA.) 79 Paul Medvin (University) 80 Larry Guinee (Castro Valley) 81 Jef Scott (El Camino, Sacramento) 82 Tom Grewe (Carpenteria) 83 Jim Frey (Yreka) 84 Roman Gomez (Belmont) 85 Roman Gomez (Belmont) 86 Mark Mastilir (Jesuit, Carmichael) 70 METER LOW HURDLES / Girls 74 Yvonne Boone (Fremont, Oakland) 75 Yvonne Boone (Fremont) 76 Tuti Lee (Merced) 77 Kris Costello (Lynbrook, San Jose) 78 Kris Costello (Lynbrook) 79 Janet Yarborough (Clovis) | 4:05.4 4:11.4 4:06.6 4:09.5 4:14.6 4:08.91 4:12.82 4:06.18 4:10.06 4:08.05 4:08.82 4:09.05 4:15.93 4:07.81 | 1973 Ron Whitaker (Wilson, San Francisco) 1974 Rod Connors (Cordova, Rancho Cordova) 1975 John Ware (Sacramento) 1976 Dareld Harris (Pittsburg) 1977 James Sanford (Pasadena) 1978 Bill Green (Cubberley, Palo Alto) 1979 Tony Banks (Morse, San Diego) 1980 Mike Turner (Centennial, Compson) 1981 David Timmons (Oakland) 1982 Fabian Cooper (Washington) 1983 Larry Walker (Edison, Fresno) 1984 Chip Rish (Marina) 1985 Chip Rish (Marina) 1986 Steve Lewis (American, Fresno) 100-METER DASH/Girls 1974 Janice Wiser (La Jolla) 1975 Sanda Howard (Manual Arts, L.A.) 1976 Pam Waters (Bell) 1977 Jeanette Bolden (Centennial, Compton) 1978 Kella Bolton (Hill, San Jose) 1979 Gwen Loud (Westchester) 1980 Sharon Ware (Berkeley) | 47.0 47.7 47.2 47.6 46.60 46.77 47.28 47.51 47.09 46.38 47.03 46.82 45.7 46.59 | 1971 Percell Keeling (Morningside, Inglewood) 1972 Dale Scott (El Cerrito) 1973 Randy Lopez (Alhambra) 1974 John Musich (Burbank) 1975 Conrad Suhr (Leigh, San Jose) 1976 Wyatt Bishop (Carlmont, Belmont) 1977 Jim Walters (Estancia, Costa Mesa) 1978 David Mack (Locke, L.A.) 1979 David Mack (Locke, L.A.) 1980 Peter Quinonez (Tulare) 1981 Pete Richardson (Berkeley) 1982 John Phillips (Los Altos) 1983 Kimmie James (Richmond) 1984 Eric Schemerhorn (Woodbridge) 1985 Sean Langer (Bakersfield) 1986 Vincent Thompson (Locke, L.A.) 300-METER LOW HURDLES/Girls 1981 Audrey Williams (Saugus) 1982 Gayle Kellon (Walnut) 1983 Gayle Kellon (Walnut) 1984 Leslie Maxie (Mills) | 1:5 1:5 1:4 1:5 1:5 1:5 1:5 1:50 1:50 1:50 1:50 1:5 |
| 73 Alvin Gilmore (Lompoc) 74 Rick Kimball (De La Salle, Concord) 75 John Johnson (Skyline, Oakland) 76 Jim Arriola (Gahr, Cerritos) 77 Mark Stillman (Willow Glen, San Jose) 78 Paul Medvin (University, LA.) 79 Paul Medvin (University) 80 Larry Guinee (Castro Valley) 81 Jef Scott (El Camino, Sacramento) 82 Tom Grewe (Carpenteria) 83 Jim Frey (Yreka) 84 Roman Gomez (Belmont) 85 Roman Gomez (Belmont) 86 Mark Mastilir (Jesuit, Carmichael) 70 METER LOW HURDLES/Girls 74 Yvonne Boone (Fremont, Oakland) 75 Yvonne Boone (Fremont) 76 Tuti Lee (Merced) 77 Kris Costello (Lynbrook, San Jose) 78 Kris Costello (Lynbrook) 79 Janet Yarborough (Clovis) 80 Judy Young (Berkeley) 81 Sherifa Sanders (Berkeley) | 4:05.4 4:11.4 4:06.6 4:09.5 4:14.6 4:08.91 4:12.82 4:06.18 4:10.06 4:08.05 4:08.82 4:09.05 4:15.93 4:07.81 11.1 10.7 13.83 14.01 13.52w 13.74 | 1973 Ron Whitaker (Wilson, San Francisco) 1974 Rod Connors (Cordova, Rancho Cordova) 1975 John Ware (Sacramento) 1976 Dareld Harris (Pittsburg) 1977 James Sanford (Pasadena) 1978 Bill Green (Cubberley, Palo Alto) 1979 Tony Banks (Morse, San Diego) 1980 Mike Turner (Centennial, Compson) 1981 David Timmons (Oakland) 1982 Fabian Cooper (Washington) 1983 Larry Walker (Edison, Fresno) 1984 Chip Rish (Marina) 1985 Chip Rish (Marina) 1986 Steve Lewis (American, Fresno) 100-METER DASH/Girls 1974 Janice Wiser (La Jolla) 1975 Sanda Howard (Manual Arts, L.A.) 1976 Pam Waters (Bell) 1977 Jeanette Bolden (Centennial, Compton) 1978 Kella Bolton (Hill, San Jose) 1979 Gwen Loud (Westchester) 1980 Sharon Ware (Berkeley) 1981 Sharon Ware (Berkeley) | 47.0 47.7 47.2 47.6 46.60 46.77 47.28 47.51 47.09 46.38 47.03 46.82 45.7 46.59 | 1971 Percell Keeling (Morningside, Inglewood) 1972 Dale Scott (El Cerrito) 1973 Randy Lopez (Alhambra) 1974 John Musich (Burbank) 1975 Conrad Suhr (Leigh, San Jose) 1976 Wyatt Bishop (Carlmont, Belmont) 1977 Jim Walters (Estancia, Costa Mesa) 1978 David Mack (Locke, L.A.) 1979 David Mack (Locke, L.A.) 1980 Peter Quinonez (Tulare) 1981 Pete Richardson (Berkeley) 1982 John Phillips (Los Altos) 1983 Kimmie James (Richmond) 1984 Eric Schemerhorn (Woodbridge) 1985 Sean Langer (Bakersfield) 1986 Vincent Thompson (Locke, L.A.) 300-METER LOW HURDLES/Girls 1981 Audrey Williams (Saugus) 1982 Gayle Kellon (Walnut) 1983 Gayle Kellon (Walnut) 1984 Leslie Maxie (Mills) 1985 Leslie Maxie (Mills) 1985 Leslie Maxie (Mills, Millbrae) | 1:5 1:5 1:4 1:5 1:5 1:5 1:5 1:50 1:50 1:50 1:50 1:5 |
| 73 Alvin Gilmore (Lompoc) 74 Rick Kimball (De La Salle, Concord) 75 John Johnson (Skyline, Oakland) 76 Jim Arriola (Gahr, Cerritos) 77 Mark Stillman (Willow Glen, San Jose) 78 Paul Medvin (University, LA.) 79 Paul Medvin (University) 80 Larry Guinee (Castro Valley) 81 Jef Scott (El Camino, Sacramento) 82 Tom Grewe (Carpenteria) 83 Jim Frey (Yreka) 84 Roman Gomez (Belmont) 85 Roman Gomez (Belmont) 86 Mark Mastilir (Jesuit, Carmichael) 70 METER LOW HURDLES / Girls 71 Yvonne Boone (Fremont, Oakland) 72 Yvonne Boone (Fremont) 73 Kris Costello (Lynbrook, San Jose) 74 Kris Costello (Lynbrook) 75 Janet Yarborough (Clovis) 76 Judy Young (Berkeley) 77 Strifa Sanders (Berkeley) 78 Natalie Spinks (Skyline) | 4:05.4 4:11.4 4:06.6 4:09.5 4:14.6 4:06.9 4:08.91 4:12.82 4:06.18 4:10.06 4:08.05 4:08.82 4:09.05 4:15.93 4:07.81 11.1 10.1 10.7 13.87 13.87 13.88 | 1973 Ron Whitaker (Wilson, San Francisco) 1974 Rod Connors (Cordova, Rancho Cordova) 1975 John Ware (Sacramento) 1976 Dareld Harris (Pittsburg) 1977 James Sanford (Pasadena) 1978 Bill Green (Cubberley, Palo Alto) 1979 Tony Banks (Morse, San Diego) 1980 Mike Turner (Centennial, Compson) 1981 David Timmons (Oakland) 1982 Fabian Cooper (Washington) 1983 Larry Walker (Edison, Fresno) 1984 Chip Rish (Marina) 1985 Chip Rish (Marina) 1986 Steve Lewis (American, Fresno) 100-METER DASH/Girls 1974 Janice Wiser (La Jolla) 1975 Sanda Howard (Manual Arts, L.A.) 1976 Pam Waters (Bell) 1977 Jeanette Bolden (Centennial, Compton) 1978 Kella Bolton (Hill, San Jose) 1979 Gwen Loud (Westchester) 1980 Sharon Ware (Berkeley) 1981 Sharon Ware (Berkeley) 1982 Gervaise McGraw (Ganesha, Pomona) | 47.0 47.7 47.2 47.6 46.60 46.77 47.28 47.51 47.09 46.38 47.03 46.82 45.7 46.59 10.8 10.7 11.0 10.48w 10.92 11.42 11.66 11.69 | 1971 Percell Keeling (Morningside, Inglewood) 1972 Dale Scott (El Cerrito) 1973 Randy Lopez (Alhambra) 1974 John Musich (Burbank) 1975 Conrad Suhr (Leigh, San Jose) 1976 Wyatt Bishop (Carlmont, Belmont) 1977 Jim Walters (Estancia, Costa Mesa) 1978 David Mack (Locke, L.A.) 1979 David Mack (Locke, L.A.) 1980 Peter Quinonez (Tulare) 1981 Pete Richardson (Berkeley) 1982 John Phillips (Los Altos) 1983 Kimmie James (Richmond) 1984 Eric Schemerhorn (Woodbridge) 1985 Sean Langer (Bakersfield) 1986 Vincent Thompson (Locke, L.A.) 300-METER LOW HURDLES/Girls 1981 Audrey Williams (Saugus) 1982 Gayle Kellon (Walnut) 1983 Gayle Kellon (Walnut) 1984 Leslie Maxie (Mills) 1985 Leslie Maxie (Mills) 1985 Leslie Maxie (Mills, Millbrae) | 1:5 1:5 1:4 1:5 1:5 1:5 1:5 1:50 1:50 1:50 1:50 1:5 |
| 73 Alvin Gilmore (Lompoc) 74 Rick Kimball (De La Salle, Concord) 75 John Johnson (Skyline, Oakland) 76 Jim Arriola (Gahr, Cerritos) 77 Mark Stillman (Willow Glen, San Jose) 78 Paul Medvin (University, LA.) 79 Paul Medvin (University) 80 Larry Guinee (Castro Valley) 81 Jef Scott (El Camino, Sacramento) 82 Tom Grewe (Carpenteria) 83 Jim Frey (Yreka) 84 Roman Gomez (Belmont) 85 Roman Gomez (Belmont) 86 Mark Mastilir (Jesuit, Carmichael) 70 METER LOW HURDLES/Girls 74 Yvonne Boone (Fremont, Oakland) 75 Yvonne Boone (Fremont) 76 Tuti Lee (Merced) 77 Kris Costello (Lynbrook, San Jose) 78 Kris Costello (Lynbrook, San Jose) 79 Janet Yarborough (Clovis) 70 Judy Young (Berkeley) 71 Sherifa Sanders (Berkeley) 72 Natalie Spinks (Skyline) 73 Chewaukii Knighten (Locke, L.A.) | 4:05.4 4:11.4 4:06.6 4:09.5 4:14.6 4:08.9 4:08.91 4:12.82 4:06.18 4:10.06 4:08.05 4:08.05 4:15.93 4:07.81 11.1 10.7 13.97 13.83 14.01 13.52w 13.74 13.88 13.88 13.88 | 1973 Ron Whitaker (Wilson, San Francisco) 1974 Rod Connors (Cordova, Rancho Cordova) 1975 John Ware (Sacramento) 1976 Dareld Harris (Pittsburg) 1977 James Sanford (Pasadena) 1978 Bill Green (Cubberley, Palo Alto) 1979 Tony Banks (Morse, San Diego) 1980 Mike Turner (Centennial, Compson) 1981 David Timmons (Oakland) 1982 Fabian Cooper (Washington) 1983 Larry Walker (Edison, Fresno) 1984 Chip Rish (Marina) 1985 Chip Rish (Marina) 1986 Steve Lewis (American, Fresno) 100-METER DASH/Girls 1974 Janice Wiser (La Jolla) 1975 Sanda Howard (Manual Arts, L.A.) 1976 Pam Waters (Bell) 1977 Jeanette Bolden (Centennial, Compton) 1978 Kella Bolton (Hill, San Jose) 1979 Gwen Loud (Westchester) 1980 Sharon Ware (Berkeley) 1981 Sharon Ware (Berkeley) | 47.0 47.7 47.2 47.6 46.60 46.77 47.28 47.51 47.09 46.38 47.03 46.82 45.7 46.59 | 1971 Percell Keeling (Morningside, Inglewood) 1972 Dale Scott (El Cerrito) 1973 Randy Lopez (Alhambra) 1974 John Musich (Burbank) 1975 Conrad Suhr (Leigh, San Jose) 1976 Wyatt Bishop (Carlmont, Belmont) 1977 Jim Walters (Estancia, Costa Mesa) 1978 David Mack (Locke, L.A.) 1979 David Mack (Locke, L.A.) 1980 Peter Quinonez (Tulare) 1981 Pete Richardson (Berkeley) 1982 John Phillips (Los Altos) 1983 Kimmie James (Richmond) 1984 Eric Schemerhorn (Woodbridge) 1985 Sean Langer (Bakersfield) 1986 Vincent Thompson (Locke, L.A.) 300-METER LOW HURDLES/Girls 1981 Audrey Williams (Saugus) 1982 Gayle Kellon (Walnut) 1983 Gayle Kellon (Walnut) 1984 Leslie Maxie (Mills) 1985 Leslie Maxie (Mills) 1985 Leslie Maxie (Mills, Millbrae) | 1:5 1:5 1:4 1:5 1:5 1:5 1:5 1:50 1:50 1:50 1:50 1:5 |
| 73 Alvin Gilmore (Lompoc) 74 Rick Kimball (De La Salle, Concord) 75 John Johnson (Skyline, Oakland) 76 Jim Arriola (Gahr, Cerritos) 77 Mark Stillman (Willow Glen, San Jose) 78 Paul Medvin (University, LA.) 79 Paul Medvin (University) 80 Larry Guinee (Castro Valley) 81 Jef Scott (El Camino, Sacramento) 82 Tom Grewe (Carpenteria) 83 Jim Frey (Yreka) 84 Roman Gomez (Belmont) 85 Roman Gomez (Belmont) 86 Mark Mastilir (Jesuit, Carmichael) 70 METER LOW HURDLES/Girls 74 Yvonne Boone (Fremont) 75 Yvonne Boone (Fremont) 76 Tuti Lee (Merced) | 4:05.4 4:11.4 4:06.6 4:09.5 4:14.6 4:06.9 4:08.91 4:12.82 4:06.18 4:10.06 4:08.05 4:08.82 4:09.05 4:15.93 4:07.81 11.1 10.1 10.7 13.87 13.87 13.88 | 1973 Ron Whitaker (Wilson, San Francisco) 1974 Rod Connors (Cordova, Rancho Cordova) 1975 John Ware (Sacramento) 1976 Dareld Harris (Pittsburg) 1977 James Sanford (Pasadena) 1978 Bill Green (Cubberley, Palo Alto) 1979 Tony Banks (Morse, San Diego) 1980 Mike Turner (Centennial, Compson) 1981 David Timmons (Oakland) 1982 Fabian Cooper (Washington) 1983 Larry Walker (Edison, Fresno) 1984 Chip Rish (Marina) 1985 Chip Rish (Marina) 1986 Steve Lewis (American, Fresno) 100-METER DASH/Girls 1974 Janice Wiser (La Jolla) 1975 Sanda Howard (Manual Arts, L.A.) 1976 Pam Waters (Bell) 1977 Jeanette Bolden (Centennial, Compton) 1978 Kella Bolton (Hill, San Jose) 1979 Gwen Loud (Westchester) 1980 Sharon Ware (Berkeley) 1981 Sharon Ware (Berkeley) 1982 Gervaise McGraw (Ganesha, Pomona) 1983 Lisa Winston (Jordan, L.B.) | 47.0 47.7 47.2 47.6 46.60 46.77 47.28 47.51 47.09 46.38 47.03 46.38 47.03 46.59 10.8 10.7 11.0 10.48w 10.92 10.62 11.42 11.66 11.69 11.73 | 1971 Percell Keeling (Morningside, Inglewood) 1972 Dale Scott (El Cerrito) 1973 Randy Lopez (Alhambra) 1974 John Musich (Burbank) 1975 Conrad Suhr (Leigh, San Jose) 1976 Wyatt Bishop (Carlmont, Belmont) 1977 Jim Walters (Estancia, Costa Mesa) 1978 David Mack (Locke, L.A.) 1979 David Mack (Locke, L.A.) 1980 Peter Quinonez (Tulare) 1981 Pete Richardson (Berkeley) 1982 John Phillips (Los Altos) 1983 Kimmie James (Richmond) 1984 Eric Schemerhorn (Woodbridge) 1985 Sean Langer (Bakersfield) 1986 Vincent Thompson (Locke, L.A.) 300-METER LOW HURDLES/Girls 1981 Audrey Williams (Saugus) 1982 Gayle Kellon (Walnut) 1983 Gayle Kellon (Walnut) 1984 Leslie Maxie (Mills) 1985 Leslie Maxie (Mills) 1985 Leslie Maxie (Mills, Millbrae) | 1:5 1:5 1:4 1:5 1:5 1:5 1:5 1:50 1:50 1:50 1:49 1:50 1:50 1:49 1:50 1:49 1:50 1:49 1:50 1:49 1:50 1:49 1:50 1:49 1:50 1:50 |

Starting Blocks...



| 300 METER INTERMEDIATE HURDLE | S/Bovs | 1976 Pam Waters (Bell) | 24.8 |
|---|--------|---|--------|
| 1957 Jesse Bradford (Shafter) | 19.0 | 1977 Kim Robinson (Westchester) | 23.97 |
| 1957 Jesse Bradford (Sharter) 1958 David Douglas (East, Bakersfield) | 19.0 | 1978 Kella Bolton (Hill, San Jose) | 23.53 |
| 1959 Dixon Farmer (Miramonte, Orinda) | 19.2 | 1980 Sheri Howard (Kennedy, Granada Hills) | 23.19 |
| 1960 Robert Bonds (Polytechnic, Riverside) | 18.8 | 1981 Denean Howard (Kennedy, Granada Hills) | 23.73 |
| 1961 Bill Mackey (East Bakersfield) | 19.1 | 1982 Denean Howard (Kennedy) | 23.53 |
| 1962 Ed Moody (McClymonds, Oakland) | 18.3 | 1983 Lisa Winston (Jordan, L.B.) | 23.83 |
| 1963 Alvin Mann (Edison, Fresno) | 18.9 | 1984 Paulette Blalock (Compton) | 23.59 |
| 1964 Earl McCullouch (Polytechnic, Long Beach) | 18.4 | 1985 Tami Stiles (Hawthorne) | 23.45 |
| 1965 Manuel Murrell (Polytechnic, Long Beach) | 18.2* | 1986 Tami Stiles (Hawthorne) | 24.02 |
| 1966 George Farmer (Puente, La Puente) | 18.7 | | |
| 1967 Jerry Proctor (Muir, Pasadena) | 18.7** | | |
| 1968 Roy Hamley (Lowell, Whittier) | 18.8 | | |
| 1969 Jerry Wilson (Roosevelt, Fresno) | 18.3 | 200-METER DASH/Boys | |
| 1970 Milt Turner (Castlemont, Oakland) | 18.6 | 1957 Preston Griffin (Centennial, Compton) | 21.3 |
| 1971 Charles Jackson (Lompoc) | 18.5 | 1958 Mel Clipper (Muir, Pasadena) | 20.7 |
| 1972 Daniel Jones (Palo Verde, Blythe) | 18.7 | 1959 Hubie Watson (Jordan, L.A.) | 21.6 |
| 1973 Randall Jeffrey (Los Angeles) | 18.7 | 1960 Bill Cowings (Fowler) | 21.0 |
| 1974 Fred Shaw (Muir, Pasadena) | 18.9** | 1961 Forest Beaty (Hoover, Glendale) | 21.5 |
| 1975 Dedy Cooper (Ells, Richmond) | 36.5 | 1962 Richard Stebbins (Fremont, L.A.) | 20.9 |
| 1976 Charles White (San Fernando) | 36.7 | 1963 John House (Muir, Pasadena) | 21.3 |
| 1977 Andre Phillips (Silver Creek, San Jose) | 36.43 | 1964 Jim Hines (McClymonds, Oakland) | 21.5** |
| 1978 Gary Lee (Polytechnic, Long Beach) | 36.58 | 1965 Harold Busby (Muir, Pasadena) | 21.0 |
| 1979 Gary Lee (Polytechnic) | 36.22 | 1966 Phil Underwood (Dorsey, L.A.) | 21.2 |
| 1980 Don Ward (St. Mary's, Berkeley) | 36.57 | 1967 Mel Gray (Montgomery, Santa Rosa) | 20.7** |
| 1981 Walter Murray (Berkeley) | 36.26 | 1968 Willie Deckard (Dorsey, L.A.) | 21.7 |
| 1982 Steve Kerho (Mission Viejo) | 35.85 | 1969 Willie Robinson (Central, El Centro) | 21.7 |
| 1983 Danny Harris (Perris) | 35.52 | 1970 Jackie White (Santa Ana) | 21.5 |
| 1984 George Porter (Cabrillo) | 36.10 | 1971 Chuck Bommarito (Crestmoor, San Bruno) | 21.2 |
| 1985 George Porter (Cabrillo) | 35.50 | 1972 Mike Shavers (Albany) | 21.0 |
| 1986 Rodney Bradshaw (Saugus) | 37.30 | 1973 Clancy Edwards (Santa Ana) | 21.2 |
| 1500 Housey Brassman (oaagas) | 07.00 | 1974 Millard Hampton (Silver Creek, San Jose) | 21.1 |
| | | 1975 Billy Mullins (Hamilton, L.A.) | 21.2 |
| | | 1976 Billy Mullins (Hamilton) | 21.6 |
| OOO METER RACH (O' I | | 1977 David Russell (Henry, San Diego) | 20.97 |
| 200-METER DASH/Girls | | 1978 Michael Sanford (Pasadena) | 21.42 |
| 1974 Janice Wiser (LaJolla) | 24.2 | 1979 Michael Sanford (Pasadena) | 21.00 |
| 1975 Pam Waters (Bell, San Jose) | 24.4 | 1980 Ken Robinson (Berkeley) | 21.21 |
| | | ************************************** | |

Los Gatos Track & Field Camp

A Day Camp for All Coaches ...

Shot Put ★ Discus ★ Javelin ★ Hammer Hurdles ★ Distance

... and Athletes 13-21 yrs.

Camp Staff

Olympians * Ed Burke * Dr. Ladislav Pataki ★ Mac Wilkins

Coaches * Joy Upshaw * Willie Harmatz Los Gatos High School

- Technique Video Analysis -
- Personalized Training Programs -
- Weight Training Mental Training -- Competition -

LIMITED ENROLLMENT - \$150

For Reservation, send \$50 Deposit to: Los Gatos Track Camp 285 E. Main Street, Los Gatos, CA 95030

For More Information, call (408) 354-5808

| 1981 | Kevin Wilhite (Cordova, Rancho Cordova) | 20.81 |
|------|--|----------|
| 1982 | Antonio Manning (Hamilton) | 21.05 |
| 1983 | Henry Thomas (Hawthorne) | 21.02 |
| 1984 | Henry Thomas (Hawthorne) | 20.77 |
| 1985 | Michael March (Hawthorne) | 20.83 |
| 1986 | Quincy Watts (Taft) | 21.03 |
| *Rec | ord disallowed | |
| **Tu | rn (since 1967, te 220 and then 200 meters | were run |

exclusively around one turn).

3200-METER RUN/Girls

| 1977 | Roxanne Bier (Independence, San Jose) | 10:39.7 |
|------|---------------------------------------|----------|
| 1978 | Cheri Williams (Livermore) | 10:17.71 |
| 1979 | Lisa Scaduto (Santa Monica) | 10.35.0 |
| 1980 | Vicki Cook (Alemany, Mission Hills) | 10:14.78 |
| 1981 | Vicki Cook (Alemany) | 10:12.31 |
| 1982 | Vicki Cook (Alemany) | 10:16.27 |
| 1983 | Cory Shubert (Del Mar, San Jose) | 10:08.14 |
| 1984 | Kirsten O'Hara (Palos Verde) | 10:11.82 |
| 1985 | Rebecca Chamberlain (Leigh, San Jose) | 10:23.85 |
| 1986 | Laurie Chapman (Gunderson, San Jose) | 10:12.86 |

9:12.9

3200-METER RUN/Boys

| 1965 | Ralph Gamez (Berkeley) | 9:12.9 |
|------|---------------------------------------|---------|
| 1966 | Ralph Gamez (Berkeley) | 9:01.€ |
| 1967 | Pete Romero (Reedley) | 9:00.5 |
| 1968 | Ruben Chappins (Excelsior, Norwalk) | 9:05.7 |
| 1969 | Ruben Chappins (Excelsior) | 8:57.0 |
| 1970 | Ron Johnson (West, Torrance) | 8:55.6 |
| 1971 | Dale Fleet (Claremont, San Diego) | 8:53.8 |
| 1972 | Curtis Beck (Santa Monica) | 8:52.3 |
| 1973 | Terry Williams (Lompoc) | 8:54.8 |
| 1974 | Rich Kimball (DeLa Salle, Concord) | 8:46.5 |
| 1975 | Eric Hulst (Laguna Beach) | 8:44.9 |
| 1976 | Eric Hulst (Laguna Beach) | 8:57.3 |
| 1977 | Frank Assumma (Eisenhower, Rialto) | 8:52.9 |
| 1978 | Jeff Nelson (Burbank) | 8:59.28 |
| 1979 | Jeff Nelson (Burbank) | 8:47.35 |
| 1980 | Andy Diconti (LaCanada) | 8:55.79 |
| 1981 | Jon Butler (Edison, Hintington Beach) | 8:46.78 |
| 1982 | Harold Kuphaldt (Bella Vista) | 8:51.99 |
| 1983 | Eric Reynolds (Camarillo) | 8:54.75 |
| 1984 | Roman Gomez (Belmont) | 8:58.91 |
| 1985 | Roman Gomez (Belmont) | 9:03.05 |
| 1986 | Eric Mastilir (Jesuit, Carmichael) | 8:44.95 |
| | | |

1600 METER RELAYS/Girls

| 1974 | Berkeley | 3:46.4 |
|------|------------------------------|---------|
| 1975 | Washignton, Los Angeles | 3:44.5 |
| 1976 | Fremont, Los Angeles | 3:55.9 |
| 1977 | Locke, Los Angeles | 3:52.1 |
| 1978 | Fremont, Los Angeles | 3:51.93 |
| 1979 | San Gorgonio, San Bernardino | 3:44.05 |
| 1980 | Kennedy, Granada Hills | 3:37.98 |
| 1981 | Kennedy, Granada Hills | 3:37.71 |
| 1982 | Dorsey, Los Angeles | 3:41.72 |
| 1983 | Dorsey, Los Angeles | 3:46.24 |
| 1984 | Locke, Los Angeles | 3:38.65 |
| 1985 | Muir, Pasadena | 3:43.30 |
| 1986 | Compton | 3:42.31 |

1600 METER RELAYS/Boys

| 1000 METER HEERTO, Boyo | | | | | | |
|-------------------------|-------------------------|---------|--|--|--|--|
| 1968 | Centennial, Compton | 3:14.3 | | | | |
| 1969 | Los Angeles | 3:15.2 | | | | |
| 1970 | Los Altos | 3:15.6 | | | | |
| 1971 | Castlemont, Oakland | 3:13.2 | | | | |
| 1972 | El Cerrito | 3:17.6 | | | | |
| | Cordova, Rancho Cordova | 3:17.4 | | | | |
| 1974 | Muir, Pasadena | 3:13.8 | | | | |
| 1975 | Ells, Richmond | 3:15.7 | | | | |
| 1976 | Pasadena | 3:18.2 | | | | |
| | Pasadena | 3:13.7 | | | | |
| 1978 | Banning, Wilmington | 3:11.57 | | | | |
| 1979 | Locke, Los Angeles | 3:14.04 | | | | |
| 1980 | Centennial, Compton | 3:10.37 | | | | |
| 1981 | Berkeley | 3:08.94 | | | | |
| 1982 | Compton | 3:14.45 | | | | |
| 1983 | Hawthorne | 3:10.11 | | | | |
| 1984 | Hawthorne | 3:09.45 | | | | |
| | Hawthorne | 3:14.13 | | | | |
| 1986 | Hawthorne | 3:14.79 | | | | |
| | | | | | | |

LEAGUE LEADER

