

# When it comes to sports, we're quite a team.

When it comes to high school sports, our sportswriters really know the score. Because when they set out for the court or the field, they're ready to cover the action from start to finish. They know the players and they know the game. And our winning team of photographers is ready to catch all the action.

> But after the game's over and the fans go home, our team is just waiting to field all the action to you with first hand, up-to-the minute details.

High school athletics is as important to us as it is to you. And when it comes to winning teams, we're really good sports.

Be a winner. Subscribe to the Contra Costa Times today! Phone **933-1717** 



2640 Shadelands Drive Walnut Creek, Ca. 94598 'We're making a good thing even better.''



CIF President

#### WELCOME TO THE WONDERFUL WORLD OF SPORTS

You as a participant have reached the pinacle of success in high school sports. Your hard work has put you at a level that many do not achieve. Congratulations for a job well done.

Interscholastic athletics for boys and girls are considered to be an integral segment of the total educational program. Your continued support assists us in maintaining an outstanding program.

Toy Balano

#### THE CIF:

#### Doing the Job for Prep Sports Since 1914

In 1914, as high school athletic teams began crossing district lines to compete with neighboring schools, the CIF was established to provide consistency in sports rules and a safe, rewarding environment for young California athletes. Since that beginning, with fewer than 20,000 athletes, the organization has grown to become the largest youth agency in the state, serving over 500,000 young student-athletes each year.

During dynamic growth years, the CIF saw participation in high school sports double (for both boys and girls) between 1965-1975, and, although since 1978 some leveling-off has occurred in numbers of students participating, indications are that such a trend is due more to a lack of available school programs rather than to a lack of interest or desire on the students' part.

Few Californians realize that the CIF, the sole administrative body of interscholastic athletics, is an independent organization that has been carefully structured to provide needed services to the youth of the state without placing unfair burdens on the public education system. Athletic programs conducted in all 1200 secondary-schools in the state do not exist simply because students desire to participate in sports. The CIF utilizes the volunteer services of over 10,000 persons who are charged with the task of ensuring effective athletic programs for all of the public, private, and parochial high schools of the state.

As a result of effective planning, sound program administration, and a determination to support the philosophy that all student-athletes in our state should be provided with equal participation opportunities, the CIF has propelled California into uncontested leadership in the nurturing of outstanding athletes. Former and current California high school athletes hold more national records than do students from any other state – and our youngsters continue to be highly recruited by top-notch universities across the country. Many of the names are legend – Amy Alcott, Rick Monday, Bill Walton, Pat Haden, John McKay, Scott McGregor, Ron Cuccia, Jill Sterkel, Sherri Howard; all former CIF athletes, all outstanding men and women of whom Californians can be proud.

#### NORCAL MEET OFFICIALS

Meet director: Don Bailes.

Track Committee: Linda Sawyer, John Nules, Gil Lemmon, Andy Gainoza, Paul Gaddini, Sandy Berman.

Announcer: Sandy Berman.

Historian: Keith Conning; Aid, Bob Traum.

Meet referee: Jim Underhill.

Scorekeeper: Hart and Betty Fairclough.

Starter: John Nules. Recall: Darryl Ellengson. Clerk of the Course: Todd Anderson.


Clerk: Warren Bedell; assistant, Trevor Barker.

Accutrack: Andy Gainza; assistants, Jim Hanson, Phil Maynard. Reader: Bill Pratt. Finish line: Moreau High School; Runner: Clare Souza; Blocks: Christie and Kim Goeller; Hurdle crew: Berkeley High School; State meet entries: Aaron Ward.

Head inspector: Bob English; inspectors: Bev Tamrem, Paul Mack, Scarlette Martinez, Manny Myer, Bill O'Toole, Frank Zapata, Mike Bean, Mark Johnson, Keith Dawson, Will Mathews, Chris Krisman, Dave Silveira, Herman Lema, Strr Brooks.

Marshalls: Tim Bruder, Joe Cruz, Walter Pratt, Chris Bechtal, Orv Thisius; gates: Jerry Walser, Ron Geissler, Matt Meredith.

Trainer: Glenn Borgenson, CSUH; tickets: Jennifer Gaddini; souvenir sales: Berkeley High Booster Club.



THOMAS E. BYRNES State CIF Commissioner

### FROM THE STATE CIF OFFICE

The State CIF Federated Council welcomes participants and spectators to the State CIF Championships.

The caliber of interscholastic competition in California is second to none in the United States, and this outstanding activity should set new standards of excellence in the field of high-school athletics.



MARGARET R. DAVIS Associate Commissioner

The *California Interscholastic Federation* is devoted to the promotion and betterment of athletics in California high schools. Its purpose has been to stimulate uniform procedures in the conduct of athletic contests, to promote friendly relationships and sportsmanship between schools and to ensure that interscholastic athletics will continue to contribute to the educational curriculum of our schools.

#### CIF FEDERATED COUNCIL

TONY BALSAMO, President Principal, Apple Valley H. S.

JOHN SANDERS Past President, Reseda

RAY BELL Rep. Assoc.of Calif. School Administrators, Pierce Jt. U.H.S.D. **GEORGE BERGNA** Vice Principal, Santa Clara SISTER MARY BRENNAN Principal, St. Elizabeth ELEANOR BROWN Principal, Del Campo SHEILA BURRUD Girls Athletic Dir., Muir JUG COVICH Principal, Placer MOE CHAVEZ Principal, Downey MARJORIE CRAWFORD Athletic Director, Shasta DAN FUKUSHIMA Rep. Cal Coaches' Assoc., Independence MERRITT GILBERT Superintendent/Principal, Sierra DONALD HOLMSTEDT Principal, Fremont

CARL BERRA Central Section LARRY RICE Central Coast Section JIM CHEFFERS Los Angeles City Section EXECUTIVE COMMITTEE

WILBUR CONKLIN Executive Committee Principal, Mt. Pleasant H.S.

VINCENTINE CONTRERO Executive Committee Assistant Principal, Wilson H.S.

MARY ANNE HOUX Rep. Calif. School Boards Association, Chico RUDY GATTI Rep. Superintendents' Liaison Committee, Santa Clara U.S.D. BRUCE KEUNING Principal, Valley Christian PHILLIP LUM Principal, Abraham Lincoln GALE MARTELLA Rep., Calif. Coaches' Assoc., Sacramento ELROY MCGLOTHEN Principal, Jordan HERB MEYER Rep. Calif. St. Athletics Directors' Assn., El Camino JOYCE MURRAY Assistant Principal, Hanford NEAL OLSEN Admin. Dir. of Finance, Kern H.S.D. **ROBERT PACKER** Asst. Superintendent, Tustin U.S.D.

#### - CIF SECTION COMMISSIONERS -

PAUL GADDINI North Coast Section GREG LEMASTER Northern Section LOUIS JONES Oakland City Section CLARKE COOVER Sac-Joaquin Section VANCE NELSON Executive Committee Principal, Irvington H.S.

MARY REED Executive Committee Physical Education Consultant, Oakland U.S.D.

> LEW PEBBLES Rep., State Department of Education. Sacramento LYNDA RICK Rep. Calif. Athletic Dir. Assoc., Arden JOHN RILEY Principal, Central Valley JANINE STARK Principal, Monta Vista ROBERT THOMAS Superintendent, Fallbrook U.H.S.D. RENE TOWNSEND Asst. Superintendent, Vista U.S.D. **GLORIA WEBSTER** Principal, Eagle Rock FLOYD "DUTCH" WILLIAMS Principal, Lodi DR. ROBERT LOVELAND Medical Consultant ANDREW PATTERSON Attorney-at-Law ROBERT STEUART Insurance Consultant

> > KENDALL WEBB San Diego Section ANNE HEINLINE San Francisco Section RAY PLUTKO Southern Section

# Northern California Track & Field Championships

### at Edwards Stadium Berkeley, California

NOR-CAL CIF CHAMPIONSHIPS

MPIONSHIPS EDWAR

EDWARDS STADIUM UC BERK.

MAY 25, 1984

SCHEDULE OF EVENTS

| EVENT | # NAME               | DIVISION | PRELIM SEMI | FINAL      |
|-------|----------------------|----------|-------------|------------|
| 1     | TRIPLE JUMP          | BOYS     | FRI-11:30a  | SAT-11:00a |
| 2     | DISCUS               | BOYS     | FRI-12:00p  | SAT-11:00a |
| 3     | DISCUS               | GIRLS    | FRI- 1:15p  | SAT-12:00p |
| 4     | LONG JUMP            | GIRLS    | FRI-1:15pm  | SAT-12:30p |
| 5     | POLE VAULT           | BOYS     | FRI-12:15p  | SAT-1:00pm |
| 6     | HIGH JUMP            | GIRLS    | FRI-12:00p  | SAT-1:00pm |
| 7     | LONG JUMP            | BOYS     | FRI-3:00pm  | SAT-2:00pm |
| 8     | SHOT PUT             | BOYS     | FRI-2:00pm  | SAT-2:00pm |
| 9     | HIGH JUMP            | BOYS     | FRI-2:30pm  | SAT-3:00pm |
| 10    | TRIPLE JUMP          | GIRLS    | FRI-4:45pm  | SAT-3:30pm |
| 11    | SHOT PUT             | GIRLS    | FRI-3:45pm  | SAT-4:00pm |
| 12    | 100M LOW HURDLES     | GIRLS    | FRI-3:00pm  | SAT-2:00pm |
| 13    | 3200M RUN            | GIRLS    |             | SAT-2:08pm |
| 14    | 400M RELAY           | GIRLS    | FRI-3:10pm  | SAT-2:28pm |
| 15    | 400M RELAY           | BOYS     | FRI-3:25pm  | SAT-2:34pm |
| 16    | 800M RUN             | GIRLS    | FRI-3:40pm  | SAT-2:40pm |
| 17    | 800M RUN             | BOYS     | FRI-3:50pm  | SAT-2:47pm |
| 18    | 100M DASH            | GIRLS    | FRI-4:00pm  | SAT-2:54pm |
| 19    | 100M DASH            | BOYS     | FRI-4:10pm  | SAT-3:00pm |
| 20    | 110M HIGH HURDLES    | BOYS     | FR1-4:25pm  | SAT-3:10pm |
| 21    | 3200M RUN            | BOYS     |             | SAT-3:17pm |
| 22.   | 400M DASH            | GIRLS    | FRI-4:35pm  | SAT-3:41pm |
| 23    | 400M DASH            | BOYS     | FRI-4:45pm  | SAT-3:47pm |
| 24    | 200M DASH            | GIRLS    | FRI-4:55pm  | SAT-3:55pm |
| 25    | 200M DASH            | BOYS     | FRI-5:05pm  | SAT-4:00pm |
| 26    | 300M LOW HURDLES     | GIRLS    | FRI-5:20pm  | SAT-4:09pm |
| 27    | 300M INTERM. HURDLES | BOYS     | FRI-5:30pm  | SAT-4:14pm |
| 28    | 1600M RUN            | GIRLS    | FRI-5:45pm  | SAT-4:20pm |
| 29    | 1600M RUN            | BOYS     | FRI-6:00pm  | SAT-4:31pm |
| 30    | 1600M RELAY          | GIRLS    | FRI-6:15pm  | SAT-4:41pm |
| 31    | 1600M RELAY          | BOYS     | FRI-6:30pm  | SAT-4:50pm |

# #1 --- BOYS TRIPLE JUMP

| NUMBER | NAME            | AFFILIATION            | PREVIOUS MARK | POSITION | Schedule - Pr | elim: 11:30a-FRIDAY                | Semi:   | Fin      | al: 11:00a-SATURDAY      |
|--------|-----------------|------------------------|---------------|----------|---------------|------------------------------------|---|----------|--------------------------|
| 675    | Eric Quisenbery | Happy Camp High School | 44-04.0       | 1        |               | TIONAL : 52-10.5<br>ATE : 52-04.75 | Charles Mayfield,Nuin<br>Ken Frazier,Hission, |          | 1980 Arcadia, Ca<br>1981 |
| 677    | Delano Doss     | Salesian High School   | 45-00.75      | 2        |               |                                    |   |          |                          |
| 676    | Aaron Braxton   | Piner High School      | 45-01.25      | 3        | 681           | R.J. Theodore                      | Fremont High School                           | 46-05.5  | 10                       |
| 678    | Gabriel Jones   | Las Plunas High School | 45-03.0       | 4        | 682           | Terry Calloway                     | Oakland High School                           | 46-06.5  | 11                       |
| 631    | Jeff Rogers     | Overfelt High School   | 45-05.25      | 5        | 672           | David Ceragioli                    | Terra Nova High School                        | 46-07.75 | 12                       |
| 679    | John Jackson    | Kennedy H. SSacrament  | e 45-08.75    | 6        | 683           | Steve Shelly                       | Vallejo High School                           | 46-08.25 | 13                       |
| 664    | Jeff Suitos     | Alhambra High School   | 45-10.5       | 7        | 684           | Todd Lichti                        | Concord High School                           | 46-10.5  | 14                       |
| 626    | Mike Harris     | Fairfield High School  | 45-11.5       | 8        | 685           | Keenan Jones                       | Grant High School                             | 48-09.25 | 15                       |
| 680    | Mike Webster    | Homestead High School  | 46-02.0       | 9        | 668           | Willie Hannon                      | Castlemont High School                        | 48-02.0  | 16                       |

-23 . 1.1

# #2 --- BOYS DISCUS

| NUMBER | NAME              | AFFILIATION             | PREVIOUS MARK | POSITION | Schedule - Prelim: 12:0 | 0-FRIDAY Semi:   | Final:   | 11:00a-SATURDAY       |
|--------|-------------------|-------------------------|---------------|----------|-------------------------|--|----------|-----------------------|
| 632    | Michael Zimmerman | Lawell High School      | 133-07.0      | 1        |                         | 207-08.0 Scott Crowell, Mas<br>201-03.0 Chris Adams, Los A |          | edar Falls, IA<br>970 |
| 633    | Daniel Mahan      | Enterprise High School  | 144-09.0      | 2        |                         |  |          |                       |
| 634    | Reginald Green    | Galileo High School     | 146-04.0      | 3        | 641 Jack Hohr           | Los Altos High School                                      | 168-04.0 | 10                    |
| 635    | John Havey        | Christian Brothers H. S | . 153-07.0    | 4        | 642 Aaron Bore          | n Lincoln High School                                      | 173-00.0 | 11                    |
| 636    | Jason Soares      | Gridley High School     | 153-10.0      | 5        | 643 Pete Thomp          | son Cupertino High School                                  | 175-01.0 | 12                    |
| 637    | Randy Link        | Lodi High School        | 155-06.0      | 6        | 607 Roger Cree          | don Cupertino High School                                  | 175-08.0 | 13                    |
| 638    | Scott Weiss       | Grace Davis High School | 158-10.0      | 7        | 644 Rick Nootz          | Miramonte High School                                      | 176-11.0 | 14                    |
| 639    | Paul Troppy       | Santa Rosa High School  | 162-01.0      | 8        | 612 Gerald Gam          | ble Antioch High School                                    | 177-11.0 | 15                    |
| 613    | Eric Snelson      | Antioch High School     | 164-04.0      | 9        | 645 Steve Dudl          | ey Leland High School                                      | 180-07.0 | 16                    |

| 苹      | 3 —             | GIRLS DI                  | <b>SCU</b>  | S        | Récords - NATIONAL<br>STATE | : 176-04.0<br>: 172-11.0 | Cindy Johnson, Chandler, AZ<br>Leslie Deniz, Gridley | Hesa, AZ<br>1980 | , 1982 |
|--------|-----------------|---------------------------|-------------|----------|-----------------------------|--------------------------|--|------------------|--------|
| NUMBER | NAME            | AFFILIATION PR            | evious Mark | POSITION | 273                         | Cindy Hicks              | Arcata High School                                   | 123-06.0         | 8      |
|        |                 |                           |             |          | 274                         | Rebecca Roesler          | Mission San Jose H. S.                               | 123-08.0         | 9      |
| 267    | Aleena Galloway | McAteer High School       | 94-08.0     | 1        | 231                         | Latonia Floyd            | Oak Grove High School                                | 127-02.0         | 10     |
| 75     | Tudi Allen      | Lowell High School        | 104-03.0    | 2        | 275                         | Gerry Baldwin            | Branham High School                                  | 129-08.0         | 11     |
| 268    | Cherie Maxwell  | Los Altos High School     | 114-02.0    | 3        | 220                         | China Blockton           | Luther Burbank N. S.                                 | 130-03.0         | 12     |
| 269    | Kim Cercle      | Beyer High School         | 115-01.0    | 4        | 230                         | Yvette Brown             | Vacaville High School                                | 130-03.0         | 13     |
| 270    | Rebecca York    | Enterprise High School    | 118-11.0    | 5        | 224                         | Stephanie Snith          | Yreka High School                                    | 132-02.0         | 14     |
| 271    | Nancy Tyler     | College Park High School  | 121-03.0    | 6        | 276                         | Gina Niko                | Mt. Eden High School                                 | 134-02.0         | 15     |
| 272    | Stacy Brown     | Mountain View High School | 122-09.0    | 7        | 221                         | Stacy Hom                | Cordova High School                                  | 153-00.0         | 16     |
|        |                 |                           |             |          |                             |                          |  |                  |        |

### #4 ---- GIRLS LONG JUMP

| NUMBER | NAME             | AFFILIATION             | PREVIOUS MARK | POSITION | Records - | NATION |                  | Kathy McHillan, Raeford<br>Marlene Harmon, Thousan   |         | Knoxville, TN<br>1980 |
|--------|------------------|-------------------------|---------------|----------|-----------|--------|------------------|--|---------|-----------------------|
| 247    | Kari Christensen | Pleasant Valley H.S.    | 16-00.25      | 1        |           |        |                  | a line betty star  |         |                       |
| 267    | Michelle Rowe    | Ubastland High Cohool   | 16-02.0       | 2        |           | 264    | Chambers         | Cordova High School  | 17-08.5 | 59                    |
| 257    | nicaeire Rowe    | Wheatland High School   | 10-02.0       | 2        |           | 255    | Callahan         | Kennedy H. SSacramento   | 18-03.0 | 0 10                  |
| 258    | Donna Graham     | Lowell High School      | 16-06.0       | 3        |           |        | C. Aper          | Conference and   | 11.00   | 1. 1997 - 1996        |
| 259    | Erin Simms       | Skyline High School     | 16-10.0       | 4        |           | 265    | Tina Robinson    | Woodside High School   | 18-03.0 | 11                    |
|        |                  |                         |               |          |           | 266    | Crissy Cerkel    | Redwood High School  | 18-04.5 | 5 12                  |
| 260    | Rogers           | Hiran Johnson High Scho | ol 17-05.5    | 5        |           | 253    | Danielle Sharkey | Gunderson High School  | 18-11.0 | ) 13                  |
| 261    | Cindy Barros     | Arroyo High School      | 17-07.0       | 6        |           | 200    | vanterte onarkey | June 1 Son High School   | 10-11.0 | 13                    |
| 0.0    | Nin Diver        | 0 0 (l-1) (l - 0        | 17 67 5       |          |           | 142    | Karen Lawson     | St. Francis High School  | 19-08.2 | 25 14                 |
| 262    | Kim Dixon        | San Ramon Valley H. S.  | 17-07.5       | '        |           | 1      | Yvette Bates     | Berkeley High School   | 19-08.7 | 75 15                 |
| 263    | Mona Simmons     | Modesto High School     | 17-08.5       | 8        |           | 1      |                  | The start of the s |         |                       |
|        |                  |                         |               |          |           | 10     | Wendy Brown      | Woodside High School   | 20-04.0 | 16                    |

# #5 --- BOYS POLE VAULT

| NUMBER | NAME               | AFFILIATION            | Previous Mark | POSITION |   | AT I ONAL<br>TATE | : 17-09.5<br>: 17-00.25 | Joe Dial, Marlow, OK<br>Anthony Curran, Encino |          | 1 ahona<br>778 | City |
|--------|--------------------|------------------------|---------------|----------|---|-------------------|-------------------------|--|----------|----------------|------|
| 646    | Zack Toms          | Galileo High School    | 13-00.0       | 1        | 6 | 54 Wal            | ly Summers              | Beyer High School                              | 14-00.0  |                | 9    |
| 647    | Gene Hubbard       | Pleasant Valley H.S.   | 13-00.0       | 2        | 6 | 55 Dav            | e Roybol                | St. Mary's H. SStockton                        | 14-06.0  |                | 10   |
| 648    | Kevin Qualle       | Hughson High School    | 13-06.0       | 3        | 6 | 56 Tod            | d Keating               | North Salinas High School                      | 15-00.0  |                | 11   |
| 649    | Vincent McClanahan | Galileo High School    | 13-06.0       | 4        | 6 | 57 Mit            | ch Mikula               | Antioch High School                            | 15-00.0  |                | 12   |
| 650    | Glen Castillo      | Weed High School       | 13-09.0       | 5        | 6 | 58 Jim            | Gash                    | Santa Rosa High School                         | 15-00.0  |                | 13   |
| 651    | Mark Mitchell      | Fort Bragg High School | 13-09.0       | 6        | 6 | i59 Mari          | Coulter                 | Gunderson High School                          | 15-08.0  |                | 14   |
| 652    | Chance Kennedy     | Del Oro High School    | 13-09.0       | 7        | 6 | ióð Geol          | rge Bassett             | Saratoga High School                           | 15-08.0  |                | 15   |
| 653    | Dean Starkey       | James Logan High Schoo | 1 14-00.0     | 8        | 6 | 61 Iva            | Noen                    | Los Gatos High School                          | 15-10.75 |                | 16   |

# #6 — GIRLS HIGH JUMP

Records - NATIONAL : 6-02.25 STATE : 6-01.0 Kym Carter, Wichita East, KS Wichita, KS Tonya Mendonca, Visalia 1983

| ALCO/CONTRACTOR |                    | Control of the second | 1               |          |     | And the second se | And the second | and the local division of the local division | and the second second |
|-----------------|--------------------|--|-----------------|----------|-----|---|--|--|-----------------------|
| NUMBE           | r Name             | AFFILIATION PR   | evious Mark     | POSITION | 238 | Cindy Bradley   | Eureka High School   | 5-04.0   | 8                     |
|                 |                    |  |                 |          | 239 | Tara Grieser  | Petaluma High School   | 5-05.0   | 9                     |
| 232             | Lucie Von Schehila | Skyline High School  | 4-11.75         | 1        | 240 | Brenda Farley   | A.A. Stagg High School   | 5-06.0   | 10                    |
| 233             | Melanie Martin     | Mission High School  | 5-01.5          | 2        | 241 | Chris Hoover  | Paradise High School   | 5-06.25  | 11                    |
| 248             | Kristi White       | Chico High School  | 5-02.25         | 3        | 67  | Rachael Bray  | Los Altos High School  | 5-07.0   | 12                    |
| 235             | Gwen Sullivan      | Berkeley High School   | 5-03.0          | 4        | 242 | Tara Fairfield  | Fremont High School  | 5-07.0   | 13                    |
| 236             | Marnett Smalley    | Sonoma Valley High School  | 5-03.0          | 5        | 243 | Jody Mariscal   | Herced Kigh School   | 5-07.0   | 14                    |
| 71              | Nichelle Wootton   | Bella Vista High School  | 5-04.0          | 6        | 244 | Beth Vidakovits   | St. Francis High School  | 5-09.0   | 15                    |
| 237             | Annette Woo        | Bella Vista High School  | 5 <b>-04.</b> 0 | 7        | 10  | Wendy Brown   | Woodside High School   | 6-00.0   | 16                    |
|                 |                    |  |                 |          |     |   |  |  |                       |

# #7 --- BOYS LONG JUMP

| NUMBER | NAME           | AFFILIATION             | PREVIOUS MARK | POSITION |
|--------|----------------|-------------------------|---------------|----------|
| 662    | Terry Arndt    | Burney High School      | 20-05.0       | 1        |
| 663    | Derrick Mills  | Yreka High School       | 20-07.0       | 2        |
| 664    | Jeff Suitos    | Alhambra High School    | 21-05.75      | 3        |
| 665    | Bill Freeborn  | Campolindo High School  | 21-09.0       | 4        |
| 666    | Todd Lichti    | Mt. Diablo High School  | 21-10.0       | 5        |
| 667    | Dexter Jones   | Skyline High School     | 21-11.0       | 6        |
| 668    | Willie Hannon  | Castlemont High School  | 21-11.0       | 7        |
| 112    | Robert Reading | St. Mary's College H. S | . 22-01.5     | 8        |
|        |                |                         |               |          |

| Records - | NATIONAL<br>STATE | : 25-09.5<br>: 25-04.5 | Gerald Hardeman, Fresno, CA<br>Jerry Proctor, Muir | Porterville, CA<br>1967 |
|-----------|-------------------|------------------------|--|-------------------------|
|           | 669               | Greg Parker            | Kennedy H. SSacramento                             | 22-05.0 9               |
|           | 670               | Scott Gonsolin         | Napa High School                                   | 22-11.75 10             |
|           | 671               | Tom West               | Ripon High School                                  | 22-11.75 11             |
|           | 570               | Roger Grimes           | Hillsdale High School                              | 23-01.5 12              |
|           | 672               | David Ceragioli        | Terra Nova High School                             | 23-03.5 13              |
|           | 673               | Mark Hicks             | Davis High School                                  | 23-05.75 14             |
|           | 674               | Harold Rucker          | Silver Creek High School                           | 23-10.0 15              |
|           | 159               | Johnny Cleveland       | Soquel High School                                 | 25-00.0 16              |

# #8 --- BOYS SHOT PUT

| NUMBER | NAME          | AFFILIATION PF          | REVIOUS MARK | POSITION | Records - | NAT I<br>STAT |               | Michael Carter, Dallas<br>Steve Montgomery, Lass |         | Abilene, TA<br>1976 |
|--------|---------------|-------------------------|--------------|----------|-----------|---------------|---------------|--|---------|---------------------|
| 680    | Marc Neal     | Washington H. S S.F.    | 49-05.25     | 1        |           | 608           | Ray Valladao  | Atwater High School                              | 56-03.5 | 9                   |
| 601    | Brian Oliver  | Galileo High School     | 50-03.5      | 2        |           | 689           | Troy Sheets   | Del Mar High School                              | 56-04.0 | 10                  |
| 682    | Tracy Hockett | Enterprise High School  | 50-10.5      | 3        |           | 610           | Jim Hannan    | Monte Vista High School                          | 56-07.0 | 11                  |
| 683    | Jamie Nott    | Grace Davis High School | 52-11.0      | 4        |           | 611           | Darin Maggard | Acalanes High School                             | 56-09.0 | 12                  |
| 604    | Russ Warnick  | Willaws High School     | 53-00.5      | 5        |           | 612           | Gerald Gamble | Antioch High School                              | 57-03.0 | 13                  |
| 685    | Ron Elm       | Vacaville High School   | 53-01.5      | 6        |           | 613           | Eric Saelson  | Antioch High School                              | 57-03.0 | 14                  |
| 696    | Tim Moore     | Atwater High School     | 55-01.0      | 7        |           | 614           | Eric Volta    | Santa Clara High School                          | 57-06.2 | 5 15                |
| 687    | Roger Creedon | Cupertino High School   | 55-10.75     | 8        |           | 615           | Fred Houston  | Willow Glen High School                          | 60-02.0 | 16                  |
|        |               |                         |              |          |           |               |               |  |         |                     |

# #9 --- BOYS HIGH JUMP

| NUMBER | NAME            | AFFILIATION PRE            | vious mark | POSITION | Records - | NAT | IONAL : 7-04.75<br>TE : 7-03.25 | James Lott, Fefuglo, D<br>Lee Balkin, Glendale, ( |        | Austin,<br>1979 | TX |
|--------|-----------------|----------------------------|------------|----------|-----------|-----|---------------------------------|---|--------|-----------------|----|
| 616    | Johnnie Hines   | Balboa High School         | 5-09.5     | 1        |           | 624 | Steve DeLancy                   | Paradise High School                              | 6-06.0 |                 | 9  |
| 617    | Charles Brooks  | Oakland High School        | 5-11.75    | 2        |           | 625 | Ron Winters                     | Castro Valley High School                         | 6-06.0 |                 | 10 |
| 618    | Paul MacFarland | Salesian High School       | 6-04.0     | 3        |           | 626 | Mike Harris                     | Fairfield High School                             | 6-07.0 |                 | 11 |
| 619    | Jim Reis        | Sonoma Valley High School  | 6-04.0     | 4        |           | 627 | Steve Repoltaro                 | Nills High School                                 | 6-08.0 |                 | 12 |
| 629    | Steve Smith     | St. Ignatius College Prep. | 6-06.0     | 5        |           | 628 | David Puffer                    | Santa Clara High School                           | 6-08.0 |                 | 13 |
| 621    | Robert Rueb     | Elk Grove High School      | 6-06.0     | 6        |           | 629 | Brian Gavin                     | Live Oak High School                              | 6-08.0 |                 | 14 |
| 622    | Nike Valles     | Wheatland High School      | 6-86.0     | 7        |           | 630 | Nike Clark                      | Valley High School                                | 6-08.0 |                 | 15 |
| 623    | Eric Duckering  | Northgate High School      | 6-06.0     | 8        |           | 631 | Jeff Rogers                     | Overfelt High School                              | 6-10.0 |                 | 16 |
|        |                 |                            |            |          |           |     |                                 |   |        |                 |    |

# #10 --- GIRLS TRIPLE JUMP

| NUMBER | NAME             | AFFILIATION P           | Revious Mark | POSITION | Records - |     |                  |                            | Pasadena, Austin,<br>1983 | , TX |
|--------|------------------|-------------------------|--------------|----------|-----------|-----|------------------|----------------------------|---------------------------|------|
| 245    | Tonya Jefferson  | McClymonds High School  | 32-10.0      | i        |           | 252 | Wendy Martin     | Turlock High School        | 37-01.0                   | 9    |
| 246    | Deanna Copeland  | Castlemont High School  | 33-11.0      | 2        |           | 253 | Danielle Sharkey | Gunderson High School      | 37-02.0                   | 10   |
| 247    | Kari Christensen | Pleasant Valley H.S.    | 34-01.5      | 3        |           | 254 | Sheri Olsen      | Gunderson High School      | 38-03.0                   | 11   |
| 248    | Kristi White     | Chico High School       | 35-02.25     | 4        |           | 255 | Callahan         | Kennedy H. SSacramento     | 38-03.0                   | 12   |
| 249    | Tanny Wessendorf | Piner High School       | 35-03.5      | 5        |           | 1   | Yvette Bates     | Berkeley High School       | 38-10.0                   | 13   |
| 250    | Diane West       | James Logan High School | 35-11.0      | 6        |           | 256 | Janice Diggs     | Salinas High School (Cen.) | 39-02.5                   | 14   |
| 251    | Tonya Miles      | Rio Linda High School   | 36-09.0      | 7        |           | 69  | Sheila Hudson    | Rio Linda High School      | 39-11.0                   | 15   |
| 2      | Alicia Lowe      | American High School    | 36-09.25     | 8        |           | 10  | Wendy Brown      | Woodside High School       | 42-09.5                   | 16   |

# #11 --- GIRLS SHOT PUT

| NUMBER | NAME           | AFFILIATION PF          | REVIOUS MARK | POSITION | Records - NATIONAL<br>STATE |                   | Natalie Kaaiawahia, CA<br>Natalie Kaaiawahia, CA | Bakersfie<br>1983 | ld, CA    |
|--------|----------------|-------------------------|--------------|----------|-----------------------------|-------------------|--|-------------------|-----------|
| 216    | Dana Face      | Galileo High School     | 32-03.75     | 1 8      | 224                         | Stephanie Smith   | Yreka High School                                | 38-03.75          | 9         |
| 217    | Julie Hadnot   | Skyline High School     | 33-08.5      | 2        | 225                         | Trisha Sue-Sue    | Encinal High School                              | 38-04.25          | 10        |
| 218    | Deni Lindsey   | Chico High School       | 35-06.25     | 3        | 226                         | Julie Hoots       | Acalanes High School                             | 39-00.5           | 11 4      |
| 219    | Chris Swanson  | Watsonville High School | 35-11.0      | 4        | 227                         | Tina Lei          | Overfelt High School                             | 40-01.25          | 12 T      |
| 220    | China Blockton | Luther Burbank H. S.    | 37-05.5      | 5        | 228                         | Marilyn Elkins    | Manteca High School                              | 40-01.5           | 13 6      |
| 221    | Stacy Hom      | Cordova High School     | 37-06.5      | 6        | 229                         | Melinda Beckenhau | er Los Altos High School                         | 40-09.5           | 142 13.94 |
| 222    | Rochelle Self  | Hayward High School     | 37-09.25     | 74       | 230                         | Yvette Brown      | Vacaville High School                            | 41-11.5           | 15 3425   |
| 223    | Alison Verona  | Northgate High School   | 38-02.25     | 8        | 231                         | Latonia Floyd     | Dak Grove High School                            | 45-04.0           | 165.469   |

# #12 ---- GIRLS 100m LOW HURDLES

| NUMBER | NAME             | AFFILIATION PR          |       | POSITION | Records - | National<br>State | : 13.6<br>: 13.88 | Carol Lewis, Willingboro, NJ<br>Chéwaukii Knighten, Locke,LA | New Jersey,<br>1983 | 1980 |
|--------|------------------|-------------------------|-------|----------|-----------|-------------------|-------------------|--|---------------------|------|
| 4      | Kristine Babenco | Tamalpais High School   | 14.88 | 1        |           | 8                 | Tina Broadway     | Luther Burbank H. S.   | 15.28               | 1    |
| 6      | Danielle Knox    | Vacaville High School   | 14.63 | 2        |           | 3                 | Karen Brown       | Sir Francis Drake H.S.                                       | 14.67               | 2    |
| 11     | Margaret Ruden   | Homestead High School   | 14.46 | 3        |           | 5                 | Misako Hill       | Cordova High School  | 14.47               | 3    |
| 9      | Leslie Maxie     | Nills Nigh School       | 13.76 | 4        |           | 10                | Wendy Brown       | Hoodside High School   | 13.85               | 4    |
| 32     | Jescia Casimir   | Nission High School     | 14.4  | 5        |           | 1                 | Yvette Bates      | Berkeley High School   | 14.24               | 5    |
| 2      | Alicia Love      | American High School    | 14.61 | 6        |           | 31                | Monique Perez     | Lincoln H. S S.F.  | 14.5                | 6    |
| 7      | Michelle Wooten  | Bella Vista High School | 14.86 | 7        |           | 12                | Nichelle Døyer    | Leigh High School  | 14.76               | 7    |
| 30     | Julie Monlux     | Chico High School       | 15.4  | 8        |           | 29                | Julie Griffin     | Durham High School   | 15.4                | 8    |

7

# NorCal's Standout Athletes

#### By Tom Beaudin

So many outstanding athletes, not enough crowns to go around that might sum up the dilemma facing officials at this year's Northern California CIF Track & Field Championships in Edwards Stadium, Berkeley.

The boys competition this spring should be stiffer than ever. Especially in the distance races.

For openers, the Central Coast Section is counting on Matt Guisto of San Mateo, who captured last year's Kinney Cross Country Championships and has recorded some impressive track times in the 1600 and 3200 meter runs this spring.

Then there's a pair of identical twins from Jesuit High School in Sacramento, Mark and Eric Mastalir, in the 800, 1600 and 3200. Only sophomores, the Mastalirs give Jesuit coach Walt Lange two bona fide State Meet threats coming into this weekend's competition.


Scott Savage of Foothill (Pleasanton) has recorded personal bests in his last four 1600 races, going 4:17.98 in the North Coast Section finale. Afterward, he said: "I guess I just don't like finishing second. My goal is to reach the State Meet. Whatever it takes, I'll give it my all. If I'm near the front going into the bell lap, I promise you I won't give up any places."

NorCal track fans also have a great duel shaping up in the 800 to look forward to.

With Nick Sparks of Bella Vista, Carmichael, and Bellarmine's (San Jose) Keith Allen in the pack, the winning time might just be pushed under the 1:50 mark in Saturday afternoon's finals.

Allen won the Central Coast Section title with a 1:52.94 last weekend, while Sparks notched a 1:52.5 earlier this year to rank third in CIF individual standings. Eric Mastalir has a 1:55.3 to his credit, too.

Sparks is what some people might call the consummate prep athlete. A straight-A student.



Berkeley's Ken Henderson: super sprinter.

Sparks ran a 1:52.5 half-mile back on April 13, and has gone 4:12 in the mile this season, too.

"In my heart," Sparks' coach Jerry Fletcher said, "I believe Nick can win the mile at the State Meet. He's highly motivated, and goal-oriented. He's been doing a lot of speed work lately, and he's always had the strength."

Sparks, who impressed Fletcher with a 2:07 880 as a freshman, really came on as a sophomore running in the shadow of Bella Vista star Harold Kupheldt, the 1982 CIF two-mile champion now attending the University of Oregon.

Sparks anchors Bella Vista's mile relay team, having done 49.1 for the quarter on one occasion.

"Nick doesn't always start out in front," says Fletcher, "but he'll usually close down and out-kick everyone in the last 150 yards or so. When the race is finished, Nick is usually the first through the tape." Continued on page 17



# **Great things come in threes**

#### By Tom Beaudin

At least two participants in the second annual Northern California CIF Track & Field Championships already have qualified for the Olympic Trials next month in Eugene, Oregon. Consequently, to say the 1984 field is loaded may be an understatement.

Leslie Maxie of Mills High School in Millbrae, and Wendy Brown from Woodside may be world-class right now. Maxie, who has hit the road for competition in AAU meets over the past year, will be a contender in the 400 hurdles. Meanwhile, Brown is practically peerless in the triple jump, which may turn out to be her ticket to the Summer Games.

They'll be among several hundred athletes at Edwards Stadium today vying for the right to advance to next week's State CIF Meet, slated for the Los Angeles Memorial Coliseum June 2.

Both hail from the Central Coast Section, where last weekend they served notice to the rest of California — and prep track competitors all across the nation that they're something special.

Maxie blew the field away in the 100

meter low hurdles, clocking 13.76. With that performance, Maxie will easily be the top seed at NorCal.

Brown, however, also runs the hurdles, and timed 13.85 to place second in that race.

The rest of the afternoon was predictable. Brown won the triple jump, high jump and long jump, while Maxie streaked to a 41.39 win in the 330 low hurdles race for an impressive three-second victory.

Brown's efforts — 20-4 in the long jump, 6-0 in the high jump and 42-9½ in the triple — enabled Woodside to place second in team scoring behind St. Francis.

Maxie and Brown, as outstanding as they are, may be in for a surprise when they peel off their sweats at NorCal. Yvette Bates of Berkeley, competing on her home track, hasn't played second-fiddle often in her illustrious high school track career. Bates doubtless wants to go out with a bang.

Almost with casual ease, Bates set a North Coast Section long jump meet record in last Friday's trials with a 19-91/2. That, by the way, came on her one and only attempt that sunny afternoon.

She came away with similarly super results in both hurdles races and the triple jump, an event in which Bates and Brown have alternately re-written the national prep track and field record books the past two seasons.


"Yvette has that mental drive, that certain will power you need to be something special," said Berkeley High School coach Willie White. "She works hard, and doesn't give up when the chips are down.

"The key is fluid motion, whether you're talking about the triple jump or the hurdles. We're working on form running with her, because when you can have control over your motion, that's when you pop the big numbers."

Brown's coach at Woodside, Jim Luttrell, doesn't sound a bit idealistic when he states: "Wendy's shooting for four wins at the State Meet this year."

Brown has certainly proven herself capable of reaching such lofty goals. At one point this spring, Brown held three California CIF bests in the three jumping events.

Continued on page 17



### #13 ---- GIRLS 3200m RUN

| NUMBER | NAME                | AFFILIATION PRE            | vious Mark | POSITION | Records - | NATIONAL : 8:58.<br>STATE : 10:08 |                         |         |
|--------|---------------------|----------------------------|------------|----------|-----------|-----------------------------------|-------------------------|---------|
| 25     | Gloria Fowler       | Fremont H. S Oakland       | 12:20.2    | 1        | 18        | Stacey NcAffee                    | Del Oro High School     | 10:48.5 |
| 27     | Heather Hollahan    | Enterprise High School     | 11:34.1    | 2        | 20        | Joni Mooney                       | Vacaville High School   | 10:54.5 |
| 15     | Christine McGee     | Marin Catholic High School | 11:10.8    | 3        | 13        | Sherri Minkler                    | Analy High School       | 11:03.5 |
| 14     | Dawn Thomas         | Alameda High School        | 11:09.9    | 4        | 23        | Kelly Ilnicki                     | Harbor High School      | 11:09.2 |
| 22     | Sabrina Han         | Westmoor High School       | 11:06.9    | 5        | 24        | Lori Wilson                       | Terra Nova High School  | 11:10.0 |
| 21     | Rebecca Chamberlain | Leigh High School          | 10:57.4    | 6.       | 16        | Julie Rivers                      | Livermore High School   | 11:12.9 |
| 19     | Sally Pinkner       | Grace Davis High School    | 10:52.66   | 7        | 28        | Nichole Oliveira                  | West Valley High School | 11:46.7 |
| 17     | Colleen Donovan     | Lodi High School           | 10:45.89   | 8        | 26        | Tersea Madden                     | Lowell High School      | 12:32.4 |

#### #14 ---- GIRLS 400m RELAY

Records - NATIONAL : 45.13 Ber STATE : 45.13 Ber

Berkeley, California Berkeley, California

| WHBER | NOME                                  | AFFILIATION  | PREVIOUS MARK              | POSITION       |         | NUMBER  | MAME                                   | AFFILIATION PI  | REVIOUS MARK            | DOCITION         |
|-------|---------------------------------------|--|----------------------------|----------------|---------|---------|--|---|-------------------------|------------------|
|       |                                       |  | TREATOOD TERR              | 10311101       |         | THURSON | 31291                                  | HELITHITMA LI   | REVIOUS PPRK            | POSITION         |
| 283   |                                       | Leland High School<br>Chris Blaschke - Kris Ke     | 49.84<br>mmy - Michelle Ev | 1<br>vens      | 2:14.62 | 300     |  | Menlo Atherton High Schoo<br>Meg Williams - Clarisa Peo |                         | els .            |
| 335   |                                       | Highlands High School<br>Sherice Craver - Debbie D |                            |                | 49.10   | 363     |  | Mt. Eden High School<br>slie Fuller - Zetzer Christ     | 49.5<br>tian - Beverly  | 2 48.7           |
| 345   |                                       | Vallejo High School<br>racy Bonner - Nola Turnag   | 48.7<br>re - Angie Edwards | 3              | 49.65   | 366     |  | Santa Rosa High School<br>dy Romero - Susie Thompson    |                         | , 3 49.3         |
| 54    |                                       | Berkeley High School<br>ion Andrews - An Tolliver  | 47.0<br>- Tamicka Johnso   |                | 17.93   | 340     | /336,8,337,138<br>Shilon Reese - Tér   | Luther Burbank H. S.<br>na Broadway - Rondo Green -     | 47.63<br>Pam Qualls     | 1 47.75          |
| 73    |                                       | Tamalpais High School<br>- Lawana Cook - Barbara M | 48.4<br>ason - Kristine B  | 5<br>abenco    | 1.00    | 311     | /189,307,31,308<br>Antionette Wells -  | Lincoln H. S S.F.<br>- Stacy Greene - Monique Pe        | 48.3<br>erez – Briggett | 5 48.C<br>Bailey |
| 24    | /319,320,321,322<br>Domita Williams   | Skyline High School<br>- Nicole Ray - Charlestta   | 49.4<br>Briscoe - Tanya    | 6<br>Victorian | (49.8)  | 351     | /346,347,348,349<br>Allison Stoute - F | Foothill H. S Sacrament<br>Maedra Alexander - Lisa Ra   |                         | áarter           |
| 88 .  | /284,285,286,287<br>Felita Andersen   | Seaside High School<br>- Wendy Turner - Kim Wrig   | 49.74<br>ht - Ondeanna Whe | 7<br>eler      | 49.50   | 294     |  | St. Francis High School<br>O'Flaherty - Joetta Davis    | 49.54<br>- Karen Lawso  | 1 495            |
| 318   | /312,313,314,315<br>Tracy Nichols - I | Pleasant Valley H.S.<br>Ronelle Hyers - Michelle   | 51.1<br>Souza - Wendy Gag  | 8              |         | 306     | /301,302,303,304<br>Julie Zunalt - Sta | Enterprise High School<br>cy Brauning - Tonia Ryan -    | 51.0<br>Ronda Ryan      | 8                |

MINDED MANC

#### #15 ---- BOYS 400m RELAY

Records - NATIONAL : 40.2 STATE : 40.83

AFETI TATION

Dallas Lincoln, TX Edison of Fresno, CA

DOCTTION

DOCUT OUC MADY

| NUMBER | NAME | AFFILIATION  | PREVIOUS MARK | POSITION     |     |
|--------|------|--|---------------|--------------|-----|
| 426    |      | Noreau High School<br>1 Nightingale - Brian Hend     |               |              |     |
| 431    |      | Lynbrook High School<br>- Ron Smith - Tony Salem     |               | 2            | 48. |
| 419    |      | Vanden Nigh School<br>Broyce Batchan - Brian Ba      |               | 3<br>laldvin |     |
| 428    |      | Berkeley High School<br>m Henderson - Andre Hunte    |               | 4            |     |
| 432    |      | Independence High Schoo<br>nie Jackson – Andre Riley |               | 5            |     |
| 424    |      | Highlands High School<br>ald Dye - Kenneth Brown -   |               | 6            |     |
| 420    |      | Balboa High School<br>Chad Buggs - Anthony Wels      |               | 7<br>ander   |     |
| 422    |      | Chico High School<br>Schmillen - David Yoskowi       |               | 8            |     |

| INDIDEN | I ALE HC        | HEL SPILLOW               | LKEATOOD LAWK      | 10311100 |
|---------|-----------------|---------------------------|--------------------|----------|
|         |                 |                           |                    | *****    |
| 425     | /543,544,545,54 | 6 Santa Rosa High Scho    | 01 43.61           | 1        |
|         | Steve Habkirk   | - Robbie Kane - Maurice W | hitlock - Keith Ba | rnes     |
| 429     | /540,171,541,54 | 2 Nount Pleasant High     | School 42.9        | 2        |
| 21      |                 | Kevin McPherson - Tyrone  |                    | gsdale   |
| 427     | /113,535,536,53 | 7 Kennedy H.SRichmon      | d 42.47            | 3        |
|         | Nichael Profit  | - Kevin House - Patrick   | Egu - Donnie Haley |          |
|         | incader rioric  | NEVTH HOUSE - FALLTER     | Ego - ponire narey |          |

- 417 /529,157,530,531 Merced High School 42.14 Jones - Palente Henry - Nounejad - Tinsley
- 418 /524,195,525,526 Vallejo High School 42.44 5 Andre White - Kevin Tolliver - Keith Jackson - Phillip Goins
- 421 /520,142,521,215 McClymonds High School 42.6 6 Lionel Dozier - Damon Island - Frank Cooks - Norm Robinson
- 430 /516,198,517,518 Seaside High School 42.9 7 George Jones - Nate Coles - John Crosby - Sam Crosby
- 423 /510,511,512,513 Pleasant Valley H.S. 45.1 8 Vince Kangas - Tim Moniz - Garrett Winiecke - Billy Allen

#### **Other officials:**

Don Sawyer, Joel Grose, Willis Ball, Bob Linney, Norm Morrison, Mimi Beretz, Ted Cain, Linda Lenere, Cheryl Olson, Amy Crandall, Carol Moreau, Kathy Lehr, Mark Gaddini, Art Johnson, Jennifer Humpert, Michelle Puello, Debbi Blendow, Hart Fairclough, Gil Lemmon, Sylvia Bailes, John Lupes, Annette Souza, Curtis Smith, Bob Fisher, Glenna Rizzo, Joy Suitos, Dave Clark, Al Hopkins, Steve Guidici, Brad Pearson, Gary Jur, Robert Wong, Tom Galoin, Joe Frost, Michelle Pirello, Dr. Tom Glover, Dick Peterson, Al Rodrigues, Joyce Palmer, Lee Pezzola, Mark Winn, Norm Crane, Ron Gribowski, Debbie Blendow, Bob Blendow, Charlie McMahon, Jim Kruse, Roy Byrd, Irene Obera, Gail Wetsock, John Stone, Luke Sekulich, Otis McCain, Dave Gallagher, Ursala Calderon, Dee Peterson, Jon Hassell, Tim Kuta, Ed Knott, Art Johnson, Carl Marsh.

# 65.2 2:16.8

# #16 ---- GIRLS 800m RUN

| UMBER | r NAME         | AFFILIATION PRE           | evious Mark | POSITION | Records - | NATIO |                 | Joetta Clack, New Jersey<br>Donna Curtis, Culver Cit |                     | lersey |
|-------|----------------|---------------------------|-------------|----------|-----------|-------|-----------------|--|---------------------|--------|
| 46    | Donna Martin   | Enterprise High School    | 2:24.5      | 1        | 2:14.62   | 40    | Cheryl Hill     | Del Campo High School                                | 2:19.3              | 1      |
| 38    | Kim Stark      | Amador County High School | 2:17.0 ✓    | 2 🕷      | 2:18.32   | - 34  | Nicole Biggers  | Northgate High School                                | 2:15.67 34          | icq.   |
| 36    | Jodie Wertz    | Redwood High School       | 2:14.36 ✓   | 3 5      | 2:15.98   | 44    | Tonya Byroe     | Henry M. Gunn High School                            | 2:14.79             | 326    |
| 41    | Kristen Dowell | Santa Teresa High School  | 2:08.4      | 4 9      | 2:13.97   | 42    | Lanette Dawis   | Del-Har High School                                  | 2 <del>113.04</del> | 4      |
| 35    | Tresa Currie   | Pittsburg High School     | 2:14.06 ✓   | 5 4      | 2:15.96   | 37    | Alex Tubman     | Grace Davis High School                              | 2:13.55             | 224    |
| 45    | Laura Henry    | Los Gatos High School     | 2+15.33     | 6        | ANY MY    | 48    | Trish Brown     | Lowell High School                                   | 2:15.1              | 2:51.6 |
| -39   | Beth Wilson    | Del Oro High School       | 2:17.43     | 7 *      | 2:19.74   | 33    | Doniece Johnson | Berkeley High School                                 | 2:19.06             | 7      |
| 49    | Deborah Hartog | Lowell High School        | 2:27.0      | 8        |           | 47    | Heidi Thoensen  | Shasta High School                                   | 2:29.3              | 4:26   |
|       |                |                           |             |          |           |       |                 |  |                     |        |

# #17 ---- BOYS 800m RUN

| NUMBER | NAME             | AFFILIATION PR            | evious Mark | POSITION | Records - | NATIONAL | L : 1:47.31<br>: 1:47.31 | Pete Richardson, Berkeley<br>Pete Richardson, Berkeley | Cerrito:<br>1981 | s, CA |
|--------|------------------|---------------------------|-------------|----------|-----------|----------|--------------------------|--|------------------|-------|
| 132    | Jeff Woods       | West Valley High School   | 1:57.9      | 1        |           | 133      | Steve Holetz             | Yreka High School                                      | 1:58.6           | 1     |
| 121    | Ken Green        | Bishop O'Dowd High School | 1:55.0      | 2        |           | 125      | Jin Fernandez            | Foothill H. S Sacramento                               | 1:55.0           | 2     |
| 127    | Dan Schall       | Del Mar High School       | 1:54.7      | 3 15     | 6.51      | 120      | Tomy Jordan              | Pittsburg High School                                  | 1:54.03          | 3     |
| 122    | Nick Sparks      | Bella Vista High School   | 1:52.0      | 4        |           | 126      | Keith Allen              | Bellarmine College Prep HS                             | 1:52.94          | 4     |
| 119    | Jerry Craft      | San Harin High School     | 1:53.4      | 5        |           | 118      | Bobby Rivera             | Newark-Memorial H. S.                                  | 1:53.38          | 5     |
| 124    | Jon Poggi        | Placerville High School   | 1:54.9      | 6        |           | 123      | Tony Perez               | Manteca High School                                    | 1:54.9           | 6     |
| 129    | Bob Lyle         | Live Oak High School      | 1:55.3      | 7 15     | 5.34      | 128      | Doug Hancock             | Saratoga High School                                   | 1:55.2           | 7     |
| 131    | Hichael Ferguson | Castlemont High School    | 2:02.0      | 8        |           | 88 1     | Noah Hinkston            | Oakland Tech H. S.                                     | 1:59.1           | 8     |
|        |                  |                           |             |          |           |          |                          |  |                  |       |

# #18 ---- GIRLS 100m DASH

| NUMBER | NAME             | AFFILIATION PR           | evious Mark | POSITION | Records - NATIONA<br>STATE | L : 11.29<br>: 11.42 | Barbara Bell, Technical, D<br>Sharon Ware, Berkeley, CA | ( Fort Wor<br>1980 | th, TX |
|--------|------------------|--------------------------|-------------|----------|----------------------------|----------------------|---|--------------------|--------|
| 144    | Tracy Cole       | Silver Creek High School | 12.48       | 1        | 137                        | Tanicka Johnso       | n Berkeley High School                                  | 12.51              | 1      |
| 149    | Josie Alexander  | Oakland High School      | 12.3        | 2        | 136                        | Jackie Baker         | Berkeley High School                                    | 12.29              | 2      |
| 135    | Sheila Compton   | Albany High School       | 12.19       | 3        | 148                        | Stacey Green         | Lincoln H. S S.F.                                       | 12.2               | 3      |
| 138    | Pan Qualls       | Luther Burbank H. S.     | 11.74       | 4        | 142                        | Karen Lawson         | St. Francis High School                                 | 12.06              | 4      |
| 134    | Denise Ervin     | El Cerrito High School   | 12.17       | 5        | 139                        | Madeline Drew        | Roseville High School                                   | 12.12              | 5      |
| 143    | Mina Hutchins    | Independence High School | 12.28       | 6        | 140                        | Michelle Wrigh       | t Armijo High School                                    | 12.28              | 6      |
| 141    | Regina Brewer    | Hogan High School        | 12.34       | 7        | 146                        | Rosie Williams       | East Nicholas High School                               | 12.4               | 7      |
| 147    | Jennifer Girdner | Yreka High School        | 12.8        | 8        | 145                        | Nicole Caldwell      | Redwood Christian H. S.                                 | 12.55              | 8      |

# #19 --- BOYS 100m DASH

| NUMBER | NAME             | AFFILIATION          | PREVIOUS NARK | POSITION | Records - NATIONAL<br>STATE | : 10.2<br>: 10.55 | Rod Richardson, Shreveport<br>Howard Hawkins, Warren | Baton Rouge<br>1980 | e, Li |
|--------|------------------|----------------------|---------------|----------|-----------------------------|-------------------|--|---------------------|-------|
| 151    | Andre Hunter     | Berkeley High School | 10.96         | 1        | 152                         | Bobby Pope        | St. Hary's College H. S.                             | 10.97               | 1     |
| 163    | Markell Knox     | Oakland High School  | 10.7          | 2        | 160                         | Louis Fortman     | Milpitas High School                                 | 10.87               | 2     |
| 155    | Bo Christian     | San Juan High School | 10.70         | 3        | 158                         | Henry Barba       | James Lick High School                               | 10.69               | 3     |
| 164    | Reggie Stewart   | Westwood High School | 10.4          | 4        | 154                         | Seon Tillis       | Valley High School                                   | 10.50               | 4     |
| 157    | Palente Henry    | Merced High School   | 10.59         | 5        | 156                         | Kevin Owens       | Foothill H. S Sacramento                             | 18.50               | 5     |
| 159    | Johnny Cleveland | Soquel High School   | 10.70         | 6        | 162                         | Damon Island      | HcClymonds High School                               | 10.6                | 6     |
| 161    | Chris White      | Lynbrook High School | 18.93         | 7        | 150                         | Ken Henderson     | Berkeley High School                                 | 18.92               | 7     |
| 153    | Willie Hyde      | Salesian High School | 11.03         | 8        | 165                         | Geoff Broyles     | Paradise High School                                 | 11.2                | 8     |

# #20 --- BOYS 110m HIGH HURDLES

| NUMBER | NAME            | AFFILIATION PRE            | vious Mark | POSITION | Records - | NATIO |               | Renaldo Nehemiah, Fanwoo<br>Steve Kerho, Mission Vie. |       | Jamaica, Ni<br>1982 |
|--------|-----------------|----------------------------|------------|----------|-----------|-------|---------------|---|-------|---------------------|
| 170    | Ian Knowles     | Valley High School         | 14.94      | 1        |           | 176   | Ton Jones     | Chico High School                                     | 15.0  | 1                   |
| 166    | Robert Reading  | St. Mary's College H. S.   | 14.82      | 2        |           | 173   | Hatt Devine   | St. Ignatius College Prep.                            | 14.81 | 2                   |
| 172    | Andre Riley     | Independence High School   | 14.60      | 3        |           | 106   | Jerold Sawyer | NcAteer High School                                   | 14.7  | 3                   |
| 115    | Rodney Jett     | Hiram Johnson High School  | 14.22      | 4        |           | 102   | Cary Nobles   | Independence High School                              | 14.27 | 4                   |
| 171    | Kevin McPherson | Nount Pleasant High School | 14.54      | 5        |           | 169   | Jim Wynne     | Valley High School                                    | 14.35 | 5                   |
| 113    | Hichael Profit  | Kennedy H.SRichmond        | 14.72      | 6        |           | 116   | Vince Delgado | Christian Brothers H. S.                              | 14.75 | 6                   |
| 175    | Nike Kirk       | Oroville High School       | 14.9       | 7        |           | 167   | Jamie Reeve   | Concord High School                                   | 14.88 | 7                   |
| 174    | Larry McDonnell | NcAteer High School        | 15.1       | 8        |           | 168   | Earl Butler   | Salesian High School                                  | 15.08 | 8                   |

# #21 ---- BOYS 3200m RUN

| 64 | Nike Kelly    | Oakland High School   | 10:11.6 | Records - | NATIONAL | : 8:41.5<br>: 8:44.9 | Steve Prefontaine,Marshfield |         |
|----|---------------|-----------------------|---------|-----------|----------|----------------------|------------------------------|---------|
| 62 | Nike Wall     | Lassen High School    | 9:49.1  |           | JINIC    | : 0:44.7             | Eric Hulst, Laguna Beach     | 1975    |
| 56 | Darrin Banks  | Encinal High School   | 9127.97 |           |          |                      |                              |         |
| 53 | Eugene Tung   | Saratoga High School  | 9:21.9  |           |          |                      |                              |         |
| 61 | Dick Vicane   | Jesuit High School    | 9:19.1  |           | 54       | John Foley           | Niramonte High School        | 9:18.41 |
| 60 | Darren Slade  | Valley High School    | 9:16.5  |           | 52       | Jim Thanpson         | Half Moon Bay High School    | 9:19.9  |
| 59 | Eric Hastilar | Jesuit High School    | 9:12.5  |           | 55       | Martin Higginboth    | am Berkeley High School      | 9:23.18 |
| 51 | Natt Giusto   | San Mateo High School | 9:03.7  |           | 57       | Jim Howard           | Northgate High School        | 9130.78 |
| 58 | Pete Vicencio | Del Oro High School   | 9:11.81 |           | 63       | Bill Fields          | Yreka High School            | 9:51.4  |
| 50 | Chris Craig   | Leigh High School     | 9:13.9  |           | 65       | Robert Baca          | Oakland High School          | 10:20.4 |
|    |               |                       |         |           |          |                      |                              |         |

# #22 ---- GIRLS 400m DASH

| NUMBER | NAME              | AFFILIATION           | PREVIOUS MARK | POSITION | Records - | NATIONAL<br>STATE | : 52.39<br>: 52.39 | Denean Howard, Kennedy, CA<br>Denean Howard, Kennedy, CA | Sacramento,<br>1982 | , ca |
|--------|-------------------|-----------------------|---------------|----------|-----------|-------------------|--------------------|--|---------------------|------|
| 186    | Lori Lammle       | Leland High School    | 58.88         | 1        |           | 185               | Karen Dowell       | Santa Teresa High School                                 | 58.93               | 1    |
| 181    | Snow              | Nira Lona High School | 57.97         | 2        |           | 182               | DeAngela Smith     | Valley High School                                       | 58.06               | 2    |
| 179    | Yolander White    | Grant High School     | 57.52         | 3        |           | 183               | Mary Sprowl        | Pioneer High School                                      | 57.45               | 3    |
| 35     | Tresa Currie      | Pittsburg High School | 55.86         | 4        |           | 136               | Jackie Baker       | Berkeley High School                                     | 56.35               | 4    |
| 149    | Josie Alexander   | Oakland High School   | 57.1          | 5        |           | 177               | Cindy Kubala       | Eureka High School                                       | 57.01               | 5    |
| 178    | Beverly Dukes     | Nt. Eden High School  | 57.66         | 6        |           | 180               | Julie Green        | Lincoln High School                                      | 57.64               | 6    |
| 184    | Kelly Blafield    | Harbor High School    | 58.45         | 7        |           | 189               | Antionette Wells   | Lincoln H. S S.F.  | 58.1                | 7    |
| 188    | Rosalind Santiago | Wheatland High School | 1:02.2        | 8        |           | 187               | Julie Ramirez      | Corning High School                                      | 1:00.7              | 8    |

### #23 ---- BOYS 400m DASH

| NUMBER | NAME             | AFFILIATION            | PREVIOUS MARK | POSITION | Records - | NATIO |                  | Anthony Ketchum,Needvill<br>Fabain Cooper, Washingto |       | Austin, TX<br>1982 |
|--------|------------------|------------------------|---------------|----------|-----------|-------|------------------|--|-------|--------------------|
| 192    | Reed Smoller     | Berkeley High School   | 49.66         | 1        |           | 203   | Chad Buggs       | Balboa High School                                   | 50.2  | 1                  |
| 199    | Floyd Barco      | Honterey High School   | 49.86         | 2        |           | 200   | Neal Flynn       | Prospect Nigh School                                 | 49.44 | 2                  |
| 195    | Kevin Tolliver   | Vallejo High School    | 48.44         | 3        |           | 196   | Eugene Hardy     | El Camino Fundamental N.S.                           | 48.46 | 3                  |
| 193    | Roque Kinnison   | Vanden High School     | 48.25         | 4        |           | 197   | Nichael Davidson | St. Francis High School                              | 48.25 | 4                  |
| 162    | Damon Island     | HcClymonds High School | 48.4          | 5        |           | 194   | Robert Ellis     | Nighlands High School                                | 48.26 | 5                  |
| 198    | Nate Coles       | Seaside High School    | 49.00         | 6        |           | 151   | Andre Hunter     | Berkeley High School                                 | 48.84 | 6                  |
| 191    | Naurice Whitlock | San Marin High School  | 49.49         | 7        |           | 190   | Terry Gibson     | Tamalpais High School                                | 49.45 | 7                  |
| 202    | Don Coon         | Enterprise High School | 51.0          | 8        |           | 201   | Vincent Kangas   | Pleasant Valley H.S.                                 | 50.8  | 8                  |

# #24 ---- GIRLS 200m DASH

| BER | Name            | AFFILIATION PR           | evious Mark | POSITION | Records - | STAT |                 | Wenda Vereen, Trenton,<br>Sheri Howard, Kennedy, |       |
|-----|-----------------|--------------------------|-------------|----------|-----------|------|-----------------|--|-------|
|     | Jenfer Clayton  | Lynbrook High School     | 25.63       | 1        |           | 289  | Hartina Roland  | Salileo High School                              | 25.7  |
|     | Nina Hutchinson | Independence High School | 25.37       | 2        |           | 205  | Lanae Barber    | Bishop O'Dawd High School                        | 25.6  |
|     | Nichelle Wright | Armijo High School       | 25.07       | 3        |           | 145  | Nicole Caldwell | Redwood Christian H. S.                          | 25.13 |
| 8   | Pan Aualls      | Luther Burbank H. S.     | 24.01       | 4        |           | 139  | Nadeline Drew   | Roseville High School                            | 24.71 |
| 5   | Sheila Compton  | Albany High School       | 24.87       | 5        |           | 134  | Denise Ervin    | El Cerrito Nigh School                           | 24.81 |
| 4   | Dion Andrews    | Berkeley High School     | 25.29       | 6        |           | 141  | Regina Brewer   | Hogan High School                                | 25.21 |
| 48  | Stacey Green    | Lincoln H. S S.F.        | 25.4        | 7        |           | 207  | Angie Daniels   | Menlo Atherton High School                       | 25.49 |
| 87  | Julie Ramirez   | Corsing High School      | 26.2        | 8        |           | 146  | Rosie Williams  | East Nicholas High School                        | 26.0  |
|     |                 |                          |             |          |           |      |                 |  |       |

# #25 ---- BOYS 200m DASH

| NUMBER | NAME             | AFFILIATION PRE          | vious Mark | POSITION |           |                               | e Evans, South Nountain<br>ray, Montgomery | Glendale, AZ<br>1976 |
|--------|------------------|--------------------------|------------|----------|-----------|-------------------------------|--|----------------------|
| 215    | Norm Robinson    | HcClymonds High School   | 22.5       | 1        | 211 Harco | <mark>os Pica - Ht. Di</mark> | ablo Nigh School 22.                       | 58 1                 |
| 159    | Johnny Cleveland | Soquel High School       | 22.14      | 2        | 163 Marke | ell Knox - Oaklan             | d High School 22.                          | 0 2                  |
| 161    | Chris White      | Lynbrook High School     | 21.95      | 3        | 150 Ken I | Henderson Berkel              | ey High School 21.                         | 97 3                 |
| 156    | Kevin Quens      | Foothill H. S Sacramento | 21.44      | 4        | 160 Louis | s Fortman Hilpit              | as High School 21.5                        | 5 4                  |
| 155    | Bo Christian     | San Juan High School     | 21.90      | 5        | 157 Paler | nte Henry Herced              | High School 21.6                           | 34 5                 |
| 164    | Reggie Stewart   | Westwood High School     | 22.0       | 6        | 213 Alvin | n Baldwin Vanden              | Nigh School 22.0                           | 6 00                 |
| 212    | Todd VanDyke     | St. Patrick High School  | 22.44      | 7        | 214 Nike  | Schnieder North M             | Nonterey Co. H. S. 22.2                    | 2 7                  |
| 218    | Shawn Beals      | Pittsburg High School    | 22.77      | 8        | 165 Geoff | Broyles Paradis               | se High School 23.2                        | 2 8                  |

# #26 ---- GIRLS 300m LOW HURDLES

| NUMBER | NAME             | AFFILIATION P             | Revious Mark | POSITIO | - Records | - NAT<br>Sta | IONAL : 41.09<br>TE : 41.09 | Gayle Kellon, Walnut,<br>Gayle Kellon, Walnut, |       | Sacramento<br>1982 |
|--------|------------------|---------------------------|--------------|---------|-----------|--------------|-----------------------------|--|-------|--------------------|
| 75     | Tudi Allen       | Lawell High School        | 46.1         | 1       | 46.57     | 73           | Heidi Freer                 | Hayfork High School                            | 46.4  | 1                  |
| 4      | Kristine Babenco | Tamalpais High School     | 45.02        | C       | 45.61     | 67           | Rachael Bray                | Los Altos High School                          | 45.0  | 45.552             |
| 66     | Stacy Kuehnis    | Los Gatos High School     | 43.9         | 3       |           | 69           | Sheila Hudson               | Rio Linda High School                          | 44.4  | 3                  |
| 9      | Leslie Maxie     | Nills High School         | 41.19        | 4       | 41.79     | 71           | Nichelle Wootton            | Bella Vista High School                        | 43.41 | 44.23              |
| 1      | Yvette Bates     | Berkeley High School      | 43.56        | 5       | 43.95     | 3            | Karen Brown                 | Sir Francis Drake H.S.                         | 43.52 | 43.6ls             |
| 72     | Chris Nicholas   | Bella Vista High School   | 44.86        | 6       |           | 11           | Kargaret Ruden              | Homestead High School                          | 44.5  | 44.7%              |
| 70     | Rhonda Colvin    | Vanden High School        | 45.3         | 7       | 41.71     | 68           | Suzanne Roberts             | Arroyo High School                             | 45.11 | c 15               |
| 74     | Renee Cunninghan | Central Valley High Schoo | 01 47.7      | 8       |           | 32           | Jescia Casimir              | Nission High School                            | 46.9  | 45.6               |

### #27 --- BOYS 300m INTERMEDIATE HURDLES

| NUMBER | NAME           | AFFILIATION PRO           | evious Mark | POSITION | Records - | NATIO |                 | William Blessing, Hillc<br>Danny Harris, Perris | rest  | Dallas, TX<br>1983 |
|--------|----------------|---------------------------|-------------|----------|-----------|-------|-----------------|---|-------|--------------------|
| 107    | David Fukuda   | Washington H. S S.F.      | 40.1        | 1        |           | 113   | Michael Profit  | Kennedy H.SRichmond                             | 39.51 | 1                  |
| 111    | Jimmy Gray     | Newark-Hemorial H. S.     | 39.11       | 2        | 38.9      | 185   | Virgil Robinson | Yerba Buena Nigh School                         | 39.0  | 2                  |
| 116    | Vince Delgado  | Christian Brothers H. S.  | 38.41       | 3        | 39.2      | 110   | Dwayne Norgan   | St. Mary's College H. S.                        | 38.22 | 3                  |
| 115    | Rodney Jett    | Hiram Johnson High School | 37.21       | 4        |           | 114   | Craig Cooper    | Fairfield High School                           | 37.20 | 4                  |
| 102    | Cary Nobles    | Independence High School  | 37.7        | 5        | 38.73     | 103   | Nike King       | Henlo Atherton High School                      | 37.9  | 5                  |
| 104    | Tyler Burke    | Los Altos High School     | 38.9        | 6        | 38.9      | 117   | San Archer      | A.A. Stagg High School                          | 38.55 | 6                  |
| 112    | Robert Reading | St. Mary's College H. S.  | 39.45       | 7        |           | 106   | Jerold Sawyer   | McAteer High School                             | 39.5  | 7 .                |
| 108    | Nike Wilder    | East Nicholas High School | 40.4        | 8        |           | 189   | Scott Pease     | Chico High School                               | 48.9  | 8                  |

### #28 ---- GIRLS 1600m RUN

| NUMBER | NAME                | AFFILIATION PR            | rev10Us Nark | POSITION | Records - | NATIO |                 | Polly Anne Plumer, Irvi<br>Polly Anne Plumer, Irvi |         | acramento<br>982 |
|--------|---------------------|---------------------------|--------------|----------|-----------|-------|-----------------|--|---------|------------------|
| 96     | Sidney Thatcher     | Encinal High School       | 5:15.01      | 1        |           | 99    | Angela Bonomini | Red Bluff High School                              | 5:18.0  | 1                |
| 92     | Nanette Garcia      | Silver Creek High School  | 5:02.58      | 2        |           | 94    | Elana Spight    | Miramonte High School                              | 5:05.07 | 2                |
| 98     | Kelly Donaldson     | Herced High School        | 5:00.2       | 3        |           | 37    | Alex Tubman     | Grace Davis High School                            | 5:01.3  | 3                |
| 90     | Shannon Clark       | Hountain View High School | 4:55.58      | 4        |           | 20    | Joni Nooney     | Vacaville High School                              | 4156.97 | 4                |
| 97     | Liz McDawell        | Del Oro High School       | 4:57.1       | 5        |           | 91    | Laurie Chapman  | Gunderson High School                              | 4:59.61 | 5                |
| 93     | Noreen deBettencour | tCarondelet High School   | 5:02.04      | 6        |           | 42    | Lanette Davis   | Del Mar High School                                | 5:01.36 | 6                |
| 48     | Trish Brown         | Lowell High School        | 5:13.3       | 7        |           | 95    | Any Cathcart    | Amador Valley High School                          | 5:12.31 | 7                |
| 180    | Karen HcCrea        | Esparto High School       | 5:20.3       | 8        |           | 101   | Deborah Hartog  | Lowell High School                                 | 5:37.4  | 8                |

### #29 ---- BOYS 1600m RUN

| NUMBER | NAME            |                           | avious Mark | POSITION | Records - | NATIO |               | Jim Ryun, Wichita East,<br>Mark Schilling, Garden |         | a, KS |
|--------|-----------------|---------------------------|-------------|----------|-----------|-------|---------------|---|---------|-------|
| 87     | Mark Yaconelli  | Yreka High School         | 4:26.9      | 1        |           | 82    | Alex Britton  | Redwood High School                               | 4:19.5  | 1     |
| 80     | Ryan Gilliam    | Cardinal Neuman H. S.     | 4:18.7      | 2        | 10 11     | 86    | Ernie Freer   | Hayfork High School                               | 4:19.1  | 2     |
| 84     | Brian Weidmar   | Placerville High School   | 4:16.48     | 3        |           | 59    | Eric Hastilar | Jesuit High School                                | 4:16.78 | 3     |
| 83     | Nark Hastilar   | Jesuit High School        | 4:14.78     | 4        |           | 51    | Hatt-Sivsto   | San Mateo High School                             | 4:14.8- | 4     |
| 77     | Chris Becerra   | Hills High School         | 4:16.3      | 5        |           | 76    | Marc Goulet   | Soquel High School                                | 4:15.6  | 5     |
| 78     | Rich Clark      | Hountain View High School | 4:16.9      | 6        |           | 79    | Scott Savage  | Foothill Kigh School                              | 4:17.98 | 6     |
| 81     | Robert Williams | Pittsburg High School     | 4:19.48     | 7        |           | 85    | Danny Valdez  | Herced High School                                | 4:19.18 | 7     |
| 89     | Jimmy Chin      | Lowell High School        | 4:40.3      | 8        |           | 88    | Noah Hinkston | Oakland Tech H. S.                                | 4:32.5  | 8     |

### #30 ---- GIRLS 1600m RELAY

2

/320,259,448,449 Skyline High School 4:08.0 1 Nicole Ray - Erin Simes - Angela Coasten - Charlsetta Briscoe

392 /441,442,443,444 Mitty, Archbishop H. S. 4:02.55 Gina Kaire - Kitty O'Doherty - Tori Weisberg - Kim Kistler

394

- 377 /374,375,376,37 Grace Davis High School 3:58.5 3 Tina Cirallo - Shauna Hargrave - Karen Ransome - Alix Tubman
- 388 /353,33,204,136 Berkeley High School 3:54.03 4 Yolanda James - Doniece Johnson - Dion Andrews - Jackie Baker
- 380 /378,379,339,8 Luther Burbank H. S. 3:57.66 5 Shiloh Reese - Ronda Green - Trina Broadway - Tina Broadway
- 389 /41,438,185,439 Santa Teresa High School 4:01.35 6 Kristen Dowell - Gina Penaflori - Karen Dowell - Monique Stevens
- 399 /433,434,435,436 Richmond High School 4:03.35 7 Sabrina Terrell - Diana Warrick - Yonetta Olden - Pam Terrell
- 393 /474,247,475,315 Pleasant Valley H.S. 4:14.3 8 Jennifer Fullmer - Kari Christensen - Becky Sheperd - Wendy Gage

Records - NATIONAL : 3:37.71 STATE : 3:37.71

1 Granada Hills, Kennedy, CA

- : 3:37.71 Kennedy, CA
- 396 /469,470,471,472 Valley High School 4:03.5 1 Tonya Day - Laurie Smith - Deangela Smith - Alycia Joe
- 398
   /465,466,467,3
   Sir Francis Drake H.S.
   4:01.71
   2

   Gina Connell Christina Teply Angela Driller Karen Brown
- 400 /134,461,462,463 El Cerrito High School 3:57.63 3 Denise Ervin - Richelle Fortier - Pam Mason - Tania Wood
- 391 /142,290,291,244 St. Francis High School 3:55.10 4 Karen Lawson - Niamh O'Flaherty - Joetta Davis - Beth Vidakovits
- 390 /45,455,66,456 Los Gatos High School 3:56.82 5 Laura Henry - R. Sherwood - Stacy Kuehnis - L. Jensen
- 386 /381,71,382,383 Bella Vista High School 4:01.63 6 Cris Nicholas - Nichelle Wootton - Michelle Pullig - Tracy Banuelos
- 397
   /452,453,302,46
   Enterprise High School
   4:02.9
   7

   Kim Ball
   - Camie Ake
   - Stacy Brauning
   - Donna Martin
- 395 /48,75,450,451 Lowell High School 4:09.9 8 Trish Brown - Tudi Allen - Yvette McDonnell - Irene Krishpinovich

#### #31 ---- BOYS 1600m RELAY

- 402 /576,577,578,579 Skyline High School 3:24.8 1 Demetrius Middleton - Leon Patterson - Darryl West - Ronnie Cooper
- 409 /488,172,489,102 Independence High School 3:21.96 2 Steve Kemp - Andre Riley - Lonnie Jackson - Cary Nobles
- 414 /120,595,596,210 Pittsburg High School 3:20.23 3 Tammy Jordan - Artist Anderson - Robert Bennett - Shawn Beals
- 416 /493,192,151,150 Berkeley High School 3:17.85 4 Tony Usher - Reed Smoller - Andre Hunter - Ken Henderson
- 406 /495,496,213,193 Vanden High School 3:19.74 5 Broyce Batchan - Brian Batchan - Alvin Baldwin - Roque Kinnison
- 403 /588,589,590,591 Davis High School 3:21.5 6 Kevin Salquist - Doug Appert - Kris Kraft - Randy Halinger
- 408 /583,584,585,586 San Mateo High School 3:23.24 7 Fernando Lavanchy - William Colter - Bob Bonilla - John Garratt
- 411 /582,477,478,176 Chico High School 3:31.7 Pat Coyums - David Yoskowitz - Rick Mannerino - Tom Jones

# NorCal boys ...

#### From page 8

The Mastalir brothers of Sacramento aren't anywhere near finishing. They've only just begun.

"They've been swimmers for years," says Lange of the Mastalir twins, "and this is their first track season. They ran cross country as freshmen, and did quite well. Of course, the cardiovascular conditioning they got in the pool helped, and so did the discipline swimming taugnt them."

Eric Mastalir likes the longer distances better than his brother, but both dabble in the 1600, where Eric has run 4:14.5 and Mark 4:12.2. In the 3200, Eric has a 9:27.1 best in his first season of competitive track. Lange feels he is ready to threaten the 9-minute barrier any day now.

Guisto made it clear last weekend, that he plans to win everything he enters the rest of this season, taking the mile run in 4:16.4 and the two-mile in 9:07, just a few seconds shy of the national mark of 9:00.4 set by Castro Valley's Calvin Gaziano some months ago.

In the sprints, the Sac-Joaquin Section's Steve Jones will be back to reclaim the NorCal 100 and 200 meter dash titles he swept last year at this time. But he'll have plenty of competition from Berkeley's Ken Henderson.

Henderson blazed to victories in those two events at the NCS Meet of Champions last Saturday. He's got a best of 21.1 in the 200, and is flirting with clockings in the low 10's for the 100.

8

"Last time Jones and I met, he nipped me at the tape," Henderson recalled.

Since then, Henderson's times have ballooned into the 11's and 23's. His confidence fell as a result, but White stepped in just in the nick of time.

"Sometimes when you peak early," said White, "you lose something. We just talked with Kenny about relaxing, about taking some time off and resting. We knew he'd come around if he just laid off for awhile."

That's exactly what's happened. "I'm feeling it again," said Henderson. "My times are dropping every week, and I'm healthy. I've had some troubles relaxing, and with my confidence, but I'm getting better every day."

Henderson placed third in the 200 at last year's State Meet in 21.8. No doubt he's aiming for the whole pot of gold this time around.

And speaking of gold, Soquel's Johnny Cleveland may have his eyes on a lot more than just the CIF long jump title. Like maybe the Olympic Trials next month in Eugene, Oregon.

Cleveland bounded an amazing 25-feet at the Central Coast Section Meet last Saturday for the long jump crown. He may not have Carl Lewis looking over his shoulder yet, but he's certainly established himself as a national-class talent.

407 /570,571,572,573 Hillsdale High School 3:23.30 1 Roger Grimes - Brad Berelund - Joe Funk - Mike Harper

- 415 /569,536,113,537 Kennedy H.S.-Richmond 3:22.07 2 Antonio Daniel - Patrick Egu - Michael Profit - Donnie Haley
- 405 /563,564,565,567 Grant High School 3:20.4 3 Anthony James - Charles Johnson - James Vinson - Trevis Washington
- 413 /559,112,560,110 St. Mary's College H. S. 3:18.48 4 Paul Washington - Robert Reading - Willie Williams - Dwayne Morgan
- 410 /554,555,556,197 St. Francis High School 3:19.45 5 Alex Cabello - Joe Awender - Rosevelt Noble - Michael Davidson
- 404 /525,526,553,195 Vallejo High School 3:20.9 6 Keith Jackson - Phillip Goins - Anthony Cooper - Kevin Tolliver
- 401 /520,523,215,162 McClymonds High School 3:22.4 7 Lionel Dozier - Mark Henry - Norma Robinson - Damon Island
- 412 /547,548,202,549 Enterprise High School 3:29.9 B David Gage - Frank Augusta - Don Coon - Brian Salado

### NorCal Girls . . .

#### From page 9

"Wendy's attitude has improved a lot over the last year," said Luttrell. "Four victories at State is very possible, really, if everything is right. She's gained maturity through her experiences of the past three years."

Maxie may be the brightest star when she, Brown and Bates line up to race for the two respective hurdling titles at Nor-Cal Saturday afternoon. Her times surely make her the odds-on favorite.

The last time these three prep superstars tangled at the Bruce Jenner Invitational several weeks back, Bates and Maxie beat Brown to the tape. Brown got revenge in the jumping competitions, of course.

Luttrell expects Brown to go "over 21" sometime soon in the long jump, and better than 43 in the triple.

White sees Bates clearing 20 in the long and challenging Brown for the triple jump crown this weekend. No one's betting against a 1-2 finish in both events-...Brown and Bates, or Bates and Brown.

As for the hurdles, only an upset will prevent Maxie from doubling both this weekend and next, when the State Meet kicks off on the same track slated to be used for the 1984 Summer Olympics.

But no matter what happens, all three are expected to qualify for and stand out in the State Meet next weekend.

They've dominated NorCal and State competition for several years, and should put on quite a show in their last high school appearance together here.

# TAYLOR MADE OFFICE SYSTEMS INC

The Bay Area copier company that really cares about your business. OFFICE SYSTEMS.

 Full selection of office copier models and brands.
 CANON • MINOLTA • XEROX
 Guaranteed Performance programs for your business

COPIERS · WORD PROCESSORS FACSIMILE · COMPUTERS

Offices throughout The Bay Area

Call our Corporate Office for the Taylor Made Branch nearest you.

(415) 676-1642